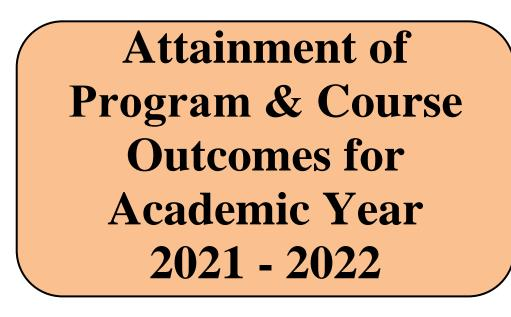


2.6.1	The institution has stated learning outcomes (programme and course
QLM	outcome)/graduate attributes which are integrated into the assessment process and
	widely publicized through the website and other documents and the attainment of the
	same are evaluated by the institution





Department of BBA

Under Graduate Program : BBA

Attainment of Course Outcomes (Direct Attainment) for Academic Year 2021 - 2022

Sem	Course Code	Course Title	Total No.of Students	% of Students above 60 % in ESE	Level of Attainment ESE	60 % Attainment Level in endīterm exam (I)	% of Students above 60 % in CIA	Level of Attain ment CIA	40 % Attainment Level in CIA exam (II)	Attain ment of Course (I+II)
V	BBA3501	SUPPLY CHAIN LOGISTIC MANAGEMENT	69	100	3	1.8	97.1	3	1.2	3
	BBA3502	ENTREPRENEURSHIP DEVELOPMENT	69	84.06	3	1.8	14.49	1	0.4	2.2
	BBA3503	BUSINESS LAW	69	95.65	3	1.8	100	3	1.2	3
	BBA3504	RESEARCH METHODOLOGY	69	100	3	1.8	100	3	1.2	3
	BBA3505(B)	FINANCIAL MANAGEMENT-I	42	100	3	1.8	100	3	1.2	3
	BBA3505(C)	MARKETING MANAGEMENT-I	4	100	3	1.8	100	3	1.2	3
	BBA3506(B)	FINANCIAL MANAGEMENT-II	42	28.57	1	0.6	23.81	1	0.4	1
	BBA3506(C)	MARKETING MANAGEMENT-II	4	75	3	1.8	75	3	1.2	3
	BBA3507(B)	FINANCE PROJECT	45	100	3	1.8	NA	NA	NA	1.8
	BBA3507(C)	MARKETING PROJECT	30	100	3	1.8	NA	NA	NA	1.8
VI	BBA3601	BUSINESS PLANNING AND PROJECT MANAGEMENT	76	67.11	3	1.8	100	3	1.2	3
	BBA3602	MANAGEMENT CONTROL SYSTEM	76	64.47	3	1.8	100	3	1.2	3
	BBA3603	E- BUSINESS	76	55.26	2	1.2	100	3	1.2	2.4
	BBA3604	BUSINESS ANALYTICS	76	51.32	2	1.2	100	3	1.2	2.4
	BBA3605(B)	FINANCIAL MANAGEMENT-I	45	75.56	3	1.8	100	3	1.2	3
	BBA3605(C)	MARKETING MANAGEMENT-I	31	64.52	3	1.8	100	3	1.2	3
	BBA3606(B)	FINANCIAL MANAGEMENT-II	45	55.56	2	1.2	100	3	1.2	2.4
	BBA3606(C)	MARKETING MANAGEMENT-II	31	61.29	3	1.8	100	3	1.2	3
	BBA3607(B)	FINANCIAL PROJECT	45	82.22	3	1.8	NA	NA	NA	1.8

VI	BBA3607(C)	MARKETING PROJECT	31	80.65	3	1.8	NA	NA	NA	1.8
		Total	975	1541.24	55	33	1410.4	44	17.6	50.6
		Average	48.75	77.06	2.75	1.65	70.52	2.2	0.88	2.53



Where: ESE: End Semester Examination; CIA: Continuous Internal Assessment,

	Levels of End Semester Examination						
Level 1	Level 1 Below 40 % of students scoring more than average marks						
Level 2	Level 2 40-59.99 % of students scored more than average marks						
Level 3	Level 3 60 % and above students scoring more than average marks						
	Levels of Continuous Internal Assessment						
Level 1	Below 40 % of students scoring more than average marks						
Level 2	Level 2 40-59.99 % of students scoring more than average marks						
Level 3	Level 3 60 % and above students scoring more than average marks						

Average Attainment by Direct Method	Average Attainment by Indirect Method	70% of Average Attainment by direct method	30 % of Average Attainment by indirect method	Average	Attainment Level
2.53	3	1.77	0.9	2.67	5

Program Outcome Level	Target Attainment	
Level 1	0.5 - 1.0	
Level 2	1.0 - 1.5	HA
Level 3	1.5 - 2.0	NV B
Level 4	2.0 - 2.5	B
Level 5	2.5 - 3.0	



Department of BCA

Under Graduate Program : BCA

Attainment of Course Outcomes (Direct Attainment) for Academic Year 2021 - 2022

Sem	Course Code	Course Title	Total No.of Students	% of Students above 60	Level of Attainment ESE	60 % Attainment Level in	% of Students above 60	Level of Attain ment	40 % Attainment Level in	Attain ment of Course
				% in ESE		end⊡term exam (I)	% in CIA	CIA	CIA exam (II)	(I+II)
V	BCA3501	ANDROID APPLICATION PROGRAMMING	72	98.61	3	1.8	98.61	3	1.2	3
	BCA3502	.NET PROGRAMMING	72	98.61	3	1.8	97.22	3	1.2	3
	BCA3503(A)	CLOUD COMPUTING	72	98.61	3	1.8	95.83	3	1.2	3
	BCA3504(B)	MACHINE LEARNING	72	90.28	3	1.8	98.61	3	1.2	3
	BCA3505	PROJECT	72	95.83	3	1.8	NA	NA	NA	1.8
	BCA3506	PRACTICAL - I	72	98.61	3	1.8	98.61	3	1.2	3
	BCA3507	PRACTICAL – II	72	98.61	3	1.8	97.22	3	1.2	3
	BCA3508	PRACTICAL - III	72	98.61	3	1.8	95.83	3	1.2	3
VI	BCA3601	DATA ANALYTICS USING PYTHON	74	36.49	1	0.6	95.95	3	1.2	1.8
	BCA3602	NOSQL DATABASES	74	41.89	2	1.2	90.54	3	1.2	2.4
	BCA3603(A)	BIG DATA	74	59.46	2	1.2	93.24	3	1.2	2.4
	BCA3604(A)	DATA MINING	74	24.32	1	0.6	75.68	3	1.2	1.8
	BCA3605	PROJECT	74	97.3	3	1.8	NA	NA	NA	1.8
	BCA3606	PRACTICAL - I	74	95.95	3	1.8	93.24	3	1.2	3
	BCA3607	PRACTICAL – II	74	90.54	3	1.8	95.95	3	1.2	3
		Total	1094	1223.72	39	23.4	226.53	39	15.6	39
		Average	72.93	81.58	2.6	1.56	81.77	2.6	1.04	2.6

Where: ESE: End Semester Examination; CIA: Continuous Internal Assessment

	Levels of End Semester Examination						
Level 1	Level 1 Below 40 % of students scoring more than average marks						
Level 2	Level 2 40-59.99 % of students scored more than average marks						
Level 3	Level 3 60 % and above students scoring more than average marks						
	Levels of Continuous Internal Assessment						
Level 1	Below 40 % of students scoring more than average marks						
Level 2	Level 2 40-59.99 % of students scoring more than average marks						
Level 3	Level 3 60 % and above students scoring more than average marks						

Average Attainment by Direct Method	Average Attainment by Indirect Method	70% of Average Attainment by direct method	30 % of Average Attainment by indirect method	Average	Attainment Level
2.6	3	1.82	0.9	2.72	5

Program Outcome Level	Target Attainment	
Level 1	0.5 - 1.0	
Level 2	1.0 - 1.5	CHATURCA
Level 3	1.5 - 2.0	BARAMA
Level 4	2.0 - 2.5	413 10
Level 5	2.5 - 3.0	2 * PUN

Department of Dairy Technology

Under Graduate Program : B.Voc. (Dairy Technology)

Attainment of Course Outcomes (Direct Attainment) for Academic Year 2021 - 2022

Sem	Course Code	Course Title		% of Students above 60 % in ESE	Level of Attainment ESE	60 % Attainment Level in endīterm exam (I)	% of Students above 60 % in CIA	Level of Attain ment CIA	40 % Attainment Level in CIA exam (II)	Attain ment of Course (I+II)
V	DT-501 T	QUALITY ASSURANCE AND WASTE MANAGEMENT	36	100	3	1.8	83.33	3	1.2	3
	DT-502 T	FAT RICH MILK PRODUCTS	12	100	3	1.8	100	3	1.2	3
	DT-503 T	DAIRY PLANT MANAGEMENT	35	91.43	3	1.8	88.57	3	1.2	3
	DT-5.1 P	QUALITY ASSURANCE AND WASTE MANAGEMENT-I	12	91.67	3	1.8	87.53	3	1.2	3
	DT-5.2 P	FAT RICH MILK PRODUCTS-I	35	40	2	1.2	51.43	2	0.8	2
	DT-5.3 P	PROJECT	12	75	3	1.8	50	2	0.8	2.6
VI	DT-601 T	DAIRY PRODUCT DEVELOPMENT	47	63.83	3	1.8	61.7	3	1.2	3
	DT-602 T	PACKAGING TECHNOLOGY	47	34.04	1	0.6	46.81	2	0.8	1.4
	DT-603 T	ENTREPRENEURSHIP DEVELOPMENT	47	72.34	3	1.8	44.68	2	0.8	2.6
	DT-6.1 P	DAIRY PRODUCT DEVELOPMENT-I	47	68.09	3	1.8	38.3	1	0.4	2.2
	DT-6.2 P	PACKAGING TECHNOLOGY-I	47	65.96	3	1.8	53.19	2	0.8	2.6
	DT-6.3 P	IN-PLANT TRAINING	47	46.81	2	1.2	61.7	3	1.2	2.4
		Total	424	849.17	32	19.2	679.71	26	10.4	29.6
		Average	35.33	70.76	2.67	1.6	56.64	2.17	0.87	2.47



Where: ESE: End Semester Examination; CIA: Continuous Internal Assessment,

	Levels of End Semester Examination						
Level 1	Level 1 Below 40 % of students scoring more than average marks						
Level 2	Level 2 40-59.99 % of students scored more than average marks						
Level 3	Level 3 60 % and above students scoring more than average marks						
	Levels of Continuous Internal Assessment						
Level 1	Below 40 % of students scoring more than average marks						
Level 2	Level 2 40-59.99 % of students scoring more than average marks						
Level 3	Level 3 60 % and above students scoring more than average marks						

Average Attainment by Direct Method	Average Attainment by Indirect Method	70% of Average Attainment by direct method	30 % of Average Attainment by indirect method	Average	Attainment Level
2.47	3	1.73	0.9	2.63	5

Program Outcome Level	Target Attainment
Level 1	0.5 - 1.0
Level 2	1.0 - 1.5
Level 3	1.5 - 2.0
Level 4	2.0 - 2.5
Level 5	2.5 - 3.0



Anekant Education Society's

Tuljaram Chaturchand College of Arts, Science & Commerce, Baramati (Autonomous)

Course and Program Outcome Attainment

Department of Electronics

Under Graduate Program : B.Sc.Electronics

Attainment of Course Outcomes (Direct Attainment) for Academic Year 2021 - 2022

Sem	Course Code	Course Title	Total No.of Students	% of Students above 60 % in ESE	Level of Attainment ESE	60 % Attainment Level in endïterm exam (I)	% of Students above 60 % in CIA	Level of Attain ment CIA	40 % Attainment Level in CIA exam (II)	Attain ment of Course (I+II)
v	ELE3501	ADVANCED DIGITAL SYSTEM DESIGN USING VERILOG	13	92.31	3	1.8	100	3	1.2	3
	ELE3502	8051 MICROCONTROLLER	13	92.31	3	1.8	100	3	1.2	3
	ELE3503	ANALOG CIRCUIT DESIGN AND APPLICATIONS OF LINEAR ICS	13	100	3	1.8	92.31	3	1.2	3
	ELE3504	PRINCIPLES OF SEMICONDUCTOR DEVICES	13	100	3	1.8	100	3	1.2	3
	ELE3505	FUNDAMENTALS OF 'C' PROGRAMMING	13	100	3	1.8	100	3	1.2	3
	ELE3506	OPTICAL FIBER COMMUNICATION	13	100	3	1.8	100	3	1.2	3
	ELE3507	ELECTRONICS PRACTICAL - I	13	100	3	1.8	92.31	3	1.2	3
	ELE3508	ELECTRONICS PRACTICAL – II	13	100	3	1.8	100	3	1.2	3
	ELE3509	ELECTRONICS PRACTICAL – III (PROJECT)	13	100	3	1.8	100	3	1.2	3
VI	ELE3601	ADVANCED COMMUNICATION SYSTEMS	13	7.69	1	0.6	100	3	1.2	1.8
	ELE3602	8051 'C' PROGRAMMING AND EMBEDDED SYSTEMS	13	7.69	1	0.6	100	3	1.2	1.8
	ELE3603	POWER DEVICES AND CIRCUITS	13	7.69	1	0.6	100	3	1.2	1.8
	ELE3604	FOUNDATION OF NANO ELECTRONICS	13	23.08	1	0.6	100	3	1.2	1.8
	ELE3605	MATHEMATICAL METHODS AND CIRCUIT SIMULATION USING MATLAB	13	7.69	1	0.6	100	3	1.2	1.8
	ELE3606	INDUSTRIAL AUTOMATION	13	7.69	1	0.6	100	3	1.2	1.8
	ELE3607	ELECTRONICS PRACTICAL - I	13	92.31	3	1.8	100	3	1.2	3
	ELE3608	ELECTRONICS PRACTICAL – II	13	92.31	3	1.8	100	3	1.2	3
	ELE3609	ELECTRONICS PRACTICAL – III (PROJECT)	13	92.31	3	1.8	100	3	1.2	3



Contact - 02112-222405 / 223635

Total	234	1223.08	42	25.2	1784.62	54	21.6	46.8
Average	13	67.95	2.33	1.4	99.15	3	1.2	2.6



Where: ESE: End Semester Examination; CIA: Continuous Internal Assessment,

	Levels of End Semester Examination
Level 1	Below 40 % of students scoring more than average marks
Level 2	40-59.99 % of students scored more than average marks
Level 3	60 % and above students scoring more than average marks
	Levels of Continuous Internal Assessment
Level 1	Below 40 % of students scoring more than average marks
Level 2	40-59.99 % of students scoring more than average marks
Level 3	60 % and above students scoring more than average marks

Average Attainment by Direct Method	Average Attainment by Indirect Method	70% of Average Attainment by direct method	30 % of Average Attainment by indirect method	Average	Attainment Level
2.6	3	1.82	0.9	2.72	5

Program Outcome Level	Target Attainment	
Level 1	0.5 - 1.0	
Level 2	1.0 - 1.5	CHATURCA
Level 3	1.5 - 2.0	BARAMA
Level 4	2.0 - 2.5	413 10
Level 5	2.5 - 3.0	2 * PUN

Department of Environment

Under Graduate Program : B.Sc. (Environment Science)

Attainment of Course Outcomes (Direct Attainment) for Academic Year 2021 - 2022

Sem	Course Code	Course Title	Total No.of Students	% of Students above 60 % in ESE	Level of Attainment ESE		% of Students above 60 % in CIA	Level of Attain ment CIA	40 % Attainment Level in CIA exam (II)	Attain ment of Course (I+II)
V	EVS3501	ECOSYSTEM MANAGEMENT	13	100	3	1.8	100	3	1.2	3
	EVS3502	WILDLIFE BIOLOGY	13	100	3	1.8	100	3	1.2	3
	EVS3503	GEOSCIENCE	13	100	3	1.8	84.62	3	1.2	3
	EVS3504	NATURE CONSERVATION	13	100	3	1.8	100	3	1.2	3
	EVS3505	ENVIRONMENTAL GOVERNANCE, LAWS AND ETHICS	13	100	3	1.8	100	3	1.2	3
	EVS3506	ENVIRONMENTAL BIOTECHNOLOGY	13	100	3	1.8	100	3	1.2	3
	EV\$3507	ENVIRONMENTAL SCIENCE PRACTICAL - I	13	92.31	3	1.8	100	3	1.2	3
	EV\$3508	ENVIRONMENTAL SCIENCE PRACTICAL – II	13	92.31	3	1.8	84.62	3	1.2	3
	EVS3509	ENVIRONMENTAL SCIENCE PRACTICAL – III	13	100	3	1.8	100	3	1.2	3
VI	EVS3601	CLIMATE CHANGE	13	61.54	3	1.8	61.54	3	1.2	3
	EVS3602	ANALYTICAL METHODS	13	46.15	2	1.2	100	3	1.2	2.4
	EVS3603	SUSTAINABLE DEVELOPMENT	13	53.85	2	1.2	92.31	3	1.2	2.4
	EVS3604	ENVIRONMENTAL STATISTICS	13	61.54	3	1.8	92.31	3	1.2	3
	EVS3605	ENVIRONMENTAL RISK AND ASSESSMENT MANAGEMENT	13	69.23	3	1.8	92.31	3	1.2	3
	EVS3606	ENVIRONMENTAL ECONOMICS AND AUDIT	13	69.23	3	1.8	100	3	1.2	3
	EVS3607	ENVIRONMENTAL SCIENCE PRACTICAL - I	13	92.31	3	1.8	61.54	3	1.2	3
	EVS3608	ENVIRONMENTAL SCIENCE PRACTICAL – II	13	92.31	3	1.8	76.92	3	1.2	3
	EVS3609	PROJECT	13	92.31	3	1.8	76.92	3	1.2	3

ſ	Total	234	1523.09	52	31.2	623.09	54	21.6	52.8
	Average	13	84.62	2.89	1.73	90.17	3	1.2	2.93



Where: ESE: End Semester Examination; CIA: Continuous Internal Assessment,

 Website - <u>www.tccollege.org</u>
 Contact - 02112-222405 / 223635

	Levels of End Semester Examination
Level 1	Below 40 % of students scoring more than average marks
Level 2	40-59.99 % of students scored more than average marks
Level 3	60 % and above students scoring more than average marks
	Levels of Continuous Internal Assessment
Level 1	Below 40 % of students scoring more than average marks
Level 2	40-59.99 % of students scoring more than average marks
Level 3	60 % and above students scoring more than average marks

Average Attainment by Direct Method	Average Attainment by Indirect Method	70% of Average Attainment by direct method	30 % of Average Attainment by indirect method	Average	Attainment Level
2.93	3	2.05	0.9	2.95	5

Program Outcome Level	Target Attainment	
Level 1	0.5 - 1.0	
Level 2	1.0 - 1.5	CHATURC
Level 3	1.5 - 2.0	BARAM
Level 4	2.0 - 2.5	413 10
Level 5	2.5 - 3.0	3 * PUN

0

Department of Defence Studies

Under Graduate Program : B.A. (Defence Studies)

Attainment of Course Outcomes (Direct Attainment) for Academic Year 2021 - 2022

Sem	Course Code	Course Title	Total No.of Students	% of Students above 60 % in ESE	Level of Attainment ESE	60 % Attainment Level in end⊪term exam (I)	% of Students above 60 % in CIA	Level of Attain ment CIA	40 % Attainment Level in CIA exam (II)	Attain ment of Course (I+II)
V	DEFGEN3501	INDIAS NATIONAL SECURITY IN 21ST CENTURY OR WAR AND CONTEMPORY WARFARE	41	92.68	3	1.8	75.61	3	1.2	3
	DEFSPL3502	INTERNATIONAL AND REGIONAL ORGANIZATIONS	21	61.9	3	1.8	42.86	2	0.8	2.6
	DEFSPL3503	DEFENCE ECONOMICS	21	47.62	2	1.2	80.95	3	1.2	2.4
VI	DEFGEN3601	INDIAS NATIONAL SECURITY IN 21ST CENTURY OR WAR AND CONTEMPORY WARFARE	42	40.48	2	1.2	92.86	3	1.2	2.4
	DEFSPL3602	INTERNATIONAL AND REGIONAL ORGANIZATIONS	21	4.76	1	0.6	76.19	3	1.2	1.8
	DEFSPL3603	DEFENCE ECONOMICS	21	19.05	1	0.6	66.67	3	1.2	1.8
		Total	167	266.49	12	7.2	435.14	17	6.8	14
		Average	27.83	44.42	2	1.2	72.52	2.83	1.13	2.33



Where: ESE: End Semester Examination; CIA: Continuous Internal Assessment,

	Levels of End Semester Examination							
Level 1	Below 40 % of students scoring more than average marks							
Level 2	Level 2 40-59.99 % of students scored more than average marks							
Level 3	Level 3 60 % and above students scoring more than average marks							
	Levels of Continuous Internal Assessment							
Level 1	Below 40 % of students scoring more than average marks							
Level 2	40-59.99 % of students scoring more than average marks							
Level 3	60 % and above students scoring more than average marks							

Average Attainment by Direct Method	Average Attainment by Indirect Method	70% of Average Attainment by direct method	30 % of Average Attainment by indirect method	Average	Attainment Level
2.33	3	1.63	0.9	2.53	5

Program Outcome Level	Target Attainment	
Level 1	0.5 - 1.0	
Level 2	1.0 - 1.5	
Level 3	1.5 - 2.0	
Level 4	2.0 - 2.5	
Level 5	2.5 - 3.0	

Department of E-Commerce

Under Graduate Program : B.Voc.(E-Commerce)

Attainment of Course Outcomes (Direct Attainment) for Academic Year 2021 - 2022

Sem	Course Code	Course Title	Total No.of Students	% of Students above 60 % in ESE	Level of Attainment ESE	60 % Attainment Level in endīterm exam (I)	% of Students above 60 % in CIA	Level of Attain ment CIA	40 % Attainment Level in CIA exam (II)	Attain ment of Course (I+II)
V	ECDM-501T	ENTREPRENEURSHIP DEVELOPMENT & PROJECT MANAGEMENT	24	91.67	3	1.8	58.33	2	0.8	2.6
	ECDM-502T	MARKETING RESEARCH	24	83.33	3	1.8	66.67	3	1.2	3
	ECDM-503T	HUMAN RESOURCES MANAGEMENT	24	87.5	3	1.8	75	3	1.2	3
	ECDM-504P	SOCIAL MEDIA MARKETING - II	24	62.5	3	1.8	66.67	3	1.2	3
	ECDM-505P	GRAPHICS DESIGNS FOR DIGITAL MARKETING	24	54.17	2	1.2	58.33	2	0.8	2
	ECDM-506P	PROJECT - I PROJECT REPORT ON SOCIAL MEDIA MARKETING	24	58.33	2	1.2	54.17	2	0.8	2
VI	ECDM-601T	DIGITAL MEDIA AND THE LAW	24	41.67	2	1.2	100	3	1.2	2.4
	ECDM-602T	INTEGRATED MARKETING COMMUNICATION	24	70.83	3	1.8	100	3	1.2	3
	ECDM-603T	ADVANCE DIGITAL MARKETING - I	24	66.67	3	1.8	87.5	3	1.2	3
	ECDM-604P	ADVANCE DIGITAL MARKETING - II	24	83.33	3	1.8	58.33	2	0.8	2.6
	ECDM-605P	PROJECT - II PROJECT REPORT ON WEB DEVELOPMENT	24	79.17	3	1.8	87.5	3	1.2	3
	ECDM-606P	PROJECT - III PROJECT REPORT ON ADVANCE DIGITAL MARKETING	24	95.83	3	1.8	58.33	2	0.8	2.6
		Total	288	875	33	19.8	870.83	31	12.4	32.2
		Average	24	72.92	2.75	1.65	72.57	2.58	1.03	2.68



Where: ESE: End Semester Examination; CIA: Continuous Internal Assessment,

Website - www.tccollege.org

	Levels of End Semester Examination							
Level 1	Below 40 % of students scoring more than average marks							
Level 2	Level 2 40-59.99 % of students scored more than average marks							
Level 3	Level 3 60 % and above students scoring more than average marks							
	Levels of Continuous Internal Assessment							
Level 1	Below 40 % of students scoring more than average marks							
Level 2	40-59.99 % of students scoring more than average marks							
Level 3	60 % and above students scoring more than average marks							

Average Attainment by Direct Method	Average Attainment by Indirect Method	70% of Average Attainment by direct method	30 % of Average Attainment by indirect method	Average	Attainment Level
2.68	3	1.88	0.9	2.78	5

Program Outcome Level	Target Attainment	
Level 1	0.5 - 1.0	
Level 2	1.0 - 1.5	CHATURC
Level 3	1.5 - 2.0	BARAM
Level 4	2.0 - 2.5	413 10
Level 5	2.5 - 3.0	3 * PUN

Tulj

Anekant Education Society's Tuljaram Chaturchand College of Arts, Science & Commerce, Baramati (Autonomous)

Course and Program Outcome Attainment

Department of Environment

Under Graduate Program : B.Sc.(Environment Science)

Attainment of Course Outcomes (Direct Attainment) for Academic Year 2021 - 2022

Sem	Course Code	Course Title	Total No.of Students	% of Students above 60 % in ESE	Level of Attainment ESE	60 % Attainment Level in end⊪term exam (I)	% of Students above 60 % in CIA	Level of Attain ment CIA	40 % Attainment Level in CIA exam (II)	Attain ment of Course (I+II)
V	EVS3501	ECOSYSTEM MANAGEMENT	13	100	3	1.8	100	3	1.2	3
	EVS3502	WILDLIFE BIOLOGY	13	100	3	1.8	100	3	1.2	3
	EVS3503	GEOSCIENCE	13	100	3	1.8	84.62	3	1.2	3
	EVS3504	NATURE CONSERVATION	13	100	3	1.8	100	3	1.2	3
	EVS3505	ENVIRONMENTAL GOVERNANCE, LAWS AND ETHICS	13	100	3	1.8	100	3	1.2	3
	EVS3506	ENVIRONMENTAL BIOTECHNOLOGY	13	100	3	1.8	100	3	1.2	3
	EVS3507	ENVIRONMENTAL SCIENCE PRACTICAL - I	13	92.31	3	1.8	100	3	1.2	3
	EVS3508	ENVIRONMENTAL SCIENCE PRACTICAL – II	13	92.31	3	1.8	84.62	3	1.2	3
	EVS3509	ENVIRONMENTAL SCIENCE PRACTICAL – III	13	100	3	1.8	100	3	1.2	3
VI	EVS3601	CLIMATE CHANGE	13	61.54	3	1.8	61.54	3	1.2	3
	EVS3602	ANALYTICAL METHODS	13	46.15	2	1.2	100	3	1.2	2.4
	EVS3603	SUSTAINABLE DEVELOPMENT	13	53.85	2	1.2	92.31	3	1.2	2.4
	EVS3604	ENVIRONMENTAL STATISTICS	13	61.54	3	1.8	92.31	3	1.2	3
	EVS3605	ENVIRONMENTAL RISK AND ASSESSMENT MANAGEMENT	13	69.23	3	1.8	92.31	3	1.2	3
	EVS3606	ENVIRONMENTAL ECONOMICS AND AUDIT	13	69.23	3	1.8	100	3	1.2	3
	EVS3607	ENVIRONMENTAL SCIENCE PRACTICAL - I	13	92.31	3	1.8	61.54	3	1.2	3
	EVS3608	ENVIRONMENTAL SCIENCE PRACTICAL – II	13	92.31	3	1.8	76.92	3	1.2	3
	EVS3609	PROJECT	13	92.31	3	1.8	76.92	3	1.2	3

Total	234	1523.09	52	31.2	623.09	54	21.6	52.8
Average	13	84.62	2.89	1.73	90.17	3	1.2	2.93



Where: ESE: End Semester Examination; CIA: Continuous Internal Assessment,

Website - <u>www.tccollege.org</u> Co

	Levels of End Semester Examination							
Level 1	Below 40 % of students scoring more than average marks							
Level 2	Level 2 40-59.99 % of students scored more than average marks							
Level 3	Level 3 60 % and above students scoring more than average marks							
	Levels of Continuous Internal Assessment							
Level 1	Below 40 % of students scoring more than average marks							
Level 2	40-59.99 % of students scoring more than average marks							
Level 3	60 % and above students scoring more than average marks							

Average Attainment by Direct Method	Average Attainment by Indirect Method	70% of Average Attainment by direct method	30 % of Average Attainment by indirect method	Average	Attainment Level
2.93	3	2.05	0.9	2.95	5

Program Outcome Level	Target Attainment	
Level 1	0.5 - 1.0	
Level 2	1.0 - 1.5	CHATURC
Level 3	1.5 - 2.0	BARAM
Level 4	2.0 - 2.5	413 10
Level 5	2.5 - 3.0	3 * PUN

0

Under Graduate Program : B.A.Yoga

Attainment of Course Outcomes (Direct Attainment) for Academic Year 2021 - 2022

Sem	Course Code	Course Title		% of Students above 60 % in ESE	Level of Attainment ESE	Level in	% of Students above 60 % in CIA	ment	40 % Attainment Level in CIA exam (II)	Attain ment of Course (I+II)
V	YOGGEN3501	YOGA VIDYA - I	38	94.74	3	1.8	97.37	3	1.2	3
VI	YOGGEN3601	YOGA VIDYA - I	37	83.78	3	1.8	100	3	1.2	3
		Total	75	178.52	6	3.6	197.37	6	2.4	6
		Average	37.5	89.26	3	1.8	98.68	3	1.2	3



Where: ESE: End Semester Examination; CIA: Continuous Internal Assessment,

	Levels of End Semester Examination					
Level 1	1 Below 40 % of students scoring more than average marks					
Level 2	Level 2 40-59.99 % of students scored more than average marks					
Level 3	Level 3 60 % and above students scoring more than average marks					
	Levels of Continuous Internal Assessment					
Level 1	Below 40 % of students scoring more than average marks					
Level 2	40-59.99 % of students scoring more than average marks					
Level 3	60 % and above students scoring more than average marks					

Average Attainment by Direct Method	Average Attainment by Indirect Method	70% of Average Attainment by direct method	30 % of Average Attainment by indirect method	Average	Attainment Level
3	3	2.1	0.9	3	5

Program Outcome Level	Target Attainment	
Level 1	0.5 - 1.0	
Level 2	1.0 - 1.5	
Level 3	1.5 - 2.0	
Level 4	2.0 - 2.5	
Level 5	2.5 - 3.0	



Department of Philosophy

Under Graduate Program : B.A.Philosophy

Attainment of Course Outcomes (Direct Attainment) for Academic Year 2021 - 2022

Sem	Course Code	Course Title	Total No.of Students	% of Students above 60 % in ESE	Level of Attainment ESE	60 % Attainment Level in end⊓term exam (I)	% of Students above 60 % in CIA	Level of Attain ment CIA	40 % Attainment Level in CIA exam (II)	Attain ment of Course (I+II)
V	PHILGEN3501	MODERN INDIAN PHILOSOPHER	25	84	3	1.8	100	3	1.2	3
	PHILSPL3502	INDIAN & WESTERN PHILOSOPHY	15	66.67	3	1.8	93.33	3	1.2	3
	PHILSPL3503	JAIN PHILOSOPHY	15	80	3	1.8	93.33	3	1.2	3
VI	PHILGEN3601	MODERN INDIAN PHILOSOPHER	25	44	2	1.2	84	3	1.2	2.4
	PHILSPL3602	INDIAN & WESTERN PHILOSOPHY	15	40	2	1.2	93.33	3	1.2	2.4
	PHILSPL3603	JAIN PHILOSOPHY	15	60	3	1.8	100	3	1.2	3
		Total	110	374.67	16	9.6	563.99	18	7.2	16.8
		Average	18.33	62.44	2.67	1.6	94	3	1.2	2.8



Where: ESE: End Semester Examination; CIA: Continuous Internal Assessment,

Website - <u>www.tccollege.org</u>

Contact - 02112-222405 / 223635

	Levels of End Semester Examination					
Level 1	1 Below 40 % of students scoring more than average marks					
Level 2	Level 2 40-59.99 % of students scored more than average marks					
Level 3	Level 3 60 % and above students scoring more than average marks					
	Levels of Continuous Internal Assessment					
Level 1	Below 40 % of students scoring more than average marks					
Level 2	40-59.99 % of students scoring more than average marks					
Level 3	60 % and above students scoring more than average marks					

Average Attainment by Direct Method	Average Attainment by Indirect Method	70% of Average Attainment by direct method	30 % of Average Attainment by indirect method	Average	Attainment Level
2.8	3	1.96	0.9	2.86	5

Program Outcome Level	Target Attainment	
Level 1	0.5 - 1.0	
Level 2	1.0 - 1.5	CHATURC
Level 3	1.5 - 2.0	BARAM
Level 4	2.0 - 2.5	413 10
Level 5	2.5 - 3.0	3 * PUN

0

Department of Retail

Under Graduate Program : B.Voc. Retail Management

Attainment of Course Outcomes (Direct Attainment) for Academic Year 2021 - 2022

Sem	Course Code	Course Title		% of Students above 60 % in ESE	Level of Attainment ESE	60 % Attainment Level in endīterm exam (I)	% of Students above 60 % in CIA	Level of Attain ment CIA	40 % Attainment Level in CIA exam (II)	Attain ment of Course (I+II)
V	RM-1501 T	MARKETING RESEARCH	29	82.76	3	1.8	31.03	1	0.4	2.2
	RM-1502 T	BANK FINANCE	29	100	3	1.8	75.86	3	1.2	3
	RM-1503 T	HUMAN RESOURCE MANAGEMENT FOR RETAIL MANAGEMENT	29	100	3	1.8	34.48	1	0.4	2.2
	RM-1504 P	INTERNSHIP	29	100	3	1.8	72.41	3	1.2	3
	RM-1505 P	MATERIAL AND LOGISTICS MANAGEMENT	11	100	3	1.8	18.18	1	0.4	2.2
	RM-1506 P	RETAIL STORE OPERATION-III	29	96.55	3	1.8	93.1	3	1.2	3
VI	RM-1601 T	MARKETING MANAGEMENT	40	27.5	1	0.6	87.5	3	1.2	1.8
	RM-1602 T	RETAIL FINANCIAL SERVICES	40	42.5	2	1.2	92.5	3	1.2	2.4
	RM-1603 T	ENTREPRENEURSHIP DEVELOPMENT	40	60	3	1.8	60	3	1.2	3
	RM-1604 P	INTERNSHIP	40	100	3	1.8	95	3	1.2	3
	RM-1605 P	E-COMMERCE AND DIGITAL MARKETING	40	30	1	0.6	77.5	3	1.2	1.8
	RM-1606 P	RETAIL STORE OPERATION-IV	40	90	3	1.8	62.5	3	1.2	3
		Total	396	929.31	31	18.6	800.06	30	12	30.6
		Average	33	77.44	2.58	1.55	66.67	2.5	1	2.55



Where: ESE: End Semester Examination; CIA: Continuous Internal Asses

Website - www.tccollege.org

	Levels of End Semester Examination					
Level 1	1 Below 40 % of students scoring more than average marks					
Level 2	Level 2 40-59.99 % of students scored more than average marks					
Level 3	Level 3 60 % and above students scoring more than average marks					
	Levels of Continuous Internal Assessment					
Level 1	Below 40 % of students scoring more than average marks					
Level 2	40-59.99 % of students scoring more than average marks					
Level 3	60 % and above students scoring more than average marks					

Average Attainment by Direct Method	Average Attainment by Indirect Method	70% of Average Attainment by direct method	30 % of Average Attainment by indirect method	Average	Attainment Level
2.55	3	1.78	0.9	2.68	5

Program Outcome Level	Target Attainment	
Level 1	0.5 - 1.0	
Level 2	1.0 - 1.5	CHATURC
Level 3	1.5 - 2.0	BARAM
Level 4	2.0 - 2.5	413 10
Level 5	2.5 - 3.0	3 * PUN

0

Under Graduate Program : B.A.Sanskrit

Attainment of Course Outcomes (Direct Attainment) for Academic Year 2021 - 2022

Sem	Course Code	Course Title	Total No.of Students	% of Students above 60 % in ESE	Level of Attainment ESE	Level in	% of Students above 60 % in CIA		40 % Attainment Level in CIA exam (II)	Attain ment of Course (I+II)
V	SANGEN3501	SANSKRIT BHASHA PRABODH - I	5	100	3	1.8	100	3	1.2	3
VI	SANGEN3601	SANSKRIT BHASHA PRABODH - II	5				100	3	1.2	1.2
		Total	10	100		1.8	200	6	2.4	4.2
		Average	5	50	1.5	0.9	100	3	1.2	2.1

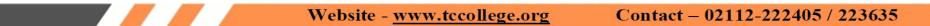


Where: ESE: End Semester Examination; CIA: Continuous Internal Assessment,

	Levels of End Semester Examination				
Level 1	Below 40 % of students scoring more than average marks				
Level 2	Level 2 40-59.99 % of students scored more than average marks				
Level 3	Level 3 60 % and above students scoring more than average marks				
	Levels of Continuous Internal Assessment				
Level 1	Below 40 % of students scoring more than average marks				
Level 2	40-59.99 % of students scoring more than average marks				
Level 3	60 % and above students scoring more than average marks				

Average Attainment by Direct Method	Average Attainment by Indirect Method	70% of Average Attainment by direct method	30 % of Average Attainment by indirect method	Average	Attainment Level
2.1	3	1.47	0.9	2.37	4

Program Outcome Level	Target Attainment
Level 1	0.5 - 1.0
Level 2	1.0 - 1.5
Level 3	1.5 - 2.0
Level 4	2.0 - 2.5
Level 5	2.5 - 3.0



Anekant Education Society's

Tuljaram Chaturchand College of Arts, Science & Commerce, Baramati (Autonomous)

Course and Program Outcome Attainment

Department of Sociology

Under Graduate Program : B.A.Sociology

Attainment of Course Outcomes (Direct Attainment) for Academic Year 2021 - 2022

Sem	Course Code	Course Title		% of Students above 60 % in ESE	Level of Attainment ESE		% of Students above 60 % in CIA		40 % Attainment Level in CIA exam (II)	Attain ment of Course (I+II)
V	SOCGEN3501	WORK AND SOCIETY / CRIME AND SOCIETY	19	94.74	3	1.8	84.21	3	1.2	3
	SOCSPL3502	SOCIAL RESEARCH METHODS	5	80	3	1.8	80	3	1.2	3
	SOCSPL3503	CONTEMPORARY INDIAN SOCIETY	5	100	3	1.8	80	3	1.2	3
VI	SOCGEN3601	WORK AND SOCIETY / CRIME AND SOCIETY	20	55	2	1.2	90	3	1.2	2.4
	SOCSPL3602	SOCIAL RESEARCH METHODS	6	33.33	1	0.6	66.67	3	1.2	1.8
	SOCSPL3603	CONTEMPORARY INDIAN SOCIETY	6	33.33	1	0.6	100	3	1.2	1.8
		Total	61	396.4	13	7.8	500.88	18	7.2	15
		Average	10.17	66.07	2.17	1.3	83.48	3	1.2	2.5



Where: ESE: End Semester Examination; CIA: Continuous Internal Assessment,

	Levels of End Semester Examination				
Level 1	Below 40 % of students scoring more than average marks				
Level 2	Level 2 40-59.99 % of students scored more than average marks				
Level 3	Level 3 60 % and above students scoring more than average marks				
	Levels of Continuous Internal Assessment				
Level 1	Below 40 % of students scoring more than average marks				
Level 2	40-59.99 % of students scoring more than average marks				
Level 3	60 % and above students scoring more than average marks				

Average Attainment by Direct Method	Average Attainment by Indirect Method	70% of Average Attainment by direct method	30 % of Average Attainment by indirect method	Average	Attainment Level
2.5	3	1.75	0.9	2.65	5

Program Outcome Level	Target Attainment	
Level 1	0.5 - 1.0	
Level 2	1.0 - 1.5	(HA
Level 3	1.5 - 2.0	NV B
Level 4	2.0 - 2.5	AR
Level 5	2.5 - 3.0	



Department of Food Processing

Under Graduate Program : B.Voc. Food Processing

Attainment of Course Outcomes (Direct Attainment) for Academic Year 2021 - 2022

Sem	Course Code	Course Title	Total No.of Students	% of Students above 60 % in ESE	Level of Attainment ESE	60 % Attainment Level in end⊓term exam (I)	% of Students above 60 % in CIA	Level of Attain ment CIA	40 % Attainment Level in CIA exam (II)	Attain ment of Course (I+II)
V	FP-13 T	DAIRY TECHNOLOGY	43	100	3	1.8	100	3	1.2	3
	FP-14 T	FOOD QUALITY, LAWS AND REGULATIONS	4	100	3	1.8	100	3	1.2	3
	FP-15 T	PRINCIPLE OF POST HARVEST TECHNOLOGY	43	100	3	1.8	100	3	1.2	3
	FP-5.1 P	PRACTICAL OF DAIRY TECHNOLOGY	4	75	3	1.8	100	3	1.2	3
	FP-5.2 P	ENTREPRENEURSHIP DEVELOPMENT	43	100	3	1.8	100	3	1.2	3
	FP-5.3 P	PROJECT	4	75	3	1.8	100	3	1.2	3
VI	FP-16 T	ANIMAL PRODUCT TECHNOLOGY	47	55.32	2	1.2	100	3	1.2	2.4
	FP-17 T	FOOD, SAFETY, HYGIENE AND SANITATION	47	51.06	2	1.2	100	3	1.2	2.4
	FP-18 T	PACKAGING TECHNOLOGY	47	38.3	1	0.6	100	3	1.2	1.8
	FP-6.1 P	ANIMAL PRODUCT TECHNOLOGY	47	55.32	2	1.2	100	3	1.2	2.4
	FP-6.2 P	PRACTICAL OF PACKAGING TECHNOLOGY	47	12.77	1	0.6	100	3	1.2	1.8
	FP-6.3 P	INTERNSHIP	47	55.32	2	1.2	100	3	1.2	2.4
		Total	423	818.09	28	16.8	1200	36	14.4	31.2
		Average	35.25	68.17	2.33	1.4	100	3	1.2	2.6



Where: ESE: End Semester Examination; CIA: Continuous Internal Assessment,

Website - www.tccollege.org

	Levels of End Semester Examination				
Level 1	1 Below 40 % of students scoring more than average marks				
Level 2	Level 2 40-59.99 % of students scored more than average marks				
Level 3	Level 3 60 % and above students scoring more than average marks				
	Levels of Continuous Internal Assessment				
Level 1	Below 40 % of students scoring more than average marks				
Level 2	40-59.99 % of students scoring more than average marks				
Level 3	60 % and above students scoring more than average marks				

Average Attainment by Direct Method	Average Attainment by Indirect Method	70% of Average Attainment by direct method	30 % of Average Attainment by indirect method	Average	Attainment Level
2.6	3	1.82	0.9	2.72	5

Program Outcome Level	Target Attainment	
Level 1	0.5 - 1.0	
Level 2	1.0 - 1.5	CHATURCA
Level 3	1.5 - 2.0	BARAMA
Level 4	2.0 - 2.5	413 10
Level 5	2.5 - 3.0	2 * PLINE

Department of Journailism

Under Graduate Program : B.Voc. Journalism

Attainment of Course Outcomes (Direct Attainment) for Academic Year 2021 - 2022

Sem	Course Code	Course Title	Total No.of Students	% of Students above 60 % in ESE	Level of Attainment ESE	60 % Attainment Level in endīterm exam (I)	% of Students above 60 % in CIA	Level of Attain ment CIA	40 % Attainment Level in CIA exam (II)	Attain ment of Course (I+II)
V	JR-501 T	NEW MEDIA	30	90	3	1.8	76.67	3	1.2	3
	JR-502 T	INTRODUCTION TO MEDIA RESEARCH	30	20	1	0.6	3.33	1	0.4	1
	JR-503 T	MASS COMMUNICATION THEORY	30	76.67	3	1.8	30	1	0.4	2.2
	JR-504 P	NEW MEDIA-V	30	3.33	1	0.6	NA	NA	NA	0.6
	JR-505 P	VIDEO PRODUCTION PROJECT (SHORT FILM/DOCUMENTARY)	30	13.33	1	0.6	10	1	0.4	1
	JR-506 P	INDUSTRY INTERNSHIP	32	71.88	3	1.8	NA	NA	NA	1.8
VI	JR-601 T	BASICS OF ADVERTISING	32	34.38	1	0.6	56.25	2	0.8	1.4
	JR-602 T	BASICS OF PUBLIC RELATIONS	32	37.5	1	0.6	50	2	0.8	1.4
	JR-603 T	MEDIA MANAGEMENT	32	28.12	1	0.6	12.5	1	0.4	1
	JR-604 P	ADVERTISING PRACTICES	32	59.38	2	1.2	81.25	3	1.2	2.4
	JR-605 P	DISSERTATION/IN-DEPTH REPORTING (IDR)	32	9.38	1	0.6	71.88	3	1.2	1.8
	JR-606 P	INTERNSHIP	32	37.5	1	0.6	NA	NA	NA	0.6
		Total	374	481.47	19	11.4	391.88	17	6.8	18.2
		Average	31.17	40.12	1.58	0.95	32.66	1.42	0.57	1.52



Where: ESE: End Semester Examination; CIA: Continuous Internal Assessment,

Website - www.tccollege.org

	Levels of End Semester Examination					
Level 1	1 Below 40 % of students scoring more than average marks					
Level 2	40-59.99 % of students scored more than average marks					
Level 3	60 % and above students scoring more than average marks					
	Levels of Continuous Internal Assessment					
Level 1	Below 40 % of students scoring more than average marks					
Level 2	40-59.99 % of students scoring more than average marks					
Level 3	60 % and above students scoring more than average marks					

Average Attainment by Direct Method	Average Attainment by Indirect Method	70% of Average Attainment by direct method	30 % of Average Attainment by indirect method	Average	Attainment Level
1.52	3	1.06	0.9	1.96	3

Program Outcome Level	Target Attainment
Level 1	0.5 - 1.0
Level 2	1.0 - 1.5
Level 3	1.5 - 2.0
Level 4	2.0 - 2.5
Level 5	2.5 - 3.0





Anekant Education Society's Tuljaram Chaturchand College of Arts,Science & Commerce,Baramati (Autonomous)

Course and Program Outcome Attainment

Department of Computer Science

Under Graduate Program : B.Sc.Computer Science

Attainment of Course Outcomes (Direct Attainment) for Academic Year 2021 - 2022

Sem	Course Code	Course Title	Total No.of Students	% of Students above 60 % in ESE	Level of Attainment ESE		% of Students above 60 % in CIA	Level of Attain ment CIA	40 % Attainment Level in CIA exam (II)	Attain ment of Course (I+II)
V	CSCO3501	SYSTEM PROGRAMMING & OPERATING SYSTEM			3	1.8	88.81	3	1.2	3
	CSCO3502	THEORETICAL COMPUTER SCIENCE	143	100	3	1.8	86.01	3	1.2	3
	CSCO3503	COMPUTER NETWORKS - I	143	99.3	3	1.8	95.8	3	1.2	3
	CSCO3504	WEB DEVELOPMENT – I	143	95.8	3	1.8	86.71	3	1.2	3
	CSCO3505	ADVANCED PROGRAMMING IN JAVA	143	97.9	3	1.8	100	3	1.2	3
	CSCO3506	OBJECT ORIENTED SOFTWARE ENGINEERING	143	100	3	1.8	100	3	1.2	3
	CSCO3507	LAB COURSE I: BASED ON CSCO3501	143	86.01	3	1.8	100	3	1.2	3
	CSCO3508	LAB COURSE II: BASED ON CSCO3505	143	46.15	2	1.2	100	3	1.2	2.4
	CSCO3509	LAB COURSE III: BASED ON CSCO3504	143	57.34	2	1.2	100	3	1.2	2.4
VI	CSCO3601	ADVANCED OPERATING SYSTEM	146	21.23	1	0.6	76.71	3	1.2	1.8
	CSCO3602	COMPILER CONSTRUCTION	146	9.59	1	0.6	58.22	2	0.8	1.4
	CSCO3603	COMPUTER NETWORKS - II	146	6.85	1	0.6	93.15	3	1.2	1.8
	CSCO3604	WEB DEVELOPMENT-II	146	12.33	1	0.6	83.56	3	1.2	1.8
	CSCO3605	ADVANCED JAVA TECHNOLOGIES – FRAMEWORKS	146	13.7	1	0.6	97.95	3	1.2	1.8
	CSCO3606	SOFTWARE METRICS & PROJECT MANAGEMENT	146	32.19	1	0.6	98.63	3	1.2	1.8
	CSCO3607	LAB COURSE I: BASED ON CSCO3601	146	75.34	3	1.8	92.47	3	1.2	3
	CSCO3608	LAB COURSE II: BASED ON CSCO3605 & MINI PROJECT USING JAVA	146	66.44	3	1.8	79.45	3	1.2	3
	CSCO3609	LAB COURSE III: BASED ON CSCO3604 & MINI PROJECT USING PHP.	146	54.79	2	1.2	76.03	3	1.2	2.4

Total	2601	1070.76	39	23.4	1613.5	53	21.2	44.6
Average	144.5	59.49	2.17	1.3	89.64	2.94	1.18	2.48



	Levels of End Semester Examination			
Level 1	Below 40 % of students scoring more than average marks			
Level 2	Level 2 40-59.99 % of students scored more than average marks			
Level 3	Level 3 60 % and above students scoring more than average marks			
	Levels of Continuous Internal Assessment			
Level 1	Below 40 % of students scoring more than average marks			
Level 2	Level 2 40-59.99 % of students scoring more than average marks			
Level 3	60 % and above students scoring more than average marks			

Average Attainment by Direct Method	Average Attainment by Indirect Method	70% of Average Attainment by direct method	30 % of Average Attainment by indirect method	Average	Attainment Level
2.48	3	1.74	0.9	2.64	5

Program Outcome Level	Target Attainment	
Level 1	0.5 - 1.0	
Level 2	1.0 - 1.5	(HA
Level 3	1.5 - 2.0	NV BI
Level 4	2.0 - 2.5	AR
Level 5	2.5 - 3.0	121



Anekant Education Society's

Tuljaram Chaturchand College of Arts, Science & Commerce, Baramati (Autonomous)

Course and Program Outcome Attainment

Department of Statistics

Under Graduate Program : B.Sc.Statistics

Attainment of Course Outcomes (Direct Attainment) for Academic Year 2021 - 2022

Sem	Course Code	Course Title	Total No.of Students	% of Students above 60 % in ESE	Level of Attainment ESE	60 % Attainment Level in endïterm exam (I)	% of Students above 60 % in CIA	Level of Attain ment CIA	40 % Attainment Level in CIA exam (II)	Attain ment of Course (I+II)
V	STAT3501	DISTRIBUTION THEORY	48	95.83	3	1.8	93.75	3	1.2	3
	STAT3502	STATISTICAL INFERENCE- I	48	95.83	3	1.8	91.67	3	1.2	3
	STAT3503	SAMPLING METHODS	48	97.92	3	1.8	83.33	3	1.2	3
	STAT3504	DESIGN OF EXPERIMENTS	48	100	3	1.8	95.83	3	1.2	3
	STAT3505	C- PROGRAMMING	48	100	3	1.8	97.92	3	1.2	3
	STAT3506(A)	INTRODUCTION TO STOCHASTIC PROCESSES	48	89.58	3	1.8	77.08	3	1.2	3
	STAT3507	STATISTICS PRACTICAL- V	48	93.75	3	1.8	89.58	3	1.2	3
	STAT3508	STATISTICS PRACTICAL- VI	48	97.92	3	1.8	97.92	3	1.2	3
	STAT3509	STATISTICS PRACTICAL- VII	48	83.33	3	1.8	97.92	3	1.2	3
VI	STAT3601	INTRODUCTION TO REGRESSION ANALYSIS	48	47.92	2	1.2	97.92	3	1.2	2.4
	STAT3602	STATISTICAL INFERENCE- II	48	64.58	3	1.8	91.67	3	1.2	3
	STAT3603	STATISTICAL QUALITY CONTROL AND RELIABILITY	48	16.67	1	0.6	89.58	3	1.2	1.8
	STAT3604	OPERATIONS RESEARCH	48	68.75	3	1.8	91.67	3	1.2	3
	STAT3605	STATISTICAL COMPUTING USING R- SOFTWARE	48	50	2	1.2	97.92	3	1.2	2.4
	STAT3606(B)	ACTURIAL STATISTICS	48	39.58	1	0.6	45.83	2	0.8	1.4
	STAT3607	STATISTICS PRACTICAL- VIII	48	95.83	3	1.8	97.92	3	1.2	3
	STAT3608	STATISTICS PRACTICAL- IX	48	77.08	3	1.8	95.83	3	1.2	3
	STAT3609	PROJECT	48	97.92	3	1.8	97.92	3	1.2	3



Total	864	1412.49	48	28.8	1631.26	53	21.2	50
Average	48	78.47	2.67	1.6	90.63	2.94	1.18	2.78



 Website - <u>www.tccollege.org</u>
 Contact - 02112-222405 / 223635

	Levels of End Semester Examination			
Level 1	Below 40 % of students scoring more than average marks			
Level 2	Level 2 40-59.99 % of students scored more than average marks			
Level 3	Level 3 60 % and above students scoring more than average marks			
	Levels of Continuous Internal Assessment			
Level 1	Below 40 % of students scoring more than average marks			
Level 2	Level 2 40-59.99 % of students scoring more than average marks			
Level 3	60 % and above students scoring more than average marks			

Average Attainment by Direct Method	Average Attainment by Indirect Method	70% of Average Attainment by direct method	30 % of Average Attainment by indirect method	Average	Attainment Level
2.78	3	1.95	0.9	2.85	5

Program Outcome Level	Target Attainment	
Level 1	0.5 - 1.0	
Level 2	1.0 - 1.5	CHATURC
Level 3	1.5 - 2.0	BARAM
Level 4	2.0 - 2.5	413 10
Level 5	2.5 - 3.0	3 * PUN

Anekant Education Society's



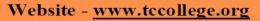
Course and Program Outcome Attainment

Department of Zoology

Under Graduate Program : B.Sc.Zoology

Attainment of Course Outcomes (Direct Attainment) for Academic Year 2021 - 2022

Sem	Course Code	Course Title	Total No.of Students	% of Students above 60 % in ESE	Level of Attainment ESE	Level in	% of Students above 60 % in CIA	Level of Attain ment CIA	40 % Attainment Level in CIA exam (II)	Attain ment of Course (I+II)
V	ZOO3501	ANIMAL SYSTEMATICS & DIVERSITY-V	18	94.44	3	1.8	83.33	3	1.2	3
	ZOO3502	MAMMALIAN HISTOLOGY	18	88.89	3	1.8	88.89	3	1.2	3
	ZOO3503	BIOCHEMISTRY	18	100	3	1.8	66.67	3	1.2	3
	ZOO3504	ENVIRONMENTAL BIOLOGY & TOXICOLOGY	18	94.44	3	1.8	77.78	3	1.2	3
	ZOO3505	PARASITOLOGY	18	83.33	3	1.8	94.44	3	1.2	3
	ZOO3506	CELL BIOLOGY	18	100	3	1.8	83.33	3	1.2	3
	ZOO3507	ZOOLOGY PRACTICAL-V	18	94.44	3	1.8	100	3	1.2	3
	ZOO3508	ZOOLOGY PRACTICAL-VI	18	55.56	2	1.2	66.67	3	1.2	2.4
	ZOO3509	ZOOLOGY PRACTICAL-VII	18	94.44	3	1.8	66.67	3	1.2	3
VI	ZOO3601	BIOLOGICAL TECHNIQUES	18	38.89	1	0.6	100	3	1.2	1.8
	ZOO3602	MAMMALIAN PHYSIOLOGY & ENDOCRINOLOGY	18	16.67	1	0.6	100	3	1.2	1.8
	ZOO3603	GENETICS & MOLECULAR BIOLOGY	18	44.44	2	1.2	100	3	1.2	2.4
	ZOO3604	ORGANIC EVOLUTION	18	33.33	1	0.6	100	3	1.2	1.8
	ZOO3605	GENERAL EMBRYOLOGY	18	50	2	1.2	100	3	1.2	2.4
	ZOO3606	MEDICAL ENTOMOLOGY	18	66.67	3	1.8	100	3	1.2	3
	ZOO3607	ZOOLOGY PRACTICAL-VIII	18	94.44	3	1.8	94.44	3	1.2	3
	ZOO3608	ZOOLOGY PRACTICAL-IX	18	94.44	3	1.8	94.44	3	1.2	3
	ZOO3609	PROJECT	18	88.89	3	1.8	100	3	1.2	3



Total	324	1333.31	45	27	1616.66	54	21.6	48.6
Average	18	74.07	2.5	1.5	89.81	3	1.2	2.7



	Levels of End Semester Examination			
Level 1	Below 40 % of students scoring more than average marks			
Level 2	Level 2 40-59.99 % of students scored more than average marks			
Level 3	Level 3 60 % and above students scoring more than average marks			
	Levels of Continuous Internal Assessment			
Level 1	Below 40 % of students scoring more than average marks			
Level 2	Level 2 40-59.99 % of students scoring more than average marks			
Level 3	60 % and above students scoring more than average marks			

Average Attainment by Direct Method	Average Attainment by Indirect Method	70% of Average Attainment by direct method	30 % of Average Attainment by indirect method	Average	Attainment Level
2.7	3	1.89	0.9	2.79	5

Program Outcome Level	Target Attainment	
Level 1	0.5 - 1.0	
Level 2	1.0 - 1.5	CHATURCA
Level 3	1.5 - 2.0	BARAMA
Level 4	2.0 - 2.5	413 10
Level 5	2.5 - 3.0	2 * PUN

Anekant Education Society's

Tuljaram Chaturchand College of Arts, Science & Commerce, Baramati (Autonomous)

Course and Program Outcome Attainment

Department of Botany

Under Graduate Program : B.Sc.Botany

Attainment of Course Outcomes (Direct Attainment) for Academic Year 2021 - 2022

Sem	Course Code	Course Title	Total No.of Students	% of Students above 60 % in ESE	Level of Attainment ESE	60 % Attainment Level in end⊪term exam (I)	% of Students above 60 % in CIA	Level of Attain ment CIA	40 % Attainment Level in CIA exam (II)	Attain ment of Course (I+II)
۷	BOT3501	CRYPTOGAMIC BOTANY (ALGAE, FUNGI, BRYOPHYTES & PTERIDOPHYTES)	24	95.83	3	1.8	100	3	1.2	3
	BOT3502	SPERMATOPHYTA AND PALAEOBOTANY	24	91.67	3	1.8	70.83	3	1.2	3
	BOT3503	CELL AND MOLECULAR BIOLOGY	24	100	3	1.8	100	3	1.2	3
	BOT3504	INDUSTRIAL BOTANY	24	58.33	2	1.2	91.67	3	1.2	2.4
	BOT3505	BIOSTATISTICS	24	91.67	3	1.8	95.83	3	1.2	3
	BOT3506	RESEARCH METHODOLOGY	24	87.5	3	1.8	95.83	3	1.2	3
	BOT3507	BOTANY PRACTICAL - I	24	91.67	3	1.8	100	3	1.2	3
	BOT3508	BOTANY PRACTICAL - II	24	95.83	3	1.8	100	3	1.2	3
	BOT3509	BOTANY PRACTICAL - III	24	66.67	3	1.8	79.17	3	1.2	3
VI	BOT3601	PLANT PHYSIOLOGY AND BIOCHEMISTRY	24	50	2	1.2	100	3	1.2	2.4
	BOT3602	PLANT BIOTECHNOLOGY	24	29.17	1	0.6	100	3	1.2	1.8
	BOT3603	GENETICS AND PLANT BREEDING	24	41.67	2	1.2	100	3	1.2	2.4
	BOT3604	PLANT PATHOLOGY	24	62.5	3	1.8	100	3	1.2	3
	BOT3605	PHARMACOGNOSY	24	66.67	3	1.8	95.83	3	1.2	3
	BOT3606	BOTANICAL TECHNIQUES	24	8.33	1	0.6	100	3	1.2	1.8
	BOT3607	BOTANY PRACTICAL - I	24	100	3	1.8	75	3	1.2	3
	BOT3608	BOTANY PRACTICAL - II	24	95.83	3	1.8	58.33	2	0.8	2.6
	BOT3609	PROJECT	24	95.83	3	1.8	29.17	1	0.4	2.2



	Total	432	1329.17	47	28.2	1591.6€	51	20.4	48.6
	Average	24	73.84	2.61	1.57	88.43	2.83	1.13	2.7



	Levels of End Semester Examination		
Level 1	Below 40 % of students scoring more than average marks		
Level 2	Level 2 40-59.99 % of students scored more than average marks		
Level 3	60 % and above students scoring more than average marks		
	Levels of Continuous Internal Assessment		
Level 1	Below 40 % of students scoring more than average marks		
Level 2	40-59.99 % of students scoring more than average marks		
Level 3	60 % and above students scoring more than average marks		

Average Attainment by Direct Method	Average Attainment by Indirect Method	70% of Average Attainment by direct method	30 % of Average Attainment by indirect method	Average	Attainment Level
2.7	3	1.89	0.9	2.79	5

Program Outcome Level	Target Attainment	
Level 1	0.5 - 1.0	
Level 2	1.0 - 1.5	CHATURCA
Level 3	1.5 - 2.0	BARAMA
Level 4	2.0 - 2.5	413 10
Level 5	2.5 - 3.0	2 * PUN

Anekant Education Society's

Tuljaram Chaturchand College of Arts, Science & Commerce, Baramati (Autonomous)


Course and Program Outcome Attainment

Department of Chemistry

Under Graduate Program : B.Sc.Chemistry

Attainment of Course Outcomes (Direct Attainment) for Academic Year 2021 - 2022

Sem	Course Code	Course Title	Total No.of Students	% of Students above 60 % in ESE	Level of Attainment ESE	60 % Attainment Level in endîterm exam (I)	% of Students above 60 % in CIA	Level of Attain ment CIA	40 % Attainment Level in CIA exam (II)	Attain ment of Course (I+II)
V	CHEM3501	PHYSICAL CHEMISTRY- I	94	97.87	3	1.8	67.02	3	1.2	3
	CHEM3502	INORGANIC CHEMISTRY-I	94	97.87	3	1.8	90.43	3	1.2	3
	CHEM3503	ORGANIC CHEMISTRY-I	94	92.55	3	1.8	95.74	3	1.2	3
	CHEM3504	ANALYTICAL CHEMISTRY-I	94	92.55	3	1.8	67.02	3	1.2	3
	CHEM3505	INDUSTRIAL CHEMISTRY-I	94	97.87	3	1.8	72.34	3	1.2	3
	CHEM3506(D)	ENVIRONMENTAL AND GREEN CHEMISTRY-I	94	97.87	3	1.8	53.19	2	0.8	2.6
	CHEM3507	PHYSICAL CHEMISTRY PRACTICAL-I	94	87.23	3	1.8	97.87	3	1.2	3
	CHEM3508	INORGANIC CHEMISTRY PRACTICAL- I	94	96.81	3	1.8	87.23	3	1.2	3
	CHEM3509	ORGANIC CHEMISTRY PRACTICAL - I	94	93.62	3	1.8	95.74	3	1.2	3
VI	CHEM3601	PHYSICAL CHEMISTRY- II	94	15.96	1	0.6	92.55	3	1.2	1.8
	CHEM3602	INORGANIC CHEMISTRY-II	94	34.04	1	0.6	88.3	3	1.2	1.8
	CHEM3603	ORGANIC CHEMISTRY-II	94	6.38	1	0.6	90.43	3	1.2	1.8
	CHEM3604	ANALYTICAL CHEMISTRY-II	94	19.15	1	0.6	82.98	3	1.2	1.8
	CHEM3605	INDUSTRIAL CHEMISTRY-II	94	19.15	1	0.6	74.47	3	1.2	1.8
	CHEM3606(D)	ENVIRONMENTAL AND GREEN CHEMISTRY-II	94	4.26	1	0.6	59.57	2	0.8	1.4
	CHEM3607	PHYSICAL CHEMISTRY PRACTICAL-II OR PHYSICAL CHEMISTRY PROJECT	94	80.85	3	1.8	97.87	3	1.2	3
	CHEM3608	INORGANIC CHEMISTRY PRACTICAL- II OR INORGANIC CHEMISTRY PROJECT	94	78.72	3	1.8	90.43	3	1.2	3
	CHEM3609	ORGANIC CHEMISTRY PRACTICAL – II OR ORGANIC CHEMISTRY PROJECT	94	69.15	3	1.8	96.81	3	1.2	3





Total	1692	1181.9	42	25.2	1499.99	52	20.8	46
Average	94	65.66	2.33	1.4	83.33	2.89	1.16	2.56



	Levels of End Semester Examination		
Level 1	Below 40 % of students scoring more than average marks		
Level 2	Level 2 40-59.99 % of students scored more than average marks		
Level 3	60 % and above students scoring more than average marks		
	Levels of Continuous Internal Assessment		
Level 1	Below 40 % of students scoring more than average marks		
Level 2	40-59.99 % of students scoring more than average marks		
Level 3	60 % and above students scoring more than average marks		

Average Attainment by Direct Method	Average Attainment by Indirect Method	70% of Average Attainment by direct method	30 % of Average Attainment by indirect method	Average	Attainment Level
2.56	3	1.79	0.9	2.69	5

Program Outcome Level	Target Attainment	
Level 1	0.5 - 1.0	
Level 2	1.0 - 1.5	CHA
Level 3	1.5 - 2.0	NV B
Level 4	2.0 - 2.5	AR
Level 5	2.5 - 3.0	



Anekant Education Society's Tuljaram Chaturchand College of Arts,Science & Commerce,Baramati (Autonomous) Course and Program Outcome Attainment

Department of Commerce

Under Graduate Program : B.Com.Commerce

Attainment of Course Outcomes (Direct Attainment) for Academic Year 2021 - 2022

Sem	Course Code	Course Title	Total No.of Students	% of Students above 60 % in ESE	Level of Attainment ESE	60 % Attainment Level in end⊓term exam (I)	% of Students above 60 % in CIA	Level of Attain ment CIA	40 % Attainment Level in CIA exam (II)	Attain ment of Course (I+II)
V	COMBRF3501	BUSINESS REGULATORY FRAMEWORK-I	422	86.97	3	1.8	65.4	3	1.2	3
	COMAA3502	ADVANCED ACCOUNTING - I	422	96.21	3	1.8	88.15	3	1.2	3
	COMIE3503	INTERNATIONAL ECONOMICS - I	422	93.84	3	1.8	92.42	3	1.2	3
	COMA3504	AUDITING	422	75.59	3	1.8	63.03	3	1.2	3
	COMMM3505A	MARKETING MANAGEMENT - III	135	46.67	2	1.2	84.44	3	1.2	2.4
	COMCWA3505	COST AND WORKS ACCOUNTING - III	144	97.22	3	1.8	85.42	3	1.2	3
	COMBF3505C	BANKING AND FINANCE - III	119	90.76	3	1.8	67.23	3	1.2	3
	COMBS3505D	BUSINESS STATISTICS - III	24	29.17	1	0.6	8.33	1	0.4	1
	COMMM3506A	MARKETING MANAGEMENT - IV	135	91.85	3	1.8	87.41	3	1.2	3
	COMCWA3506	COST AND WORKS ACCOUNTING - IV	144	95.14	3	1.8	93.75	3	1.2	3
	COMBF3506C	BANKING AND FINANCE - IV	119	83.19	3	1.8	45.38	2	0.8	2.6
	COMBS3506D	BUSINESS STATISTICS - IV	24	45.83	2	1.2	33.33	1	0.4	1.6
VI	COMAA3602	ADVANCED ACCOUNTING - II	422	10.9	1	0.6	91.71	3	1.2	1.8
	COMBRF3601	BUSINESS REGULATORY FRAMEWORK-II	422	20.85	1	0.6	93.6	3	1.2	1.8
	COMBRF3601	BUSINESS REGULATORY FRAMEWORK-II	422	20.85	1	0.6	93.6	3	1.2	1.8
	COMAA3602	ADVANCED ACCOUNTING - II	422	10.9	1	0.6	91.71	3	1.2	1.8
	COMIE3603	INTERNATIONAL ECONOMICS - II	422	28.44	1	0.6	90.28	3	1.2	1.8
	COMT3604	TAXATION	422	17.54	1	0.6	93.13	3	1.2	1.8
	COMMM3605A	MARKETING MANAGEMENT - V	135	20	1	0.6	94.81	3	1.2	1.8

Website - www.tccollege.org

Contact - 02112-222405 / 223635



VI	COMCWA3605	COST AND WORKS ACCOUNTING - V	144	18.75	1	0.6	97.22	3	1.2	1.8
	COMBF3605C	BANKING AND FINANCE - V	119	22.69	1	0.6	87.39	3	1.2	1.8
	COMBS3605D	BUSINESS STATISTICS - V	24	4.17	1	0.6	91.67	3	1.2	1.8
	COMMM3606A	MARKETING MANAGEMENT - VI	135	8.15	1	0.6	86.67	3	1.2	1.8
	COMCWA3606	COST AND WORKS ACCOUNTING- VI	144	36.81	1	0.6	84.03	3	1.2	1.8
	COMBF3606C	BANKING AND FINANCE – VI	119	25.21	1	0.6	88.24	3	1.2	1.8
	COMBS3606D	BUSINESS STATISTICS - VI	24	20.83	1	0.6	100	3	1.2	1.8
		Total	5908	1198.53	46	27.6	2098.35	73	29.2	56.8
		Average	227.23	46.1	1.77	1.06	80.71	2.81	1.12	2.18





Website - <u>www.tccollege.org</u>

Contact - 02112-222405 / 223635

	Levels of End Semester Examination					
Level 1	Below 40 % of students scoring more than average marks					
Level 2	Level 2 40-59.99 % of students scored more than average marks					
Level 3	Level 3 60 % and above students scoring more than average marks					
	Levels of Continuous Internal Assessment					
Level 1	Below 40 % of students scoring more than average marks					
Level 2	Level 2 40-59.99 % of students scoring more than average marks					
Level 3	60 % and above students scoring more than average marks					

Average Attainment by Direct Method	Average Attainment by Indirect Method	70% of Average Attainment by direct method	30 % of Average Attainment by indirect method	Average	Attainment Level
2.18	3	1.53	0.9	2.43	4

Program Outcome Level	Target Attainment	
Level 1	0.5 - 1.0	
Level 2	1.0 - 1.5	CHATURC
Level 3	1.5 - 2.0	BARAM
Level 4	2.0 - 2.5	413 10
Level 5	2.5 - 3.0	3 * PUN

Anekant Education Society's Tuljaram Chaturchand College of Arts,Science & Commerce,Baramati (Autonomous) Course and Program Outcome Attainment

Department of Economics

Under Graduate Program : B.A. Economics

Attainment of Course Outcomes (Direct Attainment) for Academic Year 2021 - 2022

Sem	Course Code	Course Title	Total No.of Students	% of Students above 60 % in ESE	Level of Attainment ESE	60 % Attainment Level in end⊓term exam (I)	% of Students above 60 % in CIA	Level of Attain ment CIA	40 % Attainment Level in CIA exam (II)	Attain ment of Course (I+II)
V	ECOGEN3501	ECONOMIC DEVELOPMENT AND PLANNING-I	71	100	3	1.8	94.37	3	1.2	3
ECC	SPL3502	INTERNATIONAL ECONOMICS-I	37	100	3	1.8	89.19	3	1.2	3
ECC	SPL3503	ELEMENTARY QUANTITATIVE TECHNIQUE-I	37	100	3	1.8	97.3	3	1.2	3
VI	ECOGEN3601	ECONOMIC DEVELOPMENT AND PLANNING-II	71	15.49	1	0.6	91.55	3	1.2	1.8
ECC	SPL3602	INTERNATIONAL ECONOMICS-II	37	40.54	2	1.2	91.89	3	1.2	2.4
ECC	SPL3603	ELEMENTARY QUANTITATIVE TECHNIQUE-II	37	35.14	1	0.6	67.57	3	1.2	1.8
		Total	290	291.17	10	6	531.87	18	7.2	13.2
		Average	48.33	48.53	1.67	1	88.64	3	1.2	2.2



Where: ESE: End Semester Examination; CIA: Continuous Internal Assessment,

	Levels of End Semester Examination					
Level 1	Below 40 % of students scoring more than average marks					
Level 2	Level 2 40-59.99 % of students scored more than average marks					
Level 3	Level 3 60 % and above students scoring more than average marks					
	Levels of Continuous Internal Assessment					
Level 1	Below 40 % of students scoring more than average marks					
Level 2	Level 2 40-59.99 % of students scoring more than average marks					
Level 3	60 % and above students scoring more than average marks					

Average Attainment by Direct Method	Average Attainment by Indirect Method	70% of Average Attainment by direct method	30 % of Average Attainment by indirect method	Average	Attainment Level
2.2	3	1.54	0.9	2.44	4

Program Outcome Level	Target Attainment
Level 1	0.5 - 1.0
Level 2	1.0 - 1.5
Level 3	1.5 - 2.0
Level 4	2.0 - 2.5
Level 5	2.5 - 3.0



Anekant Education Society's



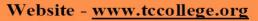
Course and Program Outcome Attainment

Department of Electronics

Under Graduate Program : B.Sc.Electronics

Attainment of Course Outcomes (Direct Attainment) for Academic Year 2021 - 2022

Sem	Course Code	Course Title	Total No.of Students	% of Students above 60 % in ESE	Level of Attainment ESE	60 % Attainment Level in end⊓term exam (I)	% of Students above 60 % in CIA	Level of Attain ment CIA	40 % Attainment Level in CIA exam (II)	Attain ment of Course (I+II)
V	ELE3501	ADVANCED DIGITAL SYSTEM DESIGN USING VERILOG	13	92.31	3	1.8	100	3	1.2	3
	ELE3502	8051 MICROCONTROLLER	13	92.31	3	1.8	100	3	1.2	3
	ELE3503	ANALOG CIRCUIT DESIGN AND APPLICATIONS OF LINEAR ICS	13	100	3	1.8	92.31	3	1.2	3
	ELE3504	PRINCIPLES OF SEMICONDUCTOR DEVICES	13	100	3	1.8	100	3	1.2	3
	ELE3505	FUNDAMENTALS OF 'C' PROGRAMMING	13	100	3	1.8	100	3	1.2	3
	ELE3506	OPTICAL FIBER COMMUNICATION	13	100	3	1.8	100	3	1.2	3
	ELE3507	ELECTRONICS PRACTICAL - I	13	100	3	1.8	92.31	3	1.2	3
	ELE3508	ELECTRONICS PRACTICAL – II	13	100	3	1.8	100	3	1.2	3
	ELE3509	ELECTRONICS PRACTICAL – III (PROJECT)	13	100	3	1.8	100	3	1.2	3
VI	ELE3601	ADVANCED COMMUNICATION SYSTEMS	13	7.69	1	0.6	100	3	1.2	1.8
	ELE3602	8051 'C' PROGRAMMING AND EMBEDDED SYSTEMS	13	7.69	1	0.6	100	3	1.2	1.8
	ELE3603	POWER DEVICES AND CIRCUITS	13	7.69	1	0.6	100	3	1.2	1.8
	ELE3604	FOUNDATION OF NANO ELECTRONICS	13	23.08	1	0.6	100	3	1.2	1.8
	ELE3605	MATHEMATICAL METHODS AND CIRCUIT SIMULATION USING MATLAB	13	7.69	1	0.6	100	3	1.2	1.8
	ELE3606	INDUSTRIAL AUTOMATION	13	7.69	1	0.6	100	3	1.2	1.8
	ELE3607	ELECTRONICS PRACTICAL - I	13	92.31	3	1.8	100	3	1.2	3
	ELE3608	ELECTRONICS PRACTICAL – II	13	92.31	3	1.8	100	3	1.2	3
	ELE3609	ELECTRONICS PRACTICAL – III (PROJECT)	13	92.31	3	1.8	100	3	1.2	3



	Total	234	1223.08	42	25.2	1784.62	54	21.6	46.8
	Average	13	67.95	2.33	1.4	99.15	3	1.2	2.6



	Levels of End Semester Examination					
Level 1	Below 40 % of students scoring more than average marks					
Level 2	Level 2 40-59.99 % of students scored more than average marks					
Level 3	Level 3 60 % and above students scoring more than average marks					
	Levels of Continuous Internal Assessment					
Level 1	Below 40 % of students scoring more than average marks					
Level 2	Level 2 40-59.99 % of students scoring more than average marks					
Level 3	60 % and above students scoring more than average marks					

Average Attainment by Direct Method	Average Attainment by Indirect Method	70% of Average Attainment by direct method	30 % of Average Attainment by indirect method	Average	Attainment Level
2.6	3	1.82	0.9	2.72	5

Program Outcome Level	Target Attainment	
Level 1	0.5 - 1.0	
Level 2	1.0 - 1.5	CHATURCA
Level 3	1.5 - 2.0	BARAMA
Level 4	2.0 - 2.5	413 10
Level 5	2.5 - 3.0	2 * PUN

Anekant Education Society's Tuljaram Chaturchand College of Arts,Science & Commerce,Baramati (Autonomous) Course and Program Outcome Attainment

Department of English

Under Graduate Program : B.Sc.English

Attainment of Course Outcomes (Direct Attainment) for Academic Year 2021 - 2022

Sem	Course Code	Course Title	Total No.of Students	% of Students above 60 % in ESE	Level of Attainment ESE	Level in	% of Students above 60 % in CIA	Level of Attain ment CIA	40 % Attainment Level in CIA exam (II)	Attain ment of Course (I+II)
V	ENGCO3501	COMPULSORY ENGLISH	188	83.51	3	1.8	61.17	3	1.2	3
	ENGGEN3502	ADVANCED STUDY OF ENGLISH LANGUAGE AND LITERATURE	14	85.71	3	1.8	71.43	3	1.2	3
	ENGSPL3503	APPRECIATING NOVEL	11	100	3	1.8	90.91	3	1.2	3
	ENGSPL3504	INTRODUCTION TO LITERARY CRITICISM	11	54.55	2	1.2	54.55	2	0.8	2
	ENGFE3505	INTRODUCTION TO PRINT MEDIA AND WRITING FOR MASS MEDIA & KEY	5	80	3	1.8	80	3	1.2	3
	ENGFE3506	COMPETENCY MODULES ENTREPRENEURSHIP DEVELOPMENT, PROJECT REPORT AND ORAL COMMUNICATION IN ENGLISH.	5	80	3	1.8	NA	NA	NA	1.8
VI	ENGCO3601	COMPULSORY ENGLISH	190	10	1	0.6	80.53	3	1.2	1.8
	ENGGE3602	ADVANCED STUDY OF ENGLISHLANGUAGE AND LITERATURE	16	25	1	0.6	81.25	3	1.2	1.8
	ENGSPL3603	APPRECIATING NOVEL	11	54.55	2	1.2	63.64	3	1.2	2.4
	ENGSPL3604	INTRODUCTION TO LITERARY CRITICISM	11	45.45	2	1.2	81.82	3	1.2	2.4
	ENGFE3605	INTRODUCTION TO PRINT MEDIA AND WRITING FOR MASS MEDIA & KEY COMPETENCY MODULES	5	80	3	1.8	100	3	1.2	3
	ENGFE3606	ENTREPRENEURSHIP DEVELOPMENT, PROJECT REPORT AND ORAL	5	100	3	1.8	60	3	1.2	3
		Total	472	798.77	29	17.4	825.3	32	12.8	30.2
		Average	39.33	66.56	2.42	1.45	68.77	2.67	1.07	2.52



	Levels of End Semester Examination					
Level 1	Level 1 Below 40 % of students scoring more than average marks					
Level 2 40-59.99 % of students scored more than average marks						
Level 3	Level 3 60 % and above students scoring more than average marks					
	Levels of Continuous Internal Assessment					
Level 1	Below 40 % of students scoring more than average marks					
Level 2	Level 2 40-59.99 % of students scoring more than average marks					
Level 3	60 % and above students scoring more than average marks					

Average Attainment by Direct Method	Average Attainment by Indirect Method	70% of Average Attainment by direct method	30 % of Average Attainment by indirect method	Average	Attainment Level
2.52	3	1.76	0.9	2.66	5

Program Outcome Level	Target Attainment	
Level 1	0.5 - 1.0	
Level 2	1.0 - 1.5	(HA
Level 3	1.5 - 2.0	NV B
Level 4	2.0 - 2.5	AR
Level 5	2.5 - 3.0	



Anekant Education Society's Tuljaram Chaturchand College of Arts,Science & Commerce,Baramati (Autonomous) Course and Program Outcome Attainment

Department of Geography

Under Graduate Program : B.A.Geography

Attainment of Course Outcomes (Direct Attainment) for Academic Year 2021 - 2022

Sem	Course Code	Course Title	Total No.of Students	% of Students above 60 % in ESE	Level of Attainment ESE		% of Students above 60 % in CIA		40 % Attainment Level in CIA exam (II)	Attain ment of Course (I+II)
V	GEOGEN3501	GEOGRAPHY OF TOURISM-I	64	75	3	1.8	67.19	3	1.2	3
	GEOSPL3502	PHYSICAL GEOGRAPHY OF INDIA	24	41.67	2	1.2	58.33	2	0.8	2
	GEOSPL3503	PRACTICAL IN MAP READING AND MAP MAKING	24	54.17	2	1.2	45.83	2	0.8	2
VI	GEOGEN3601	GEOGRAPHY OF TOURISM-II	65	63.08	3	1.8	76.92	3	1.2	3
	GEOSPL3602	HUMAN GEOGRAPHY OF INDIA	25	64	3	1.8	72	3	1.2	3
	GEOSPL3603	PRACTICAL IN STATISTICAL TECHNIQUES	25	36	1	0.6	64	3	1.2	1.8
		Total	227	333.92	14	8.4	384.27	16	6.4	14.8
		Average	37.83	55.65	2.33	1.4	64.04	2.67	1.07	2.47



Where: ESE: End Semester Examination; CIA: Continuous Internal Assessment,

	Levels of End Semester Examination					
Level 1	Level 1 Below 40 % of students scoring more than average marks					
Level 2	Level 2 40-59.99 % of students scored more than average marks					
Level 3	Level 3 60 % and above students scoring more than average marks					
	Levels of Continuous Internal Assessment					
Level 1	Below 40 % of students scoring more than average marks					
Level 2	Level 2 40-59.99 % of students scoring more than average marks					
Level 3	60 % and above students scoring more than average marks					

Average Attainment by Direct Method	Average Attainment by Indirect Method	70% of Average Attainment by direct method	30 % of Average Attainment by indirect method	Average	Attainment Level
2.47	3	1.73	0.9	2.63	5

Program Outcome Level	Target Attainment
Level 1	0.5 - 1.0
Level 2	1.0 - 1.5
Level 3	1.5 - 2.0
Level 4	2.0 - 2.5
Level 5	2.5 - 3.0



Anekant Education Society's Tuljaram Chaturchand College of Arts,Science & Commerce,Baramati (Autonomous) Course and Program Outcome Attainment Department of Hindi

Under Graduate Program : B.A.Hindi

Attainment of Course Outcomes (Direct Attainment) for Academic Year 2021 - 2022

Sem	Course Code	Course Title	Total No.of Students	% of Students above 60 % in ESE	Level of Attainment ESE	Level in	% of Students above 60 % in CIA	Level of Attain ment CIA	40 % Attainment Level in CIA exam (II)	Attain ment of Course (I+II)
V	HINGEN3501	HINDI SAMANYA	28	75	3	1.8	96.43	3	1.2	3
	HINSPL3502	HINDI SAHITYA KA ITIHAS	8	62.5	3	1.8	100	3	1.2	3
	HINSPL3503	HINDI BHASHA KA VIKAS	8	87.5	3	1.8	100	3	1.2	3
VI	HINGEN3601	HINDI SAMANYA	28	25	1	0.6	78.57	3	1.2	1.8
HINS	SPL3602	HINDI SAHITYA KA ITIHAS	8	78.5	3	1.8	100	3	1.2	3
HINS	SPL3603	HINDI BHASHA KA VIKAS	8	37.5	1	0.6	87.5	3	1.2	1.8
		Total	88	287.5	11	6.6	562.5	18	7.2	13.8
		Average	14.67	47.92	1.83	1.1	93.75	3	1.2	2.3



Where: ESE: End Semester Examination; CIA: Continuous Internal Assessment,

	Levels of End Semester Examination					
Level 1	Level 1 Below 40 % of students scoring more than average marks					
Level 2 40-59.99 % of students scored more than average marks						
Level 3	Level 3 60 % and above students scoring more than average marks					
	Levels of Continuous Internal Assessment					
Level 1	Below 40 % of students scoring more than average marks					
Level 2	Level 2 40-59.99 % of students scoring more than average marks					
Level 3	60 % and above students scoring more than average marks					

Average Attainment by Direct Method	Average Attainment by Indirect Method	70% of Average Attainment by direct method	30 % of Average Attainment by indirect method	Average	Attainment Level
2.3	3	1.61	0.9	2.51	5

Program Outcome Level	Target Attainment	
Level 1	0.5 - 1.0	
Level 2	1.0 - 1.5	CHATURC
Level 3	1.5 - 2.0	BARAM
Level 4	2.0 - 2.5	413 10
Level 5	2.5 - 3.0	3 * PUN

0

Anekant Education Society's Tuljaram Chaturchand College of Arts,Science & Commerce,Baramati (Autonomous) Course and Program Outcome Attainment

Department of History

Under Graduate Program : B.A. History

Attainment of Course Outcomes (Direct Attainment) for Academic Year 2021 - 2022

Sem	Course Code	Course Title	Total No.of Students	% of Students above 60 % in ESE	Level of Attainment ESE	60 % Attainment Level in endîterm exam (I)	% of Students above 60 % in CIA	Level of Attain ment CIA	40 % Attainment Level in CIA exam (II)	Attain ment of Course (I+II)
v	HISGEN3501	HISTORY OF THE WORLD IN 20TH CENTURY (1914-1992) PART I	54	85.19	3	1.8	85.19	3	1.2	3
	HISSPL3502	INTRODUCTION TO HISTORY PART I	14	35.71	1	0.6	71.43	3	1.2	1.8
	HISSPL3503	HISTORY OF ASIA IN 20TH CENTURY (1914-1992) PART I	14	78.57	3	1.8	78.57	3	1.2	3
VI	HISGEN3601	HISTORY OF THE WORLD IN 20TH CENTURY (1914-1992) PART II	54	24.07	1	0.6	81.48	3	1.2	1.8
	HISSPL3602	INTRODUCTION TO HISTORY PART II	14	21.43	1	0.6	64.29	3	1.2	1.8
	HISSPL3603	HISTORY OF ASIA IN 20TH CENTURY (1914-1992) PART II	14	28.57	1	0.6	71.43	3	1.2	1.8
		Total	164	273.54	10	6	452.39	18	7.2	13.2
		Average	27.33	45.59	1.67	1	75.4	3	1.2	2.2



Where: ESE: End Semester Examination; CIA: Continuous Internal Assessment,

	Levels of End Semester Examination					
Level 1	Level 1 Below 40 % of students scoring more than average marks					
Level 2	Level 2 40-59.99 % of students scored more than average marks					
Level 3	Level 3 60 % and above students scoring more than average marks					
	Levels of Continuous Internal Assessment					
Level 1	Below 40 % of students scoring more than average marks					
Level 2	Level 2 40-59.99 % of students scoring more than average marks					
Level 3	60 % and above students scoring more than average marks					

Average Attainment by Direct Method	Average Attainment by Indirect Method	70% of Average Attainment by direct method	30 % of Average Attainment by indirect method	Average	Attainment Level
2.2	3	1.54	0.9	2.44	4

Program Outcome Level	Target Attainment
Level 1	0.5 - 1.0
Level 2	1.0 - 1.5
Level 3	1.5 - 2.0
Level 4	2.0 - 2.5
Level 5	2.5 - 3.0



Anekant Education Society's Tuljaram Chaturchand College of Arts,Science & Commerce,Baramati (Autonomous) Course and Program Outcome Attainment Department of Logic

Under Graduate Program : B.A.Logic

Attainment of Course Outcomes (Direct Attainment) for Academic Year 2021 - 2022

Sem	Course Code	Course Title		% of Students above 60 % in ESE	Level of Attainment ESE	Level in	% of Students above 60 % in CIA	ment	40 % Attainment Level in CIA exam (II)	Attain ment of Course (I+II)
V	LOGGEN3501	LOGIC: METHODOLOGY OF SOCIAL SCIENCE	25	80	3	1.8	80	3	1.2	3
VI	LOGGEN3601	LOGIC: METHODOLOGY OF SOCIAL SCIENCE	25	40	2	1.2	96	3	1.2	2.4
		Total	50	120	5	3	176	6	2.4	5.4
		Average	25	60	2.5	1.5	88	3	1.2	2.7



Where: ESE: End Semester Examination; CIA: Continuous Internal Assessment,

	Levels of End Semester Examination					
Level 1	Level 1 Below 40 % of students scoring more than average marks					
Level 2	Level 2 40-59.99 % of students scored more than average marks					
Level 3	Level 3 60 % and above students scoring more than average marks					
	Levels of Continuous Internal Assessment					
Level 1	Below 40 % of students scoring more than average marks					
Level 2	Level 2 40-59.99 % of students scoring more than average marks					
Level 3	60 % and above students scoring more than average marks					

Average Attainment by Direct Method	Average Attainment by Indirect Method	70% of Average Attainment by direct method	30 % of Average Attainment by indirect method	Average	Attainment Level
2.7	3	1.89	0.9	2.79	5

Program Outcome Level	Target Attainment	
Level 1	0.5 - 1.0	
Level 2	1.0 - 1.5	CHATURCA
Level 3	1.5 - 2.0	BARAMA
Level 4	2.0 - 2.5	413 10
Level 5	2.5 - 3.0	2 * PUN

Anekant Education Society's Tuljaram Chaturchand College of Arts,Science & Commerce,Baramati (Autonomous) Course and Program Outcome Attainment Department of Marathi

Under Graduate Program : B.A.Marathi

Attainment of Course Outcomes (Direct Attainment) for Academic Year 2021 - 2022

Sem	Course Code	Course Title	Total No.of Students	% of Students above 60 % in ESE	Level of Attainment ESE	60 % Attainment Level in end⊪term exam (I)	% of Students above 60 % in CIA	Level of Attain ment CIA	40 % Attainment Level in CIA exam (II)	Attain ment of Course (I+II)
V	MARGEN3501	ADHUNIK MARATHI SAHITYA PRAKARANCHA ABHYAS	58	70.69	3	1.8	43.1	2	0.8	2.6
	MARSPL3502	SAHITYAVICHAR	7	42.86	2	1.2	85.71	3	1.2	2.4
	MARSPL3503	MARATHICHA BHASHIK ABHYAS (ETIHASIK)	7				85.71	3	1.2	1.2
VI	MARGEN3601	ADHUNIK MARATHI SAHITYA PRAKARANCHA ABHYAS	58	25.86	1	0.6	89.66	3	1.2	1.8
	MARSPL3602	SAHITYAVICHAR	7	28.57	1	0.6	71.43	3	1.2	1.8
	MARSPL3603	MARATHICHA BHASHIK ABHYAS (ETIHASIK)	7	28.57	1	0.6	28.57	1	0.4	1
		Total	144	196.55	8	4.8	404.18	15	6	10.8
		Average	24	32.76	1.33	0.8	67.36	2.5	1	1.8



Where: ESE: End Semester Examination; CIA: Continuous Internal Assessment,

	Levels of End Semester Examination					
Level 1	Level 1 Below 40 % of students scoring more than average marks					
Level 2	Level 2 40-59.99 % of students scored more than average marks					
Level 3	Level 3 60 % and above students scoring more than average marks					
	Levels of Continuous Internal Assessment					
Level 1	Below 40 % of students scoring more than average marks					
Level 2	Level 2 40-59.99 % of students scoring more than average marks					
Level 3	60 % and above students scoring more than average marks					

Average Attainment by Direct Method	Average Attainment by Indirect Method	70% of Average Attainment by direct method	30 % of Average Attainment by indirect method	Average	Attainment Level
1.8	3	1.26	0.9	2.16	4

Program Outcome Level	Target Attainment	
Level 1	0.5 - 1.0	
Level 2	1.0 - 1.5	CHAT
Level 3	1.5 - 2.0	R BA
Level 4	2.0 - 2.5	AR
Level 5	2.5 - 3.0	21



Anekant Education Society's



Course and Program Outcome Attainment

Department of Mathematics

Under Graduate Program : B.Sc.Mathematics

Attainment of Course Outcomes (Direct Attainment) for Academic Year 2021 - 2022

Sem	Course Code	Course Title	Total No.of Students	% of Students above 60 % in ESE	Level of Attainment ESE	60 % Attainment Level in endīterm exam (I)	% of Students above 60 % in CIA	Level of Attain ment CIA	40 % Attainment Level in CIA exam (II)	Attain ment of Course (I+II)
V	MAT3501	METRIC SPACES	15	40	2	1.2	33.33	1	0.4	1.6
	MAT3502	REAL ANALYSIS I	15	66.67	3	1.8	100	3	1.2	3
	MAT3503	GROUP THEORY	15	46.67	2	1.2	100	3	1.2	2.4
	MAT3504	ORDINARY DIFFERENTIAL EQUATION	15	66.67	3	1.8	100	3	1.2	3
	MAT3505	OPERATION RESEARCH	15	100	3	1.8	100	3	1.2	3
	MAT3506	NUMBER THEORY	15	53.33	2	1.2	46.67	2	0.8	2
	MAT3507	MATHEMATICS PRACTICAL - I	15	100	3	1.8	66.67	3	1.2	3
	MAT3508	MATHEMATICS PRACTICAL – II	15	80	3	1.8	40	2	0.8	2.6
	MAT3509	MATHEMATICS PRACTICAL - III	15	100	3	1.8	100	3	1.2	3
VI	MAT3601	COMPLEX ANALYSIS	15	46.67	2	1.2	100	3	1.2	2.4
	MAT3602	REAL ANALYSIS II	15	20	1	0.6	100	3	1.2	1.8
	MAT3603	RING THEORY	15	20	1	0.6	93.33	3	1.2	1.8
	MAT3604	PARTIAL DIFFERENTIAL EQUATION	15	40	2	1.2	86.67	3	1.2	2.4
	MAT3605	OPTIMIZATION TECHNIQUES	15	33.33	1	0.6	100	3	1.2	1.8
	MAT3606	LEBESGUE INTEGRATION	15	33.33	1	0.6	100	3	1.2	1.8
	MAT3607	MATHEMATICS PRACTICAL - I	15	53.33	2	1.2	100	3	1.2	2.4
	MAT3608	MATHEMATICS PRACTICAL – II	15	73.33	3	1.8	93.33	3	1.2	3
	MAT3609	PROJECT	15	100	3	1.8	100	3	1.2	3



Total	270	1073.33	40	24	1560	50	20	44
Average	15	59.63	2.22	1.33	86.67	2.78	1.11	2.44



	Levels of End Semester Examination				
Level 1	Below 40 % of students scoring more than average marks				
Level 2	Level 2 40-59.99 % of students scored more than average marks				
Level 3	Level 3 60 % and above students scoring more than average marks				
	Levels of Continuous Internal Assessment				
Level 1	Below 40 % of students scoring more than average marks				
Level 2	40-59.99 % of students scoring more than average marks				
Level 3	60 % and above students scoring more than average marks				

Average Attainment by Direct Method	Average Attainment by Indirect Method	70% of Average Attainment by direct method	30 % of Average Attainment by indirect method	Average	Attainment Level
2.44	3	1.71	0.9	2.61	5

Program Outcome Level	Target Attainment	
Level 1	0.5 - 1.0	
Level 2	1.0 - 1.5	HA
Level 3	1.5 - 2.0	NV B
Level 4	2.0 - 2.5	AR
Level 5	2.5 - 3.0	



Anekant Education Society's

Tuljaram Chaturchand College of Arts, Science & Commerce, Baramati (Autonomous)


Course and Program Outcome Attainment

Department of Microbiology

Under Graduate Program : B.Sc.Microbiology

Attainment of Course Outcomes (Direct Attainment) for Academic Year 2021 - 2022

Sem	Course Code	Course Title	Total No.of Students	% of Students above 60 % in ESE	Level of Attainment ESE	60 % Attainment Level in endïterm exam (I)	% of Students above 60 % in CIA	Level of Attain ment CIA	40 % Attainment Level in CIA exam (II)	Attain ment of Course (I+II)
V	MICRO3501	MEDICAL MICROBIOLOGY-I	43	100	3	1.8	100	3	1.2	3
	MICRO3502	GENETICS AND MOLECULAR BIOLOGY- I	43	72.09	3	1.8	100	3	1.2	3
	MICRO3503	ENZYMOLOGY	43	100	3	1.8	100	3	1.2	3
	MICRO3504	IMMUNOLOGY – I	43	100	3	1.8	93.02	3	1.2	3
	MICRO3505	FERMENTATION TECHNOLOGY-I	43	88.37	3	1.8	100	3	1.2	3
	MICRO3506	FOOD AND DAIRY MICROBIOLOGY	43	100	3	1.8	100	3	1.2	3
	MICRO3507	MICROBIOLOGY PRACTICAL - I	43	32.56	1	0.6	100	3	1.2	1.8
	MICRO3508	MICROBIOLOGY PRACTICAL - II	43	39.53	1	0.6	100	3	1.2	1.8
	MICRO3509	MICROBIOLOGY PRACTICAL - III	43	41.86	2	1.2	100	3	1.2	2.4
VI	MICRO3601	MEDICAL MICROBIOLOGY-II	43	55.81	2	1.2	100	3	1.2	2.4
	MICRO3602	GENETICS AND MOLECULAR BIOLOGY- II	43	67.44	3	1.8	100	3	1.2	3
	MICRO3603	METABOLISM	43	37.21	1	0.6	100	3	1.2	1.8
	MICRO3604	IMMUNOLOGY – II	43	9.3	1	0.6	100	3	1.2	1.8
	MICRO3605	FERMENTATION TECHNOLOGY-II	43	30.23	1	0.6	100	3	1.2	1.8
	MICRO3606	AGRICULTURAL AND ENVIRONMENTAL MICROBIOLOGY	43	30.23	1	0.6	62.79	3	1.2	1.8
	MICRO3607	MICROBIOLOGY PRACTICAL - IV	43	100	3	1.8	100	3	1.2	3
	MICRO3608	MICROBIOLOGY PRACTICAL - V	43	100	3	1.8	100	3	1.2	3
	MICRO3609	PROJECT	43	100	3	1.8	100	3	1.2	3



Total	774	1204.63	40	24	1755.81	54	21.6	45.6
Average	43	66.92	2.22	1.33	97.54	3	1.2	2.53



	Levels of End Semester Examination				
Level 1	Below 40 % of students scoring more than average marks				
Level 2	Level 2 40-59.99 % of students scored more than average marks				
Level 3	Level 3 60 % and above students scoring more than average marks				
	Levels of Continuous Internal Assessment				
Level 1	Below 40 % of students scoring more than average marks				
Level 2	40-59.99 % of students scoring more than average marks				
Level 3	60 % and above students scoring more than average marks				

Average Attainment by Direct Method	Average Attainment by Indirect Method	70% of Average Attainment by direct method	30 % of Average Attainment by indirect method	Average	Attainment Level
2.53	3	1.77	0.9	2.67	5

Program Outcome Level	Target Attainment	
Level 1	0.5 - 1.0	
Level 2	1.0 - 1.5	HA
Level 3	1.5 - 2.0	NV B
Level 4	2.0 - 2.5	B
Level 5	2.5 - 3.0	



Anekant Education Society's



Course and Program Outcome Attainment

Department of Physics

Under Graduate Program : B.Sc.Physics

Attainment of Course Outcomes (Direct Attainment) for Academic Year 2021 - 2022

Sem	Course Code	Course Title	Total No.of Students	% of Students above 60 % in ESE	Level of Attainment ESE	60 % Attainment Level in endîterm exam (I)	% of Students above 60 % in CIA	Level of Attain ment CIA	40 % Attainment Level in CIA exam (II)	Attain ment of Course (I+II)
۷	PHY3501	MATHEMATICAL METHODS OF PHYSICS-II	22	100	3	1.8	95.45	3	1.2	3
	PHY3502	CLASSICAL MECHANICS	22	95.45	3	1.8	90.91	3	1.2	3
	PHY3503	OPTICS	22	95.45	3	1.8	100	3	1.2	3
	PHY3504	SOLID STATE PHYSICS	22	95.45	3	1.8	95.45	3	1.2	3
	PHY3505	ATOMIC AND MOLECULAR PHYSICS	22	100	3	1.8	100	3	1.2	3
	PHY3507	PHYSICS PRACTICAL -I	22	100	3	1.8	100	3	1.2	3
	PHY3508	PHYSICS PRACTICAL -II	22	95.45	3	1.8	100	3	1.2	3
	PHY3509	PHYSICS PROJECT -I	22	100	3	1.8	100	3	1.2	3
VI	PHY3601	ELECTRODYNAMICS	22	50	2	1.2	95.45	3	1.2	2.4
	PHY3602	QUANTUM MECHANICS	22	36.36	1	0.6	95.45	3	1.2	1.8
	PHY3603	STATISTICAL PHYSICS	22	40.91	2	1.2	81.82	3	1.2	2.4
	PHY3604	NUCLEAR PHYSICS	22	45.45	2	1.2	63.64	3	1.2	2.4
	PHY3605(A)	ELECTRONICS II	15	46.67	2	1.2	60	3	1.2	2.4
	PHY3605(B)	ADVANCED ELECTRONICS	7	28.57	1	0.6	57.14	2	0.8	1.4
	PHY3606	PHYSICS OF NANOMATERIALS	22	36.36	1	0.6	77.27	3	1.2	1.8
	PHY3607	PHYSICS PRACTICAL -III	22	100	3	1.8	100	3	1.2	3
	PHY3608	PHYSICS PRACTICAL -IV	22	59.09	2	1.2	40.91	2	0.8	2
	PHY3609	PHYSICS PROJECT - II	22	90.91	3	1.8	95.45	3	1.2	3



Total	374	1316.12	43	25.8	1548.94	52	20.8	46.6
Average	20.78	73.12	2.39	1.43	86.05	2.89	1.16	2.59



	Levels of End Semester Examination						
Level 1	Below 40 % of students scoring more than average marks						
Level 2	Level 2 40-59.99 % of students scored more than average marks						
Level 3	Level 3 60 % and above students scoring more than average marks						
	Levels of Continuous Internal Assessment						
Level 1	Below 40 % of students scoring more than average marks						
Level 2	40-59.99 % of students scoring more than average marks						
Level 3	60 % and above students scoring more than average marks						

Average Attainment by Direct Method	Average Attainment by Indirect Method	70% of Average Attainment by direct method	30 % of Average Attainment by indirect method	Average	Attainment Level
2.59	3	1.81	0.9	2.71	5

Program Outcome Level	Target Attainment	
Level 1	0.5 - 1.0	
Level 2	1.0 - 1.5	CHATURC
Level 3	1.5 - 2.0	BARAM
Level 4	2.0 - 2.5	413 10
Level 5	2.5 - 3.0	3 * PUN

0

Anekant Education Society's Tuljaram Chaturchand College of Arts,Science & Commerce,Baramati (Autonomous) Course and Program Outcome Attainment

Department of Politics

Under Graduate Program : B.A.Politics

Attainment of Course Outcomes (Direct Attainment) for Academic Year 2021 - 2022

Sem	Course Code	Course Title	Total No.of Students	% of Students above 60 % in ESE	Level of Attainment ESE		% of Students above 60 % in CIA		40 % Attainment Level in CIA exam (II)	Attain ment of Course (I+II)
v	POLGEN3501	POLITICAL IDEOLOGIES	90	76.67	3	1.8	57.78	2	0.8	2.6
	POLSPL3502	PUBLIC ADMINISTRATION	41	75.61	3	1.8	51.22	2	0.8	2.6
	POLSPL3503	INTERNATIONAL POLITICS	41	53.66	2	1.2	34.15	1	0.4	1.6
VI	POLGEN 3601	POLITICAL IDEOLOGIES	91	28.57	1	0.6	84.62	3	1.2	1.8
	POLSPL 3602	PUBLIC ADMINISTRATION	41	17.07	1	0.6	75.61	3	1.2	1.8
	POLSPL 3603	INTERNATIONAL POLITICS	41	17.07	1	0.6	85.37	3	1.2	1.8
		Total	345	268.65	11	6.6	388.75	14	5.6	12.2
		Average	57.5	44.78	1.83	1.1	64.79	2.33	0.93	2.03



Where: ESE: End Semester Examination; CIA: Continuous Internal Assessment,

	Levels of End Semester Examination						
Level 1	Below 40 % of students scoring more than average marks						
Level 2	Level 2 40-59.99 % of students scored more than average marks						
Level 3	Level 3 60 % and above students scoring more than average marks						
	Levels of Continuous Internal Assessment						
Level 1	Below 40 % of students scoring more than average marks						
Level 2	40-59.99 % of students scoring more than average marks						
Level 3	60 % and above students scoring more than average marks						

Average Attainment by Direct Method	Average Attainment by Indirect Method	70% of Average Attainment by direct method	30 % of Average Attainment by indirect method	Average	Attainment Level
2.03	3	1.42	0.9	2.32	4

Program Outcome Level	Target Attainment	
Level 1	0.5 - 1.0	
Level 2	1.0 - 1.5	CHATURCA
Level 3	1.5 - 2.0	BARAMA
Level 4	2.0 - 2.5	413 10
Level 5	2.5 - 3.0	2 * PUN

Anekant Education Society's Tuljaram Chaturchand College of Arts,Science & Commerce,Baramati (Autonomous) Course and Program Outcome Attainment

Department of Psychology

Under Graduate Program : B.A.Psychology

Attainment of Course Outcomes (Direct Attainment) for Academic Year 2021 - 2022

Sem	Course Code	Course Title	Total No.of Students	% of Students above 60 % in ESE	Level of Attainment ESE		% of Students above 60 % in CIA		40 % Attainment Level in CIA exam (II)	Attain ment of Course (I+II)
V	PSYGEN3501(ORGANIZATIONAL PSYCHOLOGY	23	78.26	3	1.8	91.3	3	1.2	3
	PSYSPL3502	PSYCHOLOGICAL REASEARCH	5	60	3	1.8	100	3	1.2	3
	PSYSPL3503	PSYCHOLOGY PRACTICAL: TEST	5	100	3	1.8	100	3	1.2	3
VI	PSYGEN3601(ORGANIZATIONAL PSYCHOLOGY	23	8.7	1	0.6	56.52	2	0.8	1.4
	PSYSPL3602	EXPERIMENTAL PSYCHOLOGY	5	80	3	1.8	100	3	1.2	3
	PSYSPL3603	PSYCHOLOGY PRACTICAL: EXPERIMENTS	5	60	3	1.8	100	3	1.2	3
		Total	66	386.96	16	9.6	547.82	17	6.8	16.4
		Average	11	64.49	2.67	1.6	91.3	2.83	1.13	2.73



Where: ESE: End Semester Examination; CIA: Continuous Internal Assessment,

	Levels of End Semester Examination						
Level 1	Below 40 % of students scoring more than average marks						
Level 2	Level 2 40-59.99 % of students scored more than average marks						
Level 3	Level 3 60 % and above students scoring more than average marks						
	Levels of Continuous Internal Assessment						
Level 1	Below 40 % of students scoring more than average marks						
Level 2	40-59.99 % of students scoring more than average marks						
Level 3	60 % and above students scoring more than average marks						

Average Attainment by Direct Method	Average Attainment by Indirect Method	70% of Average Attainment by direct method	30 % of Average Attainment by indirect method	Average	Attainment Level
2.73	3	1.91	0.9	2.81	5

Program Outcome Level	Target Attainment	
Level 1	0.5 - 1.0	
Level 2	1.0 - 1.5	CHAT
Level 3	1.5 - 2.0	R BA
Level 4	2.0 - 2.5	AR
Level 5	2.5 - 3.0	21



Jaglap Principal Tuljaram Chaturchand College Baramati