

Tuljaram Chaturchand College of Arts, Science & Commerce, Baramati (Autonomous) Course and Program Outcome Attainment

Department of BBA

Under Graduate Program: BBA

| Sem | Course Code | Course Title | Total No.of Students | % of Students above 60 % in ESE | Level of Attainment ESE | 60 % Attainment Level in end⊪term exam (I) | % of Students above 60 % in CIA | Level of Attain ment CIA | 40 % Attainment Level in CIA exam (II) | Attain ment of Course (I+II) |
|-----|----------------|--|-------------------------|---|-------------------------------|--|--|-----------------------------------|--|---------------------------------------|
| V | BBA3501 | SUPPLY CHAIN LOGISTIC MANAGEMENT | 71 | 59.15 | 2 | 1.2 | 97.18 | 3 | 1.2 | 2.4 |
| | BBA3502 | ENTREPRENEURSHIP DEVELOPMENT | 71 | 52.11 | 2 | 1.2 | 78.87 | 3 | 1.2 | 2.4 |
| | BBA3503 | BUSINESS LAW | 71 | 16.9 | 1 | 0.6 | 76.06 | 3 | 1.2 | 1.8 |
| | BBA3504 | RESEARCH METHODOLOGY | 71 | 69.01 | 3 | 1.8 | 98.59 | 3 | 1.2 | 3 |
| | BBA3505(A) | HUMAN RESOURCE MANAGEMENT-I | 20 | 65 | 3 | 1.8 | 80 | 3 | 1.2 | 3 |
| | BBA3505(B) | FINANCIAL MANAGEMENT-I | 33 | 42.42 | 2 | 1.2 | 96.97 | 3 | 1.2 | 2.4 |
| | BBA3505(C) | MARKETING MANAGEMENT-I | 18 | 61.11 | 3 | 1.8 | 100 | 3 | 1.2 | 3 |
| | BBA3506(A) | HUMAN RESOURCE MANAGEMENT-II | 20 | 45 | 2 | 1.2 | 95 | 3 | 1.2 | 2.4 |
| | BBA3506(B) | FINANCIAL MANAGEMENT-II | 33 | 63.64 | 3 | 1.8 | 96.97 | 3 | 1.2 | 3 |
| | BBA3506(C) | MARKETING MANAGEMENT-II | 18 | 50 | 2 | 1.2 | 55.56 | 2 | 0.8 | 2 |
| | BBA3507(A) | HUMAN RESOURCE MANAGEMENT PROJECT | 20 | 100 | 3 | 1.8 | NA | NA | NA | 1.8 |
| | BBA3507(B) | FINANCE PROJECT | 33 | 100 | 3 | 1.8 | NA | NA | NA | 1.8 |
| | BBA3507(C) | MARKETING PROJECT | 18 | 94.44 | 3 | 1.8 | NA | NA | NA | 1.8 |
| VI | BBA3601 | BUSINESS PLANNING AND PROJECT MANAGEMENT | 71 | 49.3 | 2 | 1.2 | 95.77 | 3 | 1.2 | 2.4 |
| | BBA3602 | MANAGEMENT CONTROL SYSTEM | 71 | 57.75 | 2 | 1.2 | 67.61 | 3 | 1.2 | 2.4 |
| | BBA3603 | E- BUSINESS | 71 | 42.25 | 2 | 1.2 | 84.51 | 3 | 1.2 | 2.4 |
| | BBA3604 | BUSINESS ANALYTICS | 71 | 78.87 | 3 | 1.8 | 98.59 | 3 | 1.2 | 3 |
| | BBA3605(A) | HUMAN RESOURCE MANAGEMENT-I | 20 | 15 | 1 | 0.6 | 80 | 3 | 1.2 | 1.8 |
| | BBA3605(B) | FINANCIAL MANAGEMENT-I | 33 | 75.76 | 3 | 1.8 | 100 | 3 | 1.2 | 3 |
| | | | | | | | | | | |

| VI | BBA3605(C) | MARKETING MANAGEMENT-I | 18 | 50 | 2 | 1.2 | 94.44 | 3 | 1.2 | 2.4 |
|----|------------|-----------------------------------|-------|---------|------|------|--------|------|------|------|
| | BBA3606(A) | HUMAN RESOURCE MANAGEMENT-II | 20 | 15 | 1 | 0.6 | 80 | 3 | 1.2 | 1.8 |
| | BBA3606(B) | FINANCIAL MANAGEMENT-II | 33 | 93.94 | 3 | 1.8 | 72.73 | 3 | 1.2 | 3 |
| | BBA3606(C) | MARKETING MANAGEMENT-II | 18 | 72.22 | 3 | 1.8 | 50 | 2 | 0.8 | 2.6 |
| | BBA3607(A) | HUMAN RESOURCE MANAGEMENT PROJECT | 20 | 100 | 3 | 1.8 | NA | NA | NA | 1.8 |
| | BBA3607(B) | FINANCIAL PROJECT | 33 | 100 | 3 | 1.8 | NA | NA | NA | 1.8 |
| | BBA3607(C) | MARKETING PROJECT | 18 | 94.44 | 3 | 1.8 | NA | NA | NA | 1.8 |
| | | Total | 994 | 1663.31 | 63 | 37.8 | 698.85 | 58 | 23.2 | 61 |
| | | Average | 38.23 | 63.97 | 2.42 | 1.45 | 65.34 | 2.23 | 0.89 | 2.35 |



| | Levels of End Semester Examination | | | | | |
|---------|---|--|--|--|--|--|
| Level 1 | Below 40 % of students scoring more than average marks | | | | | |
| Level 2 | 40-59.99 % of students scored more than average marks | | | | | |
| Level 3 | 60 % and above students scoring more than average marks | | | | | |
| | Levels of Continuous Internal Assessment | | | | | |
| Level 1 | Below 40 % of students scoring more than average marks | | | | | |
| Level 2 | 40-59.99 % of students scoring more than average marks | | | | | |
| Level 3 | 60 % and above students scoring more than average marks | | | | | |

| Average Attainment by Direct Method | Average Attainment by Indirect Method | 70% of Average Attainment by direct method | 30 % of Average Attainment by indirect method | Average | Attainment Level |
|---|---|---|---|---------|------------------|
| 2.35 | 3 | 1.64 | 0.9 | 2.54 | 5 |

| Program Outcome Level | Target Attainment |
|--------------------------|----------------------|
| Level 1 | 0.5 - 1.0 |
| Level 2 | 1.0 - 1.5 |
| Level 3 | 1.5 - 2.0 |
| Level 4 | 2.0 - 2.5 |
| Level 5 | 2.5 - 3.0 |



Tuljaram Chaturchand College of Arts, Science & Commerce, Baramati (Autonomous) Course and Program Outcome Attainment

Department of BCA

Under Graduate Program: BCA


Attainment of Course Outcomes (Direct Attainment) for Academic Year 2022 - 2023

| Sem | Course Code | Course Title | Total No.of Students | % of Students above 60 % in ESE | Level of Attainment ESE | 60 % Attainment Level in endliterm exam (I) | % of Students above 60 % in CIA | Level of Attain ment CIA | 40 % Attainment Level in CIA exam (II) | Attain ment of Course (I+II) |
|-----|----------------|---------------------------------|-------------------------|---|-------------------------------|---|--|-----------------------------------|--|---------------------------------------|
| ٧ | BCA3501 | ANDROID APPLICATION PROGRAMMING | 73 | 9.59 | 1 | 0.6 | 57.53 | 2 | 0.8 | 1.4 |
| | BCA3502 | .NET PROGRAMMING | 73 | 9.59 | 1 | 0.6 | 94.52 | 3 | 1.2 | 1.8 |
| | BCA3503(A) | CLOUD COMPUTING | 73 | 2.74 | 1 | 0.6 | 42.47 | 2 | 0.8 | 1.4 |
| | BCA3504(B) | MACHINE LEARNING | 73 | 9.59 | 1 | 0.6 | 91.78 | 3 | 1.2 | 1.8 |
| | BCA3505 | PROJECT | 73 | 100 | 3 | 1.8 | NA | NA | NA | 1.8 |
| | BCA3506 | PRACTICAL-I | 73 | 71.23 | 3 | 1.8 | 57.53 | 2 | 0.8 | 2.6 |
| | BCA3507 | PRACTICAL – II | 73 | 76.71 | 3 | 1.8 | 50.68 | 2 | 0.8 | 2.6 |
| | BCA3508 | PRACTICAL-III | 73 | 75.34 | 3 | 1.8 | 87.67 | 3 | 1.2 | 3 |
| VI | BCA3601 | DATA ANALYTICS USING PYTHON | 73 | 5.48 | 1 | 0.6 | 86.3 | 3 | 1.2 | 1.8 |
| | BCA3602 | NOSQL DATABASES | 73 | 20.55 | 1 | 0.6 | 89.04 | 3 | 1.2 | 1.8 |
| | BCA3603(A) | BIG DATA | 73 | 15.07 | 1 | 0.6 | 80.82 | 3 | 1.2 | 1.8 |
| | BCA3604(A) | DATA MINING | 73 | 23.29 | 1 | 0.6 | 54.79 | 2 | 0.8 | 1.4 |
| | BCA3605 | PROJECT | 73 | 98.63 | 3 | 1.8 | NA | NA | NA | 1.8 |
| | BCA3606 | PRACTICAL - I | 73 | 95.89 | 3 | 1.8 | 91.78 | 3 | 1.2 | 3 |
| | BCA3607 | PRACTICAL – II | 73 | 82.19 | 3 | 1.8 | 80.82 | 3 | 1.2 | 3 |
| | | Total | 1095 | 695.89 | 29 | 17.4 | 965.73 | 34 | 13.6 | 31 |
| | | Average | 73 | 46.39 | 1.93 | 1.16 | 64.38 | 2.27 | 0.91 | 2.07 |

| | Levels of End Semester Examination | | | | | |
|---------|--|--|--|--|--|--|
| Level 1 | I 1 Below 40 % of students scoring more than average marks | | | | | |
| Level 2 | 40-59.99 % of students scored more than average marks | | | | | |
| Level 3 | 60 % and above students scoring more than average marks | | | | | |
| | Levels of Continuous Internal Assessment | | | | | |
| Level 1 | Below 40 % of students scoring more than average marks | | | | | |
| Level 2 | 40-59.99 % of students scoring more than average marks | | | | | |
| Level 3 | 60 % and above students scoring more than average marks | | | | | |

| Average Attainment by Direct Method | Average Attainment by Indirect Method | 70% of Average Attainment by direct method | 30 % of Average Attainment by indirect method | Average | Attainment Level |
|---|---|---|---|---------|------------------|
| 2.07 | 3 | 1.45 | 0.9 | 2.35 | 4 |

| Program Outcome Level | Target Attainment |
|--------------------------|----------------------|
| Level 1 | 0.5 - 1.0 |
| Level 2 | 1.0 - 1.5 |
| Level 3 | 1.5 - 2.0 |
| Level 4 | 2.0 - 2.5 |
| Level 5 | 2.5 - 3.0 |



Tuljaram Chaturchand College of Arts, Science & Commerce, Baramati (Autonomous)

Course and Program Outcome Attainment

Department of Dairy Technology

Under Graduate Program : B.Voc. Dairy Technology

| Sem | Course Code | Course Title | Total No.of Students | % of Students above 60 % in ESE | Level of Attainment ESE | 60 % Attainment Level in enditerm exam (I) | % of Students above 60 % in CIA | Level of Attain ment CIA | 40 % Attainment Level in CIA exam (II) | Attain ment of Course (I+II) |
|-----|----------------|--|-------------------------|---|-------------------------------|--|--|-----------------------------------|--|---------------------------------------|
| ٧ | DT-501 T | QUALITY ASSURANCE AND WASTE MANAGEMENT | 45 | 53.33 | 2 | 1.2 | 84.44 | 3 | 1.2 | 2.4 |
| | DT-502 T | FAT RICH MILK PRODUCTS | 45 | 71.11 | 3 | 1.8 | 88.89 | 3 | 1.2 | 3 |
| | DT-503 T | DAIRY PLANT MANAGEMENT | 45 | 35.56 | 1 | 0.6 | 42.22 | 2 | 0.8 | 1.4 |
| | DT-5.1 P | QUALITY ASSURANCE AND WASTE MANAGEMENT-I | 45 | 66.67 | 3 | 1.8 | 51.11 | 2 | 0.8 | 2.6 |
| | DT-5.2 P | FAT RICH MILK PRODUCTS-I | 45 | 68.89 | 3 | 1.8 | 64.44 | 3 | 1.2 | 3 |
| | DT-5.3 P | PROJECT | 45 | 91.11 | 3 | 1.8 | 62.22 | 3 | 1.2 | 3 |
| VI | DT-601 T | DAIRY PRODUCT DEVELOPMENT | 45 | 84.44 | 3 | 1.8 | 73.33 | 3 | 1.2 | 3 |
| | DT-602 T | PACKAGING TECHNOLOGY | 45 | 53.33 | 2 | 1.2 | 44.44 | 2 | 0.8 | 2 |
| | DT-603 T | ENTREPRENEURSHIP DEVELOPMENT | 45 | 77.78 | 3 | 1.8 | 82.22 | 3 | 1.2 | 3 |
| | DT-6.1 P | DAIRY PRODUCT DEVELOPMENT-I | 45 | 84.44 | 3 | 1.8 | 53.33 | 2 | 0.8 | 2.6 |
| | DT-6.2 P | PACKAGING TECHNOLOGY-I | 45 | 26.67 | 1 | 0.6 | 28.89 | 1 | 0.4 | 1 |
| | DT-6.3 P | IN-PLANT TRAINING | 45 | 95.56 | 3 | 1.8 | 84.44 | 3 | 1.2 | 3 |
| | | Total | 540 | 808.89 | 30 | 18 | 759.97 | 30 | 12 | 30 |
| | | Average | 45 | 67.41 | 2.5 | 1.5 | 63.33 | 2.5 | 1 | 2.5 |



| | Levels of End Semester Examination | | | | | |
|---------|---|--|--|--|--|--|
| Level 1 | Below 40 % of students scoring more than average marks | | | | | |
| Level 2 | 40-59.99 % of students scored more than average marks | | | | | |
| Level 3 | 60 % and above students scoring more than average marks | | | | | |
| | Levels of Continuous Internal Assessment | | | | | |
| Level 1 | Below 40 % of students scoring more than average marks | | | | | |
| Level 2 | 40-59.99 % of students scoring more than average marks | | | | | |
| Level 3 | 60 % and above students scoring more than average marks | | | | | |

| Average Attainment by Direct Method | Average Attainment by Indirect Method | 70% of Average Attainment by direct method | 30 % of Average Attainment by indirect method | Average | Attainment Level |
|---|---|---|---|---------|------------------|
| 2.5 | 3 | 1.75 | 0.9 | 2.65 | 5 |

| Program Outcome Level | Target Attainment |
|--------------------------|----------------------|
| Level 1 | 0.5 - 1.0 |
| Level 2 | 1.0 - 1.5 |
| Level 3 | 1.5 - 2.0 |
| Level 4 | 2.0 - 2.5 |
| Level 5 | 2.5 - 3.0 |





Tuljaram Chaturchand College of Arts, Science & Commerce, Baramati (Autonomous)

Course and Program Outcome Attainment

Department of Electronics

Under Graduate Program : B.Sc.Electronics

| Sem | Course Code | Course Title | Total No.of Students | % of Students above 60 % in ESE | Level of Attainment ESE | 60 % Attainment Level in end⊪term exam (I) | % of Students above 60 % in CIA | Level of Attain ment CIA | 40 % Attainment Level in CIA exam (II) | Attain ment of Course (I+II) |
|-----|----------------|--|-------------------------|---|-------------------------------|--|--|-----------------------------------|--|---------------------------------------|
| V | ELE3501 | ADVANCED DIGITAL SYSTEM DESIGN USING VERILOG | 10 | 10 | 1 | 0.6 | 100 | 3 | 1.2 | 1.8 |
| | ELE3502 | 8051 MICROCONTROLLER | 10 | 10 | 1 | 0.6 | 100 | 3 | 1.2 | 1.8 |
| | ELE3503 | ANALOG CIRCUIT DESIGN AND APPLICATIONS OF LINEAR ICS | 10 | 10 | 1 | 0.6 | 100 | 3 | 1.2 | 1.8 |
| | ELE3504 | PRINCIPLES OF SEMICONDUCTOR DEVICES | 10 | 10 | 1 | 0.6 | 100 | 3 | 1.2 | 1.8 |
| | ELE3505 | FUNDAMENTALS OF 'C' PROGRAMMING | 10 | 10 | 1 | 0.6 | 100 | 3 | 1.2 | 1.8 |
| | ELE3506 | OPTICAL FIBER COMMUNICATION | 10 | 10 | 1 | 0.6 | 100 | 3 | 1.2 | 1.8 |
| | ELE3507 | ELECTRONICS PRACTICAL-I | 10 | 100 | 3 | 1.8 | 100 | 3 | 1.2 | 3 |
| | ELE3508 | ELECTRONICS PRACTICAL – II | 10 | 80 | 3 | 1.8 | 100 | 3 | 1.2 | 3 |
| | ELE3509 | ELECTRONICS PRACTICAL – III (PROJECT) | 10 | 90 | 3 | 1.8 | 100 | 3 | 1.2 | 3 |
| VI | ELE3601 | ADVANCED COMMUNICATION SYSTEMS | 10 | 30 | 1 | 0.6 | 100 | 3 | 1.2 | 1.8 |
| | ELE3602 | 8051 'C' PROGRAMMING AND EMBEDDED SYSTEMS | 10 | 10 | 1 | 0.6 | 100 | 3 | 1.2 | 1.8 |
| | ELE3603 | POWER DEVICES AND CIRCUITS | 10 | 20 | 1 | 0.6 | 100 | 3 | 1.2 | 1.8 |
| | ELE3604 | FOUNDATION OF NANO ELECTRONICS | 10 | 30 | 1 | 0.6 | 100 | 3 | 1.2 | 1.8 |
| | ELE3605 | MATHEMATICAL METHODS AND CIRCUIT SIMULATION USING MATLAB | 10 | 30 | 1 | 0.6 | 100 | 3 | 1.2 | 1.8 |
| | ELE3606 | INDUSTRIAL AUTOMATION | 10 | | | | 100 | 3 | 1.2 | 1.2 |
| | ELE3607 | ELECTRONICS PRACTICAL - I | 10 | 100 | 3 | 1.8 | 100 | 3 | 1.2 | 3 |
| | ELE3608 | ELECTRONICS PRACTICAL – II | 10 | 100 | 3 | 1.8 | 100 | 3 | 1.2 | 3 |
| | ELE3609 | ELECTRONICS PRACTICAL – III (PROJECT) | 10 | 100 | 3 | 1.8 | 100 | 3 | 1.2 | 3 |
| | | | | | | | | | | |

| Total | 180 | 730 | 27 | 16.2 | 1800 | 54 | 21.6 | 37.8 |
|---------|-----|-------|-----|------|------|----|------|------|
| Average | 10 | 40.56 | 1.5 | 0.9 | 100 | 3 | 1.2 | 2.1 |



| | Levels of End Semester Examination | | | | | | |
|---------|---|--|--|--|--|--|--|
| Level 1 | Below 40 % of students scoring more than average marks | | | | | | |
| Level 2 | 40-59.99 % of students scored more than average marks | | | | | | |
| Level 3 | 60 % and above students scoring more than average marks | | | | | | |
| | Levels of Continuous Internal Assessment | | | | | | |
| Level 1 | Below 40 % of students scoring more than average marks | | | | | | |
| Level 2 | 40-59.99 % of students scoring more than average marks | | | | | | |
| Level 3 | 60 % and above students scoring more than average marks | | | | | | |

| Average Attainment by Direct Method | Average Attainment by Indirect Method | 70% of Average Attainment by direct method | 30 % of Average Attainment by indirect method | Average | Attainment Level |
|---|---|---|---|---------|------------------|
| 2.1 | 3 | 1.47 | 0.9 | 2.37 | 4 |

| Program Outcome Level | Target Attainment |
|--------------------------|----------------------|
| Level 1 | 0.5 - 1.0 |
| Level 2 | 1.0 - 1.5 |
| Level 3 | 1.5 - 2.0 |
| Level 4 | 2.0 - 2.5 |
| Level 5 | 2.5 - 3.0 |





Tuljaram Chaturchand College of Arts, Science & Commerce, Baramati (Autonomous) Course and Program Outcome Attainment

Department of Environment

Under Graduate Program : B.Sc.Environment

| Sem | Course Code | Course Title | Total No.of Students | % of Students above 60 % in ESE | Level of Attainment ESE | 60 % Attainment Level in end∄term exam (I) | % of Students above 60 % in CIA | Level of Attain ment CIA | 40 % Attainment Level in CIA exam (II) | Attain ment of Course (I+II) |
|-----|----------------|--|-------------------------|---|-------------------------------|--|--|-----------------------------------|--|---------------------------------------|
| V | EVS3501 | ECOSYSTEM MANAGEMENT | 3 | 66.67 | 3 | 1.8 | 100 | 3 | 1.2 | 3 |
| | EVS3502 | WILDLIFE BIOLOGY | 3 | 66.67 | 3 | 1.8 | 100 | 3 | 1.2 | 3 |
| | EVS3503 | GEOSCIENCE | 3 | 66.67 | 3 | 1.8 | 100 | 3 | 1.2 | 3 |
| | EVS3504 | NATURE CONSERVATION | 3 | 66.67 | 3 | 1.8 | 100 | 3 | 1.2 | 3 |
| | EVS3505 | ENVIRONMENTAL GOVERNANCE, LAWS AND ETHICS | 3 | 66.67 | 3 | 1.8 | 100 | 3 | 1.2 | 3 |
| | EVS3506 | ENVIRONMENTAL BIOTECHNOLOGY | 3 | 66.67 | 3 | 1.8 | 100 | 3 | 1.2 | 3 |
| | EVS3507 | ENVIRONMENTAL SCIENCE PRACTICAL-I | 3 | 66.67 | 3 | 1.8 | 66.67 | 3 | 1.2 | 3 |
| | EVS3508 | ENVIRONMENTAL SCIENCE PRACTICAL – II | 3 | 66.67 | 3 | 1.8 | 66.67 | 3 | 1.2 | 3 |
| | EVS3509 | ENVIRONMENTAL SCIENCE PRACTICAL – III | 3 | 100 | 3 | 1.8 | 66.67 | 3 | 1.2 | 3 |
| VI | EVS3601 | CLIMATE CHANGE | 3 | 66.67 | 3 | 1.8 | 100 | 3 | 1.2 | 3 |
| | EVS3602 | ANALYTICAL METHODS | 3 | 100 | 3 | 1.8 | 100 | 3 | 1.2 | 3 |
| | EVS3603 | SUSTAINABLE DEVELOPMENT | 3 | 100 | 3 | 1.8 | 100 | 3 | 1.2 | 3 |
| | EVS3604 | ENVIRONMENTAL STATISTICS | 3 | 66.67 | 3 | 1.8 | 100 | 3 | 1.2 | 3 |
| | EVS3605 | ENVIRONMENTAL RISK AND ASSESSMENT MANAGEMENT | 3 | 66.67 | 3 | 1.8 | 100 | 3 | 1.2 | 3 |
| | EVS3606 | ENVIRONMENTAL ECONOMICS AND AUDIT | 3 | 100 | 3 | 1.8 | 100 | 3 | 1.2 | 3 |
| | EVS3607 | ENVIRONMENTAL SCIENCE PRACTICAL - I | 3 | 100 | 3 | 1.8 | 100 | 3 | 1.2 | 3 |
| | EVS3608 | ENVIRONMENTAL SCIENCE PRACTICAL – II | 3 | 100 | 3 | 1.8 | 100 | 3 | 1.2 | 3 |
| | EVS3609 | PROJECT | 3 | 100 | 3 | 1.8 | 100 | 3 | 1.2 | 3 |
| | | | | | | | | | | |

| Total | 54 | 1433.37 | 54 | 32.4 | 700.01 | 54 | 21.6 | 54 |
|---------|----|---------|----|------|--------|----|------|----|
| Average | 3 | 79.63 | 3 | 1.8 | 94.44 | 3 | 1.2 | 3 |



| | Levels of End Semester Examination |
|---------|---|
| Level 1 | Below 40 % of students scoring more than average marks |
| Level 2 | 40-59.99 % of students scored more than average marks |
| Level 3 | 60 % and above students scoring more than average marks |
| | Levels of Continuous Internal Assessment |
| Level 1 | Below 40 % of students scoring more than average marks |
| Level 2 | 40-59.99 % of students scoring more than average marks |
| Level 3 | 60 % and above students scoring more than average marks |

| Average Attainment by Direct Method | Average Attainment by Indirect Method | 70% of Average Attainment by direct method | 30 % of Average Attainment by indirect method | Average | Attainment Level |
|---|---|---|---|---------|------------------|
| 3 | 3 | 2.1 | 0.9 | 3 | 5 |

| Program Outcome Level | Target Attainment |
|--------------------------|----------------------|
| Level 1 | 0.5 - 1.0 |
| Level 2 | 1.0 - 1.5 |
| Level 3 | 1.5 - 2.0 |
| Level 4 | 2.0 - 2.5 |
| Level 5 | 2.5 - 3.0 |



Tuljaram Chaturchand College of Arts, Science & Commerce, Baramati (Autonomous)

Course and Program Outcome Attainment

Department of Defence Studies

Under Graduate Program : B.A.Defence Studies

Attainment of Course Outcomes (Direct Attainment) for Academic Year 2022 - 2023


| Sem | Course Code | Course Title | Total No.of Students | % of Students above 60 % in ESE | Level of Attainment ESE | 60 % Attainment Level in enditerm exam (I) | % of Students above 60 % in CIA | Level of Attain ment CIA | 40 % Attainment Level in CIA exam (II) | Attain ment of Course (I+II) |
|-----|----------------|--|-------------------------|---|-------------------------------|--|--|-----------------------------------|--|---------------------------------------|
| ٧ | DEFGEN3501 | INDIAS NATIONAL SECURITY IN 21ST CENTURY OR WAR AND CONTEMPORY WARFARE | 22 | 22.73 | 1 | 0.6 | 45.45 | 2 | 0.8 | 1.4 |
| | DEFSPL3502 | INTERNATIONAL AND REGIONAL ORGANIZATIONS | 5 | 20 | 1 | 0.6 | 100 | 3 | 1.2 | 1.8 |
| | DEFSPL3503 | DEFENCE ECONOMICS | 5 | 60 | 3 | 1.8 | 80 | 3 | 1.2 | 3 |
| VI | DEFGEN3601 | INDIAS NATIONAL SECURITY IN 21ST CENTURY OR WAR AND CONTEMPORY | 22 | 63.64 | 3 | 1.8 | 45.45 | 2 | 0.8 | 2.6 |
| | DEFSPL3602 | INTERNATIONAL AND REGIONAL ORGANIZATIONS | 5 | 80 | 3 | 1.8 | 60 | 3 | 1.2 | 3 |
| | DEFSPL3603 | DEFENCE ECONOMICS | 5 | 60 | 3 | 1.8 | 60 | 3 | 1.2 | 3 |
| | | Total | 64 | 306.37 | 14 | 8.4 | 390.9 | 16 | 6.4 | 14.8 |
| | | Average | 10.67 | 51.06 | 2.33 | 1.4 | 65.15 | 2.67 | 1.07 | 2.47 |



| | Levels of End Semester Examination | | | |
|--|--|--|--|--|
| Level 1 | vel 1 Below 40 % of students scoring more than average marks | | | |
| Level 2 | evel 2 40-59.99 % of students scored more than average marks | | | |
| Level 3 | 60 % and above students scoring more than average marks | | | |
| | Levels of Continuous Internal Assessment | | | |
| Level 1 Below 40 % of students scoring more than average marks | | | | |
| Level 2 | Level 2 40-59.99 % of students scoring more than average marks | | | |
| Level 3 | 60 % and above students scoring more than average marks | | | |

| Average Attainment by Direct Method | Average Attainment by Indirect Method | 70% of Average Attainment by direct method | 30 % of Average Attainment by indirect method | Average | Attainment Level |
|---|---|---|---|---------|------------------|
| 2.47 | 3 | 1.73 | 0.9 | 2.63 | 5 |

| Program Outcome Level | Target Attainment |
|--------------------------|----------------------|
| Level 1 | 0.5 - 1.0 |
| Level 2 | 1.0 - 1.5 |
| Level 3 | 1.5 - 2.0 |
| Level 4 | 2.0 - 2.5 |
| Level 5 | 2.5 - 3.0 |



Tuljaram Chaturchand College of Arts, Science & Commerce, Baramati (Autonomous)

Course and Program Outcome Attainment

Department of E-Commerce

Under Graduate Program: B.Voc.E-Commerce


| Sem | Course Code | Course Title | | % of Students above 60 | Level of Attainment ESE | | % of Students above 60 | Level of Attain ment | 40 % Attainment Level in | Attain ment of Course |
|-----|----------------|---|-----|------------------------|-------------------------------|----------------------|------------------------------|----------------------------|--------------------------------|-----------------------------|
| | | | | % in ESE | | enditerm exam (I) | % in CIA | CIA | CIA exam (II) | (I+II) |
| ٧ | ECDM-501T | ENTREPRENEURSHIP DEVELOPMENT & PROJECT MANAGEMENT | 9 | 77.78 | 3 | 1.8 | 100 | 3 | 1.2 | 3 |
| | ECDM-502T | MARKETING RESEARCH | 9 | 77.78 | 3 | 1.8 | 100 | 3 | 1.2 | 3 |
| | ECDM-503T | HUMAN RESOURCES MANAGEMENT | 9 | 88.89 | 3 | 1.8 | 100 | 3 | 1.2 | 3 |
| | ECDM-504P | SOCIAL MEDIA MARKETING-II | 9 | 100 | 3 | 1.8 | 100 | 3 | 1.2 | 3 |
| | ECDM-505P | GRAPHICS DESIGNS FOR DIGITAL MARKETING | 9 | 100 | 3 | 1.8 | 100 | 3 | 1.2 | 3 |
| | ECDM-506P | PROJECT-I PROJECT REPORT ON SOCIAL MEDIA MARKETING | 9 | 100 | 3 | 1.8 | 100 | 3 | 1.2 | 3 |
| VI | ECDM-601T | DIGITAL MEDIA AND THE LAW | 9 | 55.56 | 2 | 1.2 | 100 | 3 | 1.2 | 2.4 |
| | ECDM-602T | INTEGRATED MARKETING COMMUNICATION | 9 | 55.56 | 2 | 1.2 | 100 | 3 | 1.2 | 2.4 |
| | ECDM-603T | ADVANCE DIGITAL MARKETING - I | 9 | 55.56 | 2 | 1.2 | 100 | 3 | 1.2 | 2.4 |
| | ECDM-604P | ADVANCE DIGITAL MARKETING - II | 9 | 100 | 3 | 1.8 | 100 | 3 | 1.2 | 3 |
| | ECDM-605P | PROJECT - II PROJECT REPORT ON WEB DEVELOPMENT | 9 | 100 | 3 | 1.8 | 100 | 3 | 1.2 | 3 |
| | ECDM-606P | PROJECT - III PROJECT REPORT ON ADVANCE DIGITAL MARKETING | 9 | 100 | 3 | 1.8 | 100 | 3 | 1.2 | 3 |
| | | Total | 108 | 1011.13 | 33 | 19.8 | 1200 | 36 | 14.4 | 34.2 |
| | | Average | 9 | 84.26 | 2.75 | 1.65 | 100 | 3 | 1.2 | 2.85 |



| | Levels of End Semester Examination | | | |
|---------|--|--|--|--|
| Level 1 | vel 1 Below 40 % of students scoring more than average marks | | | |
| Level 2 | _evel 2 40-59.99 % of students scored more than average marks | | | |
| Level 3 | 60 % and above students scoring more than average marks | | | |
| | Levels of Continuous Internal Assessment | | | |
| Level 1 | Below 40 % of students scoring more than average marks | | | |
| Level 2 | Level 2 40-59.99 % of students scoring more than average marks | | | |
| Level 3 | 60 % and above students scoring more than average marks | | | |

| Average Attainment by Direct Method | Average Attainment by Indirect Method | 70% of Average Attainment by direct method | 30 % of Average Attainment by indirect method | Average | Attainment Level |
|---|---|---|---|---------|------------------|
| 2.85 | 3 | 2 | 0.9 | 2.9 | 5 |

| Program Outcome Level | Target Attainment |
|--------------------------|----------------------|
| Level 1 | 0.5 - 1.0 |
| Level 2 | 1.0 - 1.5 |
| Level 3 | 1.5 - 2.0 |
| Level 4 | 2.0 - 2.5 |
| Level 5 | 2.5 - 3.0 |





Tuljaram Chaturchand College of Arts, Science & Commerce, Baramati (Autonomous) Course and Program Outcome Attainment

Department of Environment

Under Graduate Program : B.Sc.Environment

| Sem | Course Code | Course Title | Total No.of Students | % of Students above 60 % in ESE | Level of Attainment ESE | 60 % Attainment Level in end∄term exam (I) | % of Students above 60 % in CIA | Level of Attain ment CIA | 40 % Attainment Level in CIA exam (II) | Attain ment of Course (I+II) |
|-----|----------------|--|-------------------------|---|-------------------------------|--|--|-----------------------------------|--|---------------------------------------|
| V | EVS3501 | ECOSYSTEM MANAGEMENT | 3 | 66.67 | 3 | 1.8 | 100 | 3 | 1.2 | 3 |
| | EVS3502 | WILDLIFE BIOLOGY | 3 | 66.67 | 3 | 1.8 | 100 | 3 | 1.2 | 3 |
| | EVS3503 | GEOSCIENCE | 3 | 66.67 | 3 | 1.8 | 100 | 3 | 1.2 | 3 |
| | EVS3504 | NATURE CONSERVATION | 3 | 66.67 | 3 | 1.8 | 100 | 3 | 1.2 | 3 |
| | EVS3505 | ENVIRONMENTAL GOVERNANCE, LAWS AND ETHICS | 3 | 66.67 | 3 | 1.8 | 100 | 3 | 1.2 | 3 |
| | EVS3506 | ENVIRONMENTAL BIOTECHNOLOGY | 3 | 66.67 | 3 | 1.8 | 100 | 3 | 1.2 | 3 |
| | EVS3507 | ENVIRONMENTAL SCIENCE PRACTICAL-I | 3 | 66.67 | 3 | 1.8 | 66.67 | 3 | 1.2 | 3 |
| | EVS3508 | ENVIRONMENTAL SCIENCE PRACTICAL – II | 3 | 66.67 | 3 | 1.8 | 66.67 | 3 | 1.2 | 3 |
| | EVS3509 | ENVIRONMENTAL SCIENCE PRACTICAL – III | 3 | 100 | 3 | 1.8 | 66.67 | 3 | 1.2 | 3 |
| VI | EVS3601 | CLIMATE CHANGE | 3 | 66.67 | 3 | 1.8 | 100 | 3 | 1.2 | 3 |
| | EVS3602 | ANALYTICAL METHODS | 3 | 100 | 3 | 1.8 | 100 | 3 | 1.2 | 3 |
| | EVS3603 | SUSTAINABLE DEVELOPMENT | 3 | 100 | 3 | 1.8 | 100 | 3 | 1.2 | 3 |
| | EVS3604 | ENVIRONMENTAL STATISTICS | 3 | 66.67 | 3 | 1.8 | 100 | 3 | 1.2 | 3 |
| | EVS3605 | ENVIRONMENTAL RISK AND ASSESSMENT MANAGEMENT | 3 | 66.67 | 3 | 1.8 | 100 | 3 | 1.2 | 3 |
| | EVS3606 | ENVIRONMENTAL ECONOMICS AND AUDIT | 3 | 100 | 3 | 1.8 | 100 | 3 | 1.2 | 3 |
| | EVS3607 | ENVIRONMENTAL SCIENCE PRACTICAL - I | 3 | 100 | 3 | 1.8 | 100 | 3 | 1.2 | 3 |
| | EVS3608 | ENVIRONMENTAL SCIENCE PRACTICAL – II | 3 | 100 | 3 | 1.8 | 100 | 3 | 1.2 | 3 |
| | EVS3609 | PROJECT | 3 | 100 | 3 | 1.8 | 100 | 3 | 1.2 | 3 |
| | | | | | | | | | | |

| Total | 54 | 1433.37 | 54 | 32.4 | 700.01 | 54 | 21.6 | 54 |
|---------|----|---------|----|------|--------|----|------|----|
| Average | 3 | 79.63 | 3 | 1.8 | 94.44 | 3 | 1.2 | 3 |



| | Levels of End Semester Examination | | | |
|---|--|--|--|--|
| Level 1 | Below 40 % of students scoring more than average marks | | | |
| Level 2 | evel 2 40-59.99 % of students scored more than average marks | | | |
| Level 3 | 60 % and above students scoring more than average marks | | | |
| | Levels of Continuous Internal Assessment | | | |
| Level 1 Below 40 % of students scoring more than average marks | | | | |
| Level 2 | Level 2 40-59.99 % of students scoring more than average marks | | | |
| Level 3 60 % and above students scoring more than average marks | | | | |

| Average Attainment by Direct Method | Average Attainment by Indirect Method | 70% of Average Attainment by direct method | 30 % of Average Attainment by indirect method | Average | Attainment Level |
|---|---|---|---|---------|------------------|
| 3 | 3 | 2.1 | 0.9 | 3 | 5 |

| Program Outcome Level | Target Attainment |
|--------------------------|----------------------|
| Level 1 | 0.5 - 1.0 |
| Level 2 | 1.0 - 1.5 |
| Level 3 | 1.5 - 2.0 |
| Level 4 | 2.0 - 2.5 |
| Level 5 | 2.5 - 3.0 |



Tuljaram Chaturchand College of Arts, Science & Commerce, Baramati (Autonomous)

Course and Program Outcome Attainment

Department of Yoga

Under Graduate Program: B.A.Yoga

| Sem | Course Code | Course Title | Total No.of Students | % of Students above 60 % in ESE | Level of Attainment ESE | Level in | % of Students above 60 % in CIA | ment | 40 % Attainment Level in CIA exam (II) | Attain ment of Course (I+II) |
|-----|----------------|----------------|-------------------------|---|-------------------------------|----------|--|------|--|---------------------------------------|
| V | YOGGEN3501 | YOGA VIDYA-I | 25 | 72 | 3 | 1.8 | 92 | 3 | 1.2 | 3 |
| VI | YOGGEN3601 | YOGA VIDYA - I | 25 | 80 | 3 | 1.8 | 100 | 3 | 1.2 | 3 |
| | | Total | 50 | 152 | 6 | 3.6 | 192 | 6 | 2.4 | 6 |
| | | Average | 25 | 76 | 3 | 1.8 | 96 | 3 | 1.2 | 3 |



| | Levels of End Semester Examination | | | | |
|---------|--|--|--|--|--|
| Level 1 | Below 40 % of students scoring more than average marks | | | | |
| Level 2 | vel 2 40-59.99 % of students scored more than average marks | | | | |
| Level 3 | 60 % and above students scoring more than average marks | | | | |
| | Levels of Continuous Internal Assessment | | | | |
| Level 1 | Below 40 % of students scoring more than average marks | | | | |
| Level 2 | Level 2 40-59.99 % of students scoring more than average marks | | | | |
| Level 3 | 60 % and above students scoring more than average marks | | | | |

| Average Attainment by Direct Method | Average Attainment by Indirect Method | 70% of Average Attainment by direct method | 30 % of Average Attainment by indirect method | Average | Attainment Level |
|---|---|---|---|---------|------------------|
| 3 | 3 | 2.1 | 0.9 | 3 | 5 |

| Program Outcome Level | Target Attainment |
|--------------------------|----------------------|
| Level 1 | 0.5 - 1.0 |
| Level 2 | 1.0 - 1.5 |
| Level 3 | 1.5 - 2.0 |
| Level 4 | 2.0 - 2.5 |
| Level 5 | 2.5 - 3.0 |



Tuljaram Chaturchand College of Arts, Science & Commerce, Baramati (Autonomous)

Course and Program Outcome Attainment

Department of Philosophy

Under Graduate Program: B.A.Philosophy


| Sem | Course Code | Course Title | Total No.of Students | % of Students above 60 % in ESE | Level of Attainment ESE | 60 % Attainment Level in enditerm exam (I) | % of Students above 60 % in CIA | Level of Attain ment CIA | 40 % Attainment Level in CIA exam (II) | Attain ment of Course (I+II) |
|-----|----------------|-----------------------------|-------------------------|---|-------------------------------|--|--|-----------------------------------|--|---------------------------------------|
| V | PHILGEN3501 | MODERN INDIAN PHILOSOPHER | 11 | 36.36 | 1 | 0.6 | 81.82 | 3 | 1.2 | 1.8 |
| | PHILSPL3502 | INDIAN & WESTERN PHILOSOPHY | 6 | 16.67 | 1 | 0.6 | 83.33 | 3 | 1.2 | 1.8 |
| | PHILSPL3503 | JAIN PHILOSOPHY | 6 | 16.67 | 1 | 0.6 | 83.33 | 3 | 1.2 | 1.8 |
| VI | PHILGEN3601 | MODERN INDIAN PHILOSOPHER | 11 | 18.18 | 1 | 0.6 | 90.91 | 3 | 1.2 | 1.8 |
| | PHILSPL3602 | INDIAN & WESTERN PHILOSOPHY | 6 | 33.33 | 1 | 0.6 | 100 | 3 | 1.2 | 1.8 |
| | PHILSPL3603 | JAIN PHILOSOPHY | 6 | 50 | 2 | 1.2 | 100 | 3 | 1.2 | 2.4 |
| | | Total | 46 | 171.21 | 7 | 4.2 | 539.39 | 18 | 7.2 | 11.4 |
| | | Average | 7.67 | 28.53 | 1.17 | 0.7 | 89.9 | 3 | 1.2 | 1.9 |



| | Levels of End Semester Examination | | | | |
|--|---|--|--|--|--|
| Level 1 | Below 40 % of students scoring more than average marks | | | | |
| Level 2 | vel 2 40-59.99 % of students scored more than average marks | | | | |
| Level 3 | vel 3 60 % and above students scoring more than average marks | | | | |
| Levels of Continuous Internal Assessment | | | | | |
| Level 1 | Below 40 % of students scoring more than average marks | | | | |
| Level 2 | 40-59.99 % of students scoring more than average marks | | | | |
| Level 3 | 60 % and above students scoring more than average marks | | | | |

| Average Attainment by Direct Method | Average Attainment by Indirect Method | 70% of Average Attainment by direct method | 30 % of Average Attainment by indirect method | Average | Attainment Level |
|---|---|---|---|---------|------------------|
| 1.9 | 3 | 1.33 | 0.9 | 2.23 | 4 |

| Program Outcome Level | Target Attainment |
|--------------------------|----------------------|
| Level 1 | 0.5 - 1.0 |
| Level 2 | 1.0 - 1.5 |
| Level 3 | 1.5 - 2.0 |
| Level 4 | 2.0 - 2.5 |
| Level 5 | 2.5 - 3.0 |



Tuljaram Chaturchand College of Arts, Science & Commerce, Baramati (Autonomous)

Course and Program Outcome Attainment

Department of Retail

Under Graduate Program : B.Voc.Retail

Attainment of Course Outcomes (Direct Attainment) for Academic Year 2022 - 2023


| Sem | Course Code | Course Title | Total No.of Students | % of Students above 60 % | Level of Attainment ESE | | % of Students above 60 % in CIA | Level of Attain ment CIA | 40 % Attainment Level in CIA | Attain ment of Course (I+II) |
|-----|----------------|---|-------------------------|-----------------------------------|-------------------------------|----------|--|-----------------------------------|---------------------------------------|---------------------------------------|
| | | | | in ESE | | exam (I) | % III CIA | UIA | exam (II) | (1 · 11) |
| V | RM-1501 T | MARKETING RESEARCH | 32 | 21.88 | 1 | 0.6 | 25 | 1 | 0.4 | 1 |
| | RM-1502 T | BANK FINANCE | 32 | 37.5 | 1 | 0.6 | 46.88 | 2 | 0.8 | 1.4 |
| | RM-1503 T | HUMAN RESOURCE MANAGEMENT FOR RETAIL MANAGEMENT | 32 | 31.25 | 1 | 0.6 | 25 | 1 | 0.4 | 1 |
| | RM-1504 P | INTERNSHIP | 32 | 46.88 | 2 | 1.2 | 62.5 | 3 | 1.2 | 2.4 |
| | RM-1505 P | MATERIAL AND LOGISTICS MANAGEMENT | 32 | 21.88 | 1 | 0.6 | 28.12 | 1 | 0.4 | 1 |
| | RM-1506 P | RETAIL STORE OPERATION-III | 32 | 46.88 | 2 | 1.2 | 53.12 | 2 | 0.8 | 2 |
| VI | RM-1601 T | MARKETING MANAGEMENT | 32 | 37.5 | 1 | 0.6 | 50 | 2 | 0.8 | 1.4 |
| | RM-1602 T | RETAIL FINANCIAL SERVICES | 32 | 71.88 | 3 | 1.8 | 68.75 | 3 | 1.2 | 3 |
| | RM-1603 T | ENTREPRENEURSHIP DEVELOPMENT | 32 | 43.75 | 2 | 1.2 | 43.75 | 2 | 0.8 | 2 |
| | RM-1604 P | INTERNSHIP | 32 | 78.12 | 3 | 1.8 | 81.25 | 3 | 1.2 | 3 |
| | RM-1605 P | E-COMMERCE AND DIGITAL MARKETING | 32 | 25 | 1 | 0.6 | 34.38 | 1 | 0.4 | 1 |
| | RM-1606 P | RETAIL STORE OPERATION-IV | 32 | 46.88 | 2 | 1.2 | 56.25 | 2 | 0.8 | 2 |
| | | Total | 384 | 509.4 | 20 | 12 | 575 | 23 | 9.2 | 21.2 |
| | | Average | 32 | 42.45 | 1.67 | 1 | 47.92 | 1.92 | 0.77 | 1.77 |



| | Levels of End Semester Examination | | | | |
|--|---|--|--|--|--|
| Level 1 | Below 40 % of students scoring more than average marks | | | | |
| Level 2 | vel 2 40-59.99 % of students scored more than average marks | | | | |
| Level 3 | vel 3 60 % and above students scoring more than average marks | | | | |
| Levels of Continuous Internal Assessment | | | | | |
| Level 1 | Below 40 % of students scoring more than average marks | | | | |
| Level 2 | 40-59.99 % of students scoring more than average marks | | | | |
| Level 3 | 60 % and above students scoring more than average marks | | | | |

| Average Attainment by Direct Method | Average Attainment by Indirect Method | 70% of Average Attainment by direct method | 30 % of Average Attainment by indirect method | Average | Attainment Level |
|---|---|---|---|---------|------------------|
| 1.77 | 3 | 1.24 | 0.9 | 2.14 | 4 |

| Program Outcome Level | Target Attainment |
|--------------------------|----------------------|
| Level 1 | 0.5 - 1.0 |
| Level 2 | 1.0 - 1.5 |
| Level 3 | 1.5 - 2.0 |
| Level 4 | 2.0 - 2.5 |
| Level 5 | 2.5 - 3.0 |



Tuljaram Chaturchand College of Arts, Science & Commerce, Baramati (Autonomous)

Course and Program Outcome Attainment

Department of Sanskrit

Under Graduate Program: B.A.Sanskrit

| Sem | Course Code | Course Title | i Otuuciito | % of Students above 60 % in ESE | Level of Attainment ESE | Level in | % of Students above 60 % in CIA | ment | 40 % Attainment Level in CIA exam (II) | Attain ment of Course (I+II) |
|-----|----------------|------------------------------|-------------|---|-------------------------------|----------|--|------|--|---------------------------------------|
| V | SANGEN3501 | SANSKRIT BHASHA PRABODH-I | 7 | 14.29 | 1 | 0.6 | 85.71 | 3 | 1.2 | 1.8 |
| VI | SANGEN3601 | SANSKRIT BHASHA PRABODH - II | 7 | 28.57 | 1 | 0.6 | 42.86 | 2 | 0.8 | 1.4 |
| | | Total | 14 | 42.86 | 2 | 1.2 | 128.57 | 5 | 2 | 3.2 |
| | | Average | 7 | 21.43 | 1 | 0.6 | 64.28 | 2.5 | 1 | 1.6 |



| Levels of End Semester Examination | | | | |
|------------------------------------|---|--|--|--|
| Level 1 | Below 40 % of students scoring more than average marks | | | |
| Level 2 | 40-59.99 % of students scored more than average marks | | | |
| Level 3 | 60 % and above students scoring more than average marks | | | |
| | Levels of Continuous Internal Assessment | | | |
| Level 1 | Below 40 % of students scoring more than average marks | | | |
| Level 2 | 40-59.99 % of students scoring more than average marks | | | |
| Level 3 | 60 % and above students scoring more than average marks | | | |

| Average Attainment by Direct Method | Average Attainment by Indirect Method | 70% of Average Attainment by direct method | 30 % of Average Attainment by indirect method | Average | Attainment Level |
|---|---|---|---|---------|------------------|
| 1.6 | 3 | 1.12 | 0.9 | 2.02 | 4 |

| Program Outcome Level | Target Attainment |
|--------------------------|----------------------|
| Level 1 | 0.5 - 1.0 |
| Level 2 | 1.0 - 1.5 |
| Level 3 | 1.5 - 2.0 |
| Level 4 | 2.0 - 2.5 |
| Level 5 | 2.5 - 3.0 |



Tuljaram Chaturchand College of Arts, Science & Commerce, Baramati (Autonomous)

Course and Program Outcome Attainment

Department of Sociology

Under Graduate Program : B.A.Sociology


| Sem | Course Code | Course Title | Total No.of Students | % of Students above 60 % in ESE | Level of Attainment ESE | 60 % Attainment Level in end⊓term exam (I) | % of Students above 60 % in CIA | Level of Attain ment CIA | 40 % Attainment Level in CIA exam (II) | Attain ment of Course (I+II) |
|-----|----------------|--------------------------------------|-------------------------|---|-------------------------------|--|--|-----------------------------------|--|---------------------------------------|
| ٧ | SOCGEN3501 | WORK AND SOCIETY / CRIME AND SOCIETY | 38 | 36.84 | 1 | 0.6 | 86.84 | 3 | 1.2 | 1.8 |
| soc | SPL3502 | SOCIAL RESEARCH METHODS | 12 | 25 | 1 | 0.6 | 83.33 | 3 | 1.2 | 1.8 |
| SOC | SPL3503 | CONTEMPORARY INDIAN SOCIETY | 12 | 70 | 3 | 1.8 | 91.67 | 3 | 1.2 | 3 |
| VI | SOCGEN3601 | WORK AND SOCIETY / CRIME AND SOCIETY | 38 | 57.89 | 2 | 1.2 | 89.47 | 3 | 1.2 | 2.4 |
| SOC | SPL3602 | SOCIAL RESEARCH METHODS | 12 | 16.67 | 1 | 0.6 | 66.67 | 3 | 1.2 | 1.8 |
| SOC | SPL3603 | CONTEMPORARY INDIAN SOCIETY | 12 | 50 | 2 | 1.2 | 75 | 3 | 1.2 | 2.4 |
| | | Total | 124 | 186.4 | 7 | 4.2 | 492.98 | 18 | 7.2 | 11.4 |
| | | Average | 20.67 | 31.07 | 1.17 | 0.7 | 82.16 | 3 | 1.2 | 1.9 |



| Levels of End Semester Examination | | | | |
|------------------------------------|---|--|--|--|
| Level 1 | Below 40 % of students scoring more than average marks | | | |
| Level 2 | 40-59.99 % of students scored more than average marks | | | |
| Level 3 | 60 % and above students scoring more than average marks | | | |
| | Levels of Continuous Internal Assessment | | | |
| Level 1 | Below 40 % of students scoring more than average marks | | | |
| Level 2 | 40-59.99 % of students scoring more than average marks | | | |
| Level 3 | 60 % and above students scoring more than average marks | | | |

| Average Attainment by Direct Method | Average Attainment by Indirect Method | 70% of Average Attainment by direct method | 30 % of Average Attainment by indirect method | Average | Attainment Level |
|---|---|---|---|---------|------------------|
| 1.9 | 3 | 1.33 | 0.9 | 2.23 | 4 |

| Program Outcome Level | Target Attainment |
|--------------------------|----------------------|
| Level 1 | 0.5 - 1.0 |
| Level 2 | 1.0 - 1.5 |
| Level 3 | 1.5 - 2.0 |
| Level 4 | 2.0 - 2.5 |
| Level 5 | 2.5 - 3.0 |



Tuljaram Chaturchand College of Arts, Science & Commerce, Baramati (Autonomous)

Course and Program Outcome Attainment

Department of Food Processing

Under Graduate Program : B.Voc.Food Processing


| Sem | Course Code | Course Title | Total No.of Students | % of Students above 60 | Level of Attainment ESE | Level in enditerm | % of Students above 60 % in CIA | Level of Attain ment CIA | 40 % Attainment Level in CIA | Attain ment of Course (I+II) |
|-----|----------------|--------------------------------------|-------------------------|------------------------------|-------------------------------|-------------------|--|-----------------------------------|---------------------------------------|---------------------------------------|
| V | FP-13 T | DAIRY TECHNOLOGY | 44 | in ESE 70.45 | 3 | exam (I) 1.8 | 100 | 3 | exam (II) 1.2 | 3 |
| | FP-14 T | FOOD QUALITY, LAWS AND REGULATIONS | 44 | 43.18 | 2 | 1.2 | 100 | 3 | 1.2 | 2.4 |
| | FP-15 T | PRINCIPLE OF POST HARVEST TECHNOLOGY | | 65.91 | 3 | 1.8 | 100 | 3 | 1.2 | 3 |
| | FP-5.1 P | PRACTICAL OF DAIRY TECHNOLOGY | 44 | 36.36 | 1 | 0.6 | 100 | 3 | 1.2 | 1.8 |
| | FP-5.2 P | ENTREPRENEURSHIP DEVELOPMENT | 44 | 34.09 | 1 | 0.6 | 100 | 3 | 1.2 | 1.8 |
| | FP-5.3 P | PROJECT | 44 | 52.27 | 2 | 1.2 | 100 | 3 | 1.2 | 2.4 |
| VI | FP-16 T | ANIMAL PRODUCT TECHNOLOGY | 44 | 86.36 | 3 | 1.8 | 97.73 | 3 | 1.2 | 3 |
| | FP-17 T | FOOD, SAFETY, HYGIENE AND SANITATION | 44 | 72.73 | 3 | 1.8 | 97.73 | 3 | 1.2 | 3 |
| | FP-18 T | PACKAGING TECHNOLOGY | 44 | 61.36 | 3 | 1.8 | 97.73 | 3 | 1.2 | 3 |
| | FP-6.1 P | ANIMAL PRODUCT TECHNOLOGY | 44 | 9.09 | 1 | 0.6 | 97.73 | 3 | 1.2 | 1.8 |
| | FP-6.2 P | PRACTICAL OF PACKAGING TECHNOLOGY | 44 | 25 | 1 | 0.6 | 97.73 | 3 | 1.2 | 1.8 |
| | FP-6.3 P | INTERNSHIP | 44 | 25 | 1 | 0.6 | 97.73 | 3 | 1.2 | 1.8 |
| | | Total | 528 | 581.8 | 24 | 14.4 | 186.38 | 36 | 14.4 | 28.8 |
| | | Average | 44 | 48.48 | 2 | 1.2 | 98.86 | 3 | 1.2 | 2.4 |



| Levels of End Semester Examination | | | | |
|------------------------------------|---|--|--|--|
| Level 1 | Below 40 % of students scoring more than average marks | | | |
| Level 2 | 40-59.99 % of students scored more than average marks | | | |
| Level 3 | 60 % and above students scoring more than average marks | | | |
| | Levels of Continuous Internal Assessment | | | |
| Level 1 | Below 40 % of students scoring more than average marks | | | |
| Level 2 | 40-59.99 % of students scoring more than average marks | | | |
| Level 3 | 60 % and above students scoring more than average marks | | | |

| Average Attainment by Direct Method | Average Attainment by Indirect Method | 70% of Average Attainment by direct method | 30 % of Average Attainment by indirect method | Average | Attainment Level |
|---|---|---|---|---------|------------------|
| 2.4 | 3 | 1.68 | 0.9 | 2.58 | 5 |

| Program Outcome Level | Target Attainment |
|--------------------------|----------------------|
| Level 1 | 0.5 - 1.0 |
| Level 2 | 1.0 - 1.5 |
| Level 3 | 1.5 - 2.0 |
| Level 4 | 2.0 - 2.5 |
| Level 5 | 2.5 - 3.0 |



Tuljaram Chaturchand College of Arts, Science & Commerce, Baramati (Autonomous)

Course and Program Outcome Attainment

Department of Journailism

Under Graduate Program : B.Voc.Journalism

| Sem | Course Code | Course Title | Total No.of Students | % of Students above 60 | Level of Attainment ESE | Level in enditerm | % of Students above 60 % in CIA | Level of Attain ment CIA | 40 % Attainment Level in CIA | Attain ment of Course (I+II) |
|-----|----------------|---------------------------------------|-------------------------|------------------------------|-------------------------------|-------------------|--|-----------------------------------|---------------------------------------|---------------------------------------|
| V | JR-501 T | INTRODUCTION TO DIGITAL MEDIA | 21 | in ESE 23.81 | 1 | exam (I) 0.6 | 66.67 | 3 | exam (II) 1.2 | 1.8 |
| | JR-502 T | INTRODUCTION TO MEDIA RESEARCH | 21 | 19.05 | 1 | 0.6 | 90.48 | 3 | 1.2 | 1.8 |
| | JR-503 T | MASS COMMUNICATION THEORY | 21 | 4.76 | 1 | 0.6 | 38.1 | 1 | 0.4 | 1 |
| | JR-504 P | CONTENT DEVELOPMENT FOR DIGITAL MEDIA | 21 | 71.43 | 3 | 1.8 | 80.95 | 3 | 1.2 | 3 |
| | JR-505 P | VIDEO PRODUCTION PROJECT | 21 | 38.1 | 1 | 0.6 | 28.57 | 1 | 0.4 | 1 |
| | JR-506 P | INDUSTRY INTERNSHIP | 21 | 71.43 | 3 | 1.8 | NA | NA | NA | 1.8 |
| VI | JR-601 T | BASICS OF ADVERTISING | 21 | 23.81 | 1 | 0.6 | 23.81 | 1 | 0.4 | 1 |
| | JR-602 T | BASICS OF PUBLIC RELATIONS | 21 | 19.05 | 1 | 0.6 | 61.9 | 3 | 1.2 | 1.8 |
| | JR-603 T | MEDIA MANAGEMENT | 21 | 19.05 | 1 | 0.6 | 66.67 | 3 | 1.2 | 1.8 |
| | JR-604 P | ADVERTISING PRACTICES | 21 | 57.14 | 2 | 1.2 | 85.71 | 3 | 1.2 | 2.4 |
| | JR-605 P | DISSERTATION/IN-DEPTH REPORTING (IDR) | 21 | 90.48 | 3 | 1.8 | 85.71 | 3 | 1.2 | 3 |
| | JR-606 P | INTERNSHIP | 21 | 90.48 | 3 | 1.8 | NA | NA | NA | 1.8 |
| | | Total | 252 | 528.59 | 21 | 12.6 | 628.57 | 24 | 9.6 | 22.2 |
| | | Average | 21 | 44.05 | 1.75 | 1.05 | 52.38 | 2 | 0.8 | 1.85 |



| | Levels of End Semester Examination | | | | | | |
|---------|---|--|--|--|--|--|--|
| Level 1 | Below 40 % of students scoring more than average marks | | | | | | |
| Level 2 | 40-59.99 % of students scored more than average marks | | | | | | |
| Level 3 | 60 % and above students scoring more than average marks | | | | | | |
| | Levels of Continuous Internal Assessment | | | | | | |
| Level 1 | Below 40 % of students scoring more than average marks | | | | | | |
| Level 2 | 40-59.99 % of students scoring more than average marks | | | | | | |
| Level 3 | 60 % and above students scoring more than average marks | | | | | | |

| Average Attainment by Direct Method | Average Attainment by Indirect Method | 70% of Average Attainment by direct method | 30 % of Average Attainment by indirect method | Average | Attainment Level |
|---|---|---|---|---------|------------------|
| 1.85 | 3 | 1.3 | 0.9 | 2.2 | 4 |

| Program Outcome Level | Target Attainment |
|--------------------------|----------------------|
| Level 1 | 0.5 - 1.0 |
| Level 2 | 1.0 - 1.5 |
| Level 3 | 1.5 - 2.0 |
| Level 4 | 2.0 - 2.5 |
| Level 5 | 2.5 - 3.0 |





Tuljaram Chaturchand College of Arts, Science & Commerce, Baramati (Autonomous)

Course and Program Outcome Attainment Department of Computer Science

Under Graduate Program : B.Sc.Computer Science

| Sem | Course Code | Course Title | Total No.of Students | % of Students above 60 % in ESE | Level of Attainment ESE | 60 % Attainment Level in end⊪term exam (I) | % of Students above 60 % in CIA | Level of Attain ment CIA | 40 % Attainment Level in CIA exam (II) | Attain ment of Course (I+II) |
|-----|----------------|---|-------------------------|---|-------------------------------|--|--|-----------------------------------|--|---------------------------------------|
| V | CSCO3501 | SYSTEM PROGRAMMING & OPERATING SYSTEM | 128 | 17.19 | 1 | 0.6 | 90.62 | 3 | 1.2 | 1.8 |
| | CSCO3502 | THEORETICAL COMPUTER SCIENCE | 128 | 21.09 | 1 | 0.6 | 92.97 | 3 | 1.2 | 1.8 |
| | CSCO3503 | COMPUTER NETWORKS-I | 128 | 24.22 | 1 | 0.6 | 82.03 | 3 | 1.2 | 1.8 |
| | CSCO3504 | WEB DEVELOPMENT – I | 128 | 11.72 | 1 | 0.6 | 70.31 | 3 | 1.2 | 1.8 |
| | CSCO3505 | ADVANCED PROGRAMMING IN JAVA | 128 | 4.69 | 1 | 0.6 | 75.78 | 3 | 1.2 | 1.8 |
| | CSCO3506 | OBJECT ORIENTED SOFTWARE ENGINEERING | 128 | 23.44 | 1 | 0.6 | 96.09 | 3 | 1.2 | 1.8 |
| | CSCO3507 | LAB COURSE I: BASED ON CSCO3501 | 128 | 35.16 | 1 | 0.6 | 91.41 | 3 | 1.2 | 1.8 |
| | CSCO3508 | LAB COURSE II: BASED ON CSCO3505 | 128 | 40.62 | 2 | 1.2 | 36.72 | 1 | 0.4 | 1.6 |
| | CSCO3509 | LAB COURSE III: BASED ON CSCO3504 | 128 | 46.09 | 2 | 1.2 | 58.59 | 2 | 0.8 | 2 |
| VI | CSCO3601 | ADVANCED OPERATING SYSTEM | 128 | 25 | 1 | 0.6 | 87.5 | 3 | 1.2 | 1.8 |
| | CSCO3602 | COMPILER CONSTRUCTION | 128 | 45.31 | 2 | 1.2 | 82.81 | 3 | 1.2 | 2.4 |
| | CSCO3603 | COMPUTER NETWORKS - II | 128 | 54.69 | 2 | 1.2 | 84.38 | 3 | 1.2 | 2.4 |
| | CSCO3604 | WEB DEVELOPMENT-II | 128 | 28.12 | 1 | 0.6 | 92.19 | 3 | 1.2 | 1.8 |
| | CSCO3605 | ADVANCED JAVA TECHNOLOGIES – FRAMEWORKS | 128 | 23.44 | 1 | 0.6 | 76.56 | 3 | 1.2 | 1.8 |
| | CSCO3606 | SOFTWARE METRICS & PROJECT MANAGEMENT | 128 | 46.09 | 2 | 1.2 | 94.53 | 3 | 1.2 | 2.4 |
| | CSCO3607 | LAB COURSE I: BASED ON CSCO3601 | 128 | 47.66 | 2 | 1.2 | 75.78 | 3 | 1.2 | 2.4 |
| | CSCO3608 | LAB COURSE II: BASED ON CSCO3605 & MINI PROJECT USING JAVA | 128 | 41.41 | 2 | 1.2 | 60.16 | 3 | 1.2 | 2.4 |
| | CSCO3609 | LAB COURSE III: BASED ON CSCO3604 & MINI PROJECT USING PHP. | 128 | 78.91 | 3 | 1.8 | 76.56 | 3 | 1.2 | 3 |
| | | | | | | | | | | |


| Total | 2304 | 614.85 | 27 | 16.2 | 424.99 | 51 | 20.4 | 36.6 |
|---------|------|--------|-----|------|--------|------|------|------|
| Average | 128 | 34.16 | 1.5 | 0.9 | 79.17 | 2.83 | 1.13 | 2.03 |



| | Levels of End Semester Examination | | | | | |
|---------|---|--|--|--|--|--|
| Level 1 | Below 40 % of students scoring more than average marks | | | | | |
| Level 2 | 40-59.99 % of students scored more than average marks | | | | | |
| Level 3 | 60 % and above students scoring more than average marks | | | | | |
| | Levels of Continuous Internal Assessment | | | | | |
| Level 1 | Below 40 % of students scoring more than average marks | | | | | |
| Level 2 | 40-59.99 % of students scoring more than average marks | | | | | |
| Level 3 | 60 % and above students scoring more than average marks | | | | | |

| Average Attainment by Direct Method | Average Attainment by Indirect Method | 70% of Average Attainment by direct method | 30 % of Average Attainment by indirect method | Average | Attainment Level |
|---|---|---|---|---------|------------------|
| 2.03 | 3 | 1.42 | 0.9 | 2.32 | 4 |

| Program Outcome Level | Target Attainment |
|--------------------------|----------------------|
| Level 1 | 0.5 - 1.0 |
| Level 2 | 1.0 - 1.5 |
| Level 3 | 1.5 - 2.0 |
| Level 4 | 2.0 - 2.5 |
| Level 5 | 2.5 - 3.0 |





Tuljaram Chaturchand College of Arts, Science & Commerce, Baramati (Autonomous) Course and Program Outcome Attainment

Department of Statistics

Under Graduate Program: B.Sc.Statistics

| Sem | Course Code | Course Title | Total No.of Students | % of Students above 60 % in ESE | Level of Attainment ESE | 60 % Attainment Level in end⊪term exam (I) | % of Students above 60 % in CIA | Level of Attain ment CIA | 40 % Attainment Level in CIA exam (II) | Attain ment of Course (I+II) |
|-----|----------------|---|-------------------------|---|-------------------------------|--|--|-----------------------------------|--|---------------------------------------|
| V | STAT3501 | DISTRIBUTION THEORY | 36 | 52.78 | 2 | 1.2 | 97.22 | 3 | 1.2 | 2.4 |
| | STAT3502 | STATISTICAL INFERENCE- I | 36 | 50 | 2 | 1.2 | 100 | 3 | 1.2 | 2.4 |
| | STAT3503 | SAMPLING METHODS | 36 | 22.22 | 1 | 0.6 | 94.44 | 3 | 1.2 | 1.8 |
| | STAT3504 | DESIGN OF EXPERIMENTS | 36 | 61.11 | 3 | 1.8 | 100 | 3 | 1.2 | 3 |
| | STAT3505 | C- PROGRAMMING | 36 | 30.56 | 1 | 0.6 | 100 | 3 | 1.2 | 1.8 |
| | STAT3506(A) | INTRODUCTION TO STOCHASTIC PROCESSES | 36 | 47.22 | 2 | 1.2 | 94.44 | 3 | 1.2 | 2.4 |
| | STAT3507 | STATISTICS PRACTICAL- V | 36 | 91.67 | 3 | 1.8 | 100 | 3 | 1.2 | 3 |
| | STAT3508 | STATISTICS PRACTICAL- VI | 36 | 100 | 3 | 1.8 | 100 | 3 | 1.2 | 3 |
| | STAT3509 | STATISTICS PRACTICAL- VII | 36 | 97.22 | 3 | 1.8 | 100 | 3 | 1.2 | 3 |
| VI | STAT3601 | INTRODUCTION TO REGRESSION ANALYSIS | 36 | 72.22 | 3 | 1.8 | 94.44 | 3 | 1.2 | 3 |
| | STAT3602 | STATISTICAL INFERENCE- II | 36 | 69.44 | 3 | 1.8 | 88.89 | 3 | 1.2 | 3 |
| | STAT3603 | STATISTICAL QUALITY CONTROL AND RELIABILITY | 36 | 75 | 3 | 1.8 | 86.11 | 3 | 1.2 | 3 |
| | STAT3604 | OPERATIONS RESEARCH | 36 | 80.56 | 3 | 1.8 | 94.44 | 3 | 1.2 | 3 |
| | STAT3605 | STATISTICAL COMPUTING USING R- SOFTWARE | 36 | 80.56 | 3 | 1.8 | 100 | 3 | 1.2 | 3 |
| | STAT3606(B) | ACTURIAL STATISTICS | 36 | 50 | 2 | 1.2 | 86.11 | 3 | 1.2 | 2.4 |
| | STAT3607 | STATISTICS PRACTICAL- VIII | 36 | 75 | 3 | 1.8 | 97.22 | 3 | 1.2 | 3 |
| | STAT3608 | STATISTICS PRACTICAL- IX | 36 | 91.67 | 3 | 1.8 | 97.22 | 3 | 1.2 | 3 |
| | STAT3609 | PROJECT | 36 | 100 | 3 | 1.8 | 100 | 3 | 1.2 | 3 |
| | | | | | | | | | | |


| Total | 648 | 1247.23 | 46 | 27.6 | 730.53 | 54 | 21.6 | 49.2 |
|---------|-----|---------|------|------|--------|----|------|------|
| Average | 36 | 69.29 | 2.56 | 1.53 | 96.14 | 3 | 1.2 | 2.73 |



| | Levels of End Semester Examination | | | | | |
|---------|---|--|--|--|--|--|
| Level 1 | Below 40 % of students scoring more than average marks | | | | | |
| Level 2 | 40-59.99 % of students scored more than average marks | | | | | |
| Level 3 | 60 % and above students scoring more than average marks | | | | | |
| | Levels of Continuous Internal Assessment | | | | | |
| Level 1 | Below 40 % of students scoring more than average marks | | | | | |
| Level 2 | 40-59.99 % of students scoring more than average marks | | | | | |
| Level 3 | 60 % and above students scoring more than average marks | | | | | |

| Average Attainment by Direct Method | Average Attainment by Indirect Method | 70% of Average Attainment by direct method | 30 % of Average Attainment by indirect method | Average | Attainment Level |
|---|---|---|---|---------|------------------|
| 2.73 | 3 | 1.91 | 0.9 | 2.81 | 5 |

| Program Outcome Level | Target Attainment |
|--------------------------|----------------------|
| Level 1 | 0.5 - 1.0 |
| Level 2 | 1.0 - 1.5 |
| Level 3 | 1.5 - 2.0 |
| Level 4 | 2.0 - 2.5 |
| Level 5 | 2.5 - 3.0 |





Tuljaram Chaturchand College of Arts, Science & Commerce, Baramati (Autonomous) Course and Program Outcome Attainment

Department of Zoology

Under Graduate Program: B.Sc.Zoology

| Sem | Course Code | Course Title | Total No.of Students | % of Students above 60 % in ESE | Level of Attainment ESE | 60 % Attainment Level in end⊪term exam (I) | % of Students above 60 % in CIA | Level of Attain ment CIA | 40 % Attainment Level in CIA exam (II) | Attain ment of Course (I+II) |
|-----|----------------|--------------------------------------|-------------------------|---|-------------------------------|--|--|-----------------------------------|--|---------------------------------------|
| V | ZOO3501 | ANIMAL SYSTEMATICS & DIVERSITY-V | 46 | 17.39 | 1 | 0.6 | 86.96 | 3 | 1.2 | 1.8 |
| | ZOO3502 | MAMMALIAN HISTOLOGY | 46 | 36.96 | 1 | 0.6 | 89.13 | 3 | 1.2 | 1.8 |
| | ZOO3503 | BIOCHEMISTRY | 46 | 23.91 | 1 | 0.6 | 67.39 | 3 | 1.2 | 1.8 |
| | ZOO3504 | ENVIRONMENTAL BIOLOGY & TOXICOLOGY | 46 | 43.48 | 2 | 1.2 | 91.3 | 3 | 1.2 | 2.4 |
| | ZOO3505 | PARASITOLOGY | 46 | 28.26 | 1 | 0.6 | 80.43 | 3 | 1.2 | 1.8 |
| | ZOO3506 | CELL BIOLOGY | 46 | 13.04 | 1 | 0.6 | 63.04 | 3 | 1.2 | 1.8 |
| | ZOO3507 | ZOOLOGY PRACTICAL-V | 46 | 41.3 | 2 | 1.2 | 91.3 | 3 | 1.2 | 2.4 |
| | ZOO3508 | ZOOLOGY PRACTICAL-VI | 46 | 63.04 | 3 | 1.8 | 95.65 | 3 | 1.2 | 3 |
| | ZOO3509 | ZOOLOGY PRACTICAL-VII | 46 | 47.83 | 2 | 1.2 | 78.26 | 3 | 1.2 | 2.4 |
| VI | ZOO3601 | BIOLOGICAL TECHNIQUES | 46 | 43.48 | 2 | 1.2 | 89.13 | 3 | 1.2 | 2.4 |
| | ZOO3602 | MAMMALIAN PHYSIOLOGY & ENDOCRINOLOGY | 46 | 32.61 | 1 | 0.6 | 86.96 | 3 | 1.2 | 1.8 |
| | ZOO3603 | GENETICS & MOLECULAR BIOLOGY | 46 | 41.3 | 2 | 1.2 | 84.78 | 3 | 1.2 | 2.4 |
| | ZOO3604 | ORGANIC EVOLUTION | 46 | 39.13 | 1 | 0.6 | 80.43 | 3 | 1.2 | 1.8 |
| | ZOO3605 | GENERAL EMBRYOLOGY | 46 | 36.96 | 1 | 0.6 | 97.83 | 3 | 1.2 | 1.8 |
| | ZOO3606 | MEDICAL ENTOMOLOGY | 46 | 28.26 | 1 | 0.6 | 100 | 3 | 1.2 | 1.8 |
| | ZOO3607 | ZOOLOGY PRACTICAL-VIII | 46 | 67.39 | 3 | 1.8 | 93.48 | 3 | 1.2 | 3 |
| | ZOO3608 | ZOOLOGY PRACTICAL-IX | 46 | 67.39 | 3 | 1.8 | 97.83 | 3 | 1.2 | 3 |
| | ZOO3609 | PROJECT | 46 | 52.17 | 2 | 1.2 | 91.3 | 3 | 1.2 | 2.4 |
| | | | | | | | | | | |


| Total | 828 | 723.9 | 30 | 18 | 1565.2 | 54 | 21.6 | 39.6 |
|---------|-----|-------|------|----|--------|----|------|------|
| Average | 46 | 40.22 | 1.67 | 1 | 86.96 | 3 | 1.2 | 2.2 |



| | Levels of End Semester Examination | | | | | |
|---------|---|--|--|--|--|--|
| Level 1 | Below 40 % of students scoring more than average marks | | | | | |
| Level 2 | 40-59.99 % of students scored more than average marks | | | | | |
| Level 3 | 60 % and above students scoring more than average marks | | | | | |
| | Levels of Continuous Internal Assessment | | | | | |
| Level 1 | Below 40 % of students scoring more than average marks | | | | | |
| Level 2 | 40-59.99 % of students scoring more than average marks | | | | | |
| Level 3 | 60 % and above students scoring more than average marks | | | | | |

| Average Attainment by Direct Method | Average Attainment by Indirect Method | 70% of Average Attainment by direct method | 30 % of Average Attainment by indirect method | Average | Attainment Level |
|---|---|---|---|---------|------------------|
| 2.2 | 3 | 1.54 | 0.9 | 2.44 | 4 |

| Program Outcome Level | Target Attainment |
|--------------------------|----------------------|
| Level 1 | 0.5 - 1.0 |
| Level 2 | 1.0 - 1.5 |
| Level 3 | 1.5 - 2.0 |
| Level 4 | 2.0 - 2.5 |
| Level 5 | 2.5 - 3.0 |





Tuljaram Chaturchand College of Arts, Science & Commerce, Baramati (Autonomous) Course and Program Outcome Attainment

Department of Botany

Under Graduate Program : B.Sc.Botany

| Sem | Course Code | Course Title Tota | | % of Students above 60 % in ESE | Level of Attainment ESE | 60 % Attainment Level in enditerm exam (I) | % of Students above 60 % in CIA | Level of Attain ment CIA | 40 % Attainment Level in CIA exam (II) | Attain ment of Course (I+II) |
|-----|----------------|---|----|---|-------------------------------|--|--|-----------------------------------|--|---------------------------------------|
| V | BOT3501 | CRYPTOGAMIC BOTANY (ALGAE, FUNGI, BRYOPHYTES & PTERIDOPHYTES) | 37 | 35.14 | 1 | 0.6 | 89.19 | 3 | 1.2 | 1.8 |
| | BOT3502 | SPERMATOPHYTA AND PALAEOBOTANY | 37 | 8.11 | 1 | 0.6 | 78.38 | 3 | 1.2 | 1.8 |
| | BOT3503 | CELL AND MOLECULAR BIOLOGY | 37 | 24.32 | 1 | 0.6 | 100 | 3 | 1.2 | 1.8 |
| | BOT3504 | INDUSTRIAL BOTANY | 37 | 67.57 | 3 | 1.8 | 94.59 | 3 | 1.2 | 3 |
| | BOT3505 | BIOSTATISTICS | 37 | 16.22 | 1 | 0.6 | 100 | 3 | 1.2 | 1.8 |
| | BOT3506 | RESEARCH METHODOLOGY | 37 | 21.62 | 1 | 0.6 | 43.24 | 2 | 0.8 | 1.4 |
| | BOT3507 | BOTANY PRACTICAL-I | 37 | 64.86 | 3 | 1.8 | 43.24 | 2 | 0.8 | 2.6 |
| | BOT3508 | BOTANY PRACTICAL-II | 37 | 78.38 | 3 | 1.8 | 59.46 | 2 | 0.8 | 2.6 |
| | BOT3509 | BOTANY PRACTICAL-III | 37 | 67.57 | 3 | 1.8 | 62.16 | 3 | 1.2 | 3 |
| VI | BOT3601 | PLANT PHYSIOLOGY AND BIOCHEMISTRY | 37 | 24.32 | 1 | 0.6 | 45.95 | 2 | 0.8 | 1.4 |
| | BOT3602 | PLANT BIOTECHNOLOGY | 37 | 21.62 | 1 | 0.6 | 51.35 | 2 | 0.8 | 1.4 |
| | BOT3603 | GENETICS AND PLANT BREEDING | 37 | 18.92 | 1 | 0.6 | 54.05 | 2 | 0.8 | 1.4 |
| | BOT3604 | PLANT PATHOLOGY | 37 | 48.65 | 2 | 1.2 | 81.08 | 3 | 1.2 | 2.4 |
| | BOT3605 | PHARMACOGNOSY | 37 | 29.73 | 1 | 0.6 | 94.59 | 3 | 1.2 | 1.8 |
| | BOT3606 | BOTANICAL TECHNIQUES | 37 | 21.62 | 1 | 0.6 | 100 | 3 | 1.2 | 1.8 |
| | BOT3607 | BOTANY PRACTICAL - I | 37 | 70.27 | 3 | 1.8 | 59.46 | 2 | 0.8 | 2.6 |
| | BOT3608 | BOTANY PRACTICAL - II | 37 | 89.19 | 3 | 1.8 | 40.54 | 2 | 0.8 | 2.6 |
| | BOT3609 | PROJECT | 37 | 89.19 | 3 | 1.8 | 27.03 | 1 | 0.4 | 2.2 |
| | | | | | | | | | | |


| Total | 666 | 797.3 | 33 | 19.8 | 1224.31 | 44 | 17.6 | 37.4 |
|---------|-----|-------|------|------|---------|------|------|------|
| Average | 37 | 44.29 | 1.83 | 1.1 | 68.02 | 2.44 | 0.98 | 2.08 |



| | Levels of End Semester Examination | | | | | | |
|---------|---|--|--|--|--|--|--|
| Level 1 | Below 40 % of students scoring more than average marks | | | | | | |
| Level 2 | 40-59.99 % of students scored more than average marks | | | | | | |
| Level 3 | 60 % and above students scoring more than average marks | | | | | | |
| | Levels of Continuous Internal Assessment | | | | | | |
| Level 1 | Below 40 % of students scoring more than average marks | | | | | | |
| Level 2 | 40-59.99 % of students scoring more than average marks | | | | | | |
| Level 3 | 60 % and above students scoring more than average marks | | | | | | |

| Average Attainment by Direct Method | Average Attainment by Indirect Method | 70% of Average Attainment by direct method | 30 % of Average Attainment by indirect method | Average | Attainment Level |
|---|---|---|---|---------|------------------|
| 2.08 | 3 | 1.46 | 0.9 | 2.36 | 4 |

| Program Outcome Level | Target Attainment |
|--------------------------|----------------------|
| Level 1 | 0.5 - 1.0 |
| Level 2 | 1.0 - 1.5 |
| Level 3 | 1.5 - 2.0 |
| Level 4 | 2.0 - 2.5 |
| Level 5 | 2.5 - 3.0 |





Tuljaram Chaturchand College of Arts, Science & Commerce, Baramati (Autonomous) Course and Program Outcome Attainment

Department of Chemistry

Under Graduate Program : B.Sc.Chemistry

| Sem | Course Code | Course Title | Total No.of Students | % of Students above 60 % in ESE | Level of Attainment ESE | 60 % Attainment Level in endlterm exam (I) | % of Students above 60 % in CIA | Level of Attain ment CIA | 40 % Attainment Level in CIA exam (II) | Attain ment of Course (I+II) |
|-----|----------------|--|-------------------------|---|-------------------------------|--|--|-----------------------------------|--|---------------------------------------|
| V | CHEM3501 | PHYSICAL CHEMISTRY- I | 64 | 35.94 | 1 | 0.6 | 93.75 | 3 | 1.2 | 1.8 |
| | CHEM3502 | INORGANIC CHEMISTRY-I | 64 | 34.38 | 1 | 0.6 | 98.44 | 3 | 1.2 | 1.8 |
| | CHEM3503 | ORGANIC CHEMISTRY-I | 64 | 12.5 | 1 | 0.6 | 73.44 | 3 | 1.2 | 1.8 |
| | CHEM3504 | ANALYTICAL CHEMISTRY-I | 64 | 32.81 | 1 | 0.6 | 90.62 | 3 | 1.2 | 1.8 |
| | CHEM3505 | INDUSTRIAL CHEMISTRY-I | 64 | 51.56 | 2 | 1.2 | 93.75 | 3 | 1.2 | 2.4 |
| | CHEM3506(D) | ENVIRONMENTAL AND GREEN CHEMISTRY-I | 64 | 23.44 | 1 | 0.6 | 85.94 | 3 | 1.2 | 1.8 |
| | CHEM3507 | PHYSICAL CHEMISTRY PRACTICAL-I | 64 | 92.19 | 3 | 1.8 | 96.88 | 3 | 1.2 | 3 |
| | CHEM3508 | INORGANIC CHEMISTRY PRACTICAL- I | 64 | 98.44 | 3 | 1.8 | 92.19 | 3 | 1.2 | 3 |
| | CHEM3509 | ORGANIC CHEMISTRY PRACTICAL-I | 64 | 89.06 | 3 | 1.8 | 90.62 | 3 | 1.2 | 3 |
| VI | CHEM3601 | PHYSICAL CHEMISTRY- II | 64 | 37.5 | 1 | 0.6 | 98.44 | 3 | 1.2 | 1.8 |
| | CHEM3602 | INORGANIC CHEMISTRY-II | 64 | 43.75 | 2 | 1.2 | 98.44 | 3 | 1.2 | 2.4 |
| | CHEM3603 | ORGANIC CHEMISTRY-II | 64 | 18.75 | 1 | 0.6 | 90.62 | 3 | 1.2 | 1.8 |
| | CHEM3604 | ANALYTICAL CHEMISTRY-II | 64 | 54.69 | 2 | 1.2 | 98.44 | 3 | 1.2 | 2.4 |
| | CHEM3605 | INDUSTRIAL CHEMISTRY-II | 64 | 37.5 | 1 | 0.6 | 95.31 | 3 | 1.2 | 1.8 |
| | CHEM3606(D) | ENVIRONMENTAL AND GREEN CHEMISTRY-II | 64 | 28.12 | 1 | 0.6 | 95.31 | 3 | 1.2 | 1.8 |
| | CHEM3607 | PHYSICAL CHEMISTRY PRACTICAL-II OR PHYSICAL CHEMISTRY PROJECT | 64 | 95.31 | 3 | 1.8 | 100 | 3 | 1.2 | 3 |
| | CHEM3608 | INORGANIC CHEMISTRY PRACTICAL- II OR INORGANIC CHEMISTRY PROJECT | 64 | 85.94 | 3 | 1.8 | 100 | 3 | 1.2 | 3 |
| | CHEM3609 | ORGANIC CHEMISTRY PRACTICAL – II OR ORGANIC CHEMISTRY PROJECT | 64 | 92.19 | 3 | 1.8 | 98.44 | 3 | 1.2 | 3 |
| | | | | | | | | | | |


| Total | 1152 | 964.07 | 33 | 19.8 | 690.63 | 54 | 21.6 | 41.4 |
|---------|------|--------|------|------|--------|----|------|------|
| Average | 64 | 53.56 | 1.83 | 1.1 | 93.92 | 3 | 1.2 | 2.3 |



| | Levels of End Semester Examination | | | | | | |
|---------|---|--|--|--|--|--|--|
| Level 1 | Below 40 % of students scoring more than average marks | | | | | | |
| Level 2 | 40-59.99 % of students scored more than average marks | | | | | | |
| Level 3 | 60 % and above students scoring more than average marks | | | | | | |
| | Levels of Continuous Internal Assessment | | | | | | |
| Level 1 | Below 40 % of students scoring more than average marks | | | | | | |
| Level 2 | 40-59.99 % of students scoring more than average marks | | | | | | |
| Level 3 | 60 % and above students scoring more than average marks | | | | | | |

| Average Attainment by Direct Method | Average Attainment by Indirect Method | 70% of Average Attainment by direct method | 30 % of Average Attainment by indirect method | Average | Attainment Level |
|---|---|---|---|---------|------------------|
| 2.3 | 3 | 1.61 | 0.9 | 2.51 | 5 |

| Program Outcome Level | Target Attainment |
|--------------------------|----------------------|
| Level 1 | 0.5 - 1.0 |
| Level 2 | 1.0 - 1.5 |
| Level 3 | 1.5 - 2.0 |
| Level 4 | 2.0 - 2.5 |
| Level 5 | 2.5 - 3.0 |



STURCHAR BARAMATI & BARAMATI &

Tuljaram Chaturchand College of Arts, Science & Commerce, Baramati (Autonomous)

Course and Program Outcome Attainment

Department of Commerce

Under Graduate Program: B.Com.

| Sem | Course Code | Course Title | Total No.of Students | % of Students above 60 % in ESE | Level of Attainment ESE | 60 % Attainment Level in enditerm exam (I) | % of Students above 60 % in CIA | Level of Attain ment CIA | 40 % Attainment Level in CIA exam (II) | Attain ment of Course (I+II) |
|-----|----------------|----------------------------------|-------------------------|---|-------------------------------|--|--|-----------------------------------|--|---------------------------------------|
| ٧ | COMBRF3501 | BUSINESS REGULATORY FRAMEWORK-I | 459 | 18.95 | 1 | 0.6 | 59.04 | 2 | 8.0 | 1.4 |
| | COMAA3502 | ADVANCED ACCOUNTING-I | 459 | 13.94 | 1 | 0.6 | 44.44 | 2 | 0.8 | 1.4 |
| | COMIE3503 | INTERNATIONAL ECONOMICS-I | 459 | 19.83 | 1 | 0.6 | 72.77 | 3 | 1.2 | 1.8 |
| | COMA3504 | AUDITING | 459 | 15.03 | 1 | 0.6 | 39.65 | 1 | 0.4 | 1 |
| | COMMM3505A | MARKETING MANAGEMENT-III | 120 | 14.17 | 1 | 0.6 | 46.67 | 2 | 0.8 | 1.4 |
| | COMCWA3505 | COST AND WORKS ACCOUNTING-III | 117 | 34.19 | 1 | 0.6 | 40.17 | 2 | 0.8 | 1.4 |
| | COMBF3505C | BANKING AND FINANCE-III | 177 | 26.55 | 1 | 0.6 | 53.67 | 2 | 0.8 | 1.4 |
| | COMBS3505D | BUSINESS STATISTICS-III | 45 | 17.78 | 1 | 0.6 | 46.67 | 2 | 0.8 | 1.4 |
| | COMMM3506A | MARKETING MANAGEMENT-IV | 120 | 12.5 | 1 | 0.6 | 64.17 | 3 | 1.2 | 1.8 |
| | COMCWA3506 | COST AND WORKS ACCOUNTING-IV | 117 | 43.59 | 2 | 1.2 | 62.39 | 3 | 1.2 | 2.4 |
| | COMBF3506C | BANKING AND FINANCE-IV | 177 | 24.86 | 1 | 0.6 | 89.83 | 3 | 1.2 | 1.8 |
| | COMBS3506D | BUSINESS STATISTICS-IV | 45 | 31.11 | 1 | 0.6 | 62.22 | 3 | 1.2 | 1.8 |
| VI | COMBRF3601 | BUSINESS REGULATORY FRAMEWORK-II | 459 | 37.25 | 1 | 0.6 | 53.81 | 2 | 0.8 | 1.4 |
| | COMAA3602 | ADVANCED ACCOUNTING - II | 459 | 37.47 | 1 | 0.6 | 57.3 | 2 | 0.8 | 1.4 |
| | COMIE3603 | INTERNATIONAL ECONOMICS - II | 459 | 23.97 | 1 | 0.6 | 85.19 | 3 | 1.2 | 1.8 |
| | COMT3604 | TAXATION | 459 | 51.2 | 2 | 1.2 | 58.39 | 2 | 0.8 | 2 |
| | COMMM3605A | MARKETING MANAGEMENT - V | 120 | 33.33 | 1 | 0.6 | 58.33 | 2 | 0.8 | 1.4 |
| | COMCWA3605 | COST AND WORKS ACCOUNTING - V | 117 | 46.15 | 2 | 1.2 | 61.54 | 3 | 1.2 | 2.4 |
| | COMBF3605C | BANKING AND FINANCE - V | 177 | 34.46 | 1 | 0.6 | 42.94 | 2 | 0.8 | 1.4 |
| | | | | | | | | | | |

| VI | COMBS3605D | BUSINESS STATISTICS - V | 45 | 35.56 | 1 | 0.6 | 60 | 3 | 1.2 | 1.8 |
|----|------------|-------------------------------|-------|--------|------|------|--------|------|------|------|
| | COMMM3606A | MARKETING MANAGEMENT - VI | 120 | 11.67 | 1 | 0.6 | 54.17 | 2 | 0.8 | 1.4 |
| | COMCWA3606 | COST AND WORKS ACCOUNTING- VI | 117 | 39.32 | 1 | 0.6 | 45.3 | 2 | 0.8 | 1.4 |
| | COMBF3606C | BANKING AND FINANCE – VI | 177 | 41.81 | 2 | 1.2 | 96.05 | 3 | 1.2 | 2.4 |
| | COMBS3606D | BUSINESS STATISTICS - VI | 45 | 33.33 | 1 | 0.6 | 80 | 3 | 1.2 | 1.8 |
| | | Total | 5508 | 698.02 | 28 | 16.8 | 434.71 | 57 | 22.8 | 39.6 |
| | | Average | 229.5 | 29.08 | 1.17 | 0.7 | 59.78 | 2.38 | 0.95 | 1.65 |



| | Levels of End Semester Examination | | | | | |
|---------|---|--|--|--|--|--|
| Level 1 | Below 40 % of students scoring more than average marks | | | | | |
| Level 2 | 40-59.99 % of students scored more than average marks | | | | | |
| Level 3 | 60 % and above students scoring more than average marks | | | | | |
| | Levels of Continuous Internal Assessment | | | | | |
| Level 1 | Below 40 % of students scoring more than average marks | | | | | |
| Level 2 | 40-59.99 % of students scoring more than average marks | | | | | |
| Level 3 | 60 % and above students scoring more than average marks | | | | | |

| Average Attainment by Direct Method | Average Attainment by Indirect Method | 70% of Average Attainment by direct method | 30 % of Average Attainment by indirect method | Average | Attainment Level |
|---|---|---|---|---------|------------------|
| 1.65 | 3 | 1.16 | 0.9 | 2.06 | 4 |

| Program Outcome Level | Target Attainment |
|--------------------------|----------------------|
| Level 1 | 0.5 - 1.0 |
| Level 2 | 1.0 - 1.5 |
| Level 3 | 1.5 - 2.0 |
| Level 4 | 2.0 - 2.5 |
| Level 5 | 2.5 - 3.0 |



Tuljaram Chaturchand College of Arts, Science & Commerce, Baramati (Autonomous)

Course and Program Outcome Attainment

Department of Economics

Under Graduate Program: B.A.Economics

| Sem | Course Code | Course Title | Total No.of Students | % of Students above 60 % in ESE | Level of Attainment ESE | 60 % Attainment Level in enditerm exam (I) | % of Students above 60 % in CIA | Level of Attain ment CIA | 40 % Attainment Level in CIA exam (II) | Attain ment of Course (I+II) |
|-----|----------------|--------------------------------------|-------------------------|---|-------------------------------|--|--|-----------------------------------|--|---------------------------------------|
| V | ECOGEN3501 | ECONOMIC DEVELOPMENT AND PLANNING-I | 62 | 20.97 | 1 | 0.6 | 64.52 | 3 | 1.2 | 1.8 |
| | ECOSPL3502 | INTERNATIONAL ECONOMICS-I | 32 | 9.38 | 1 | 0.6 | 75 | 3 | 1.2 | 1.8 |
| | ECOSPL3503 | ELEMENTARY QUANTITATIVE TECHNIQUE-I | 32 | 15.62 | 1 | 0.6 | 53.12 | 2 | 0.8 | 1.4 |
| VI | ECOGEN3601 | ECONOMIC DEVELOPMENT AND PLANNING-II | 62 | 12.9 | 1 | 0.6 | 58.06 | 2 | 0.8 | 1.4 |
| | ECOSPL3602 | INTERNATIONAL ECONOMICS-II | 32 | 18.75 | 1 | 0.6 | 75 | 3 | 1.2 | 1.8 |
| | ECOSPL3603 | ELEMENTARY QUANTITATIVE TECHNIQUE-II | 32 | 21.88 | 1 | 0.6 | 40.62 | 2 | 0.8 | 1.4 |
| | | Total | 252 | 99.5 | 6 | 3.6 | 366.32 | 15 | 6 | 9.6 |
| | | Average | 42 | 16.58 | 1 | 0.6 | 61.05 | 2.5 | 1 | 1.6 |



| | Levels of End Semester Examination | | | | | |
|---------|---|--|--|--|--|--|
| Level 1 | Below 40 % of students scoring more than average marks | | | | | |
| Level 2 | 40-59.99 % of students scored more than average marks | | | | | |
| Level 3 | 60 % and above students scoring more than average marks | | | | | |
| | Levels of Continuous Internal Assessment | | | | | |
| Level 1 | Below 40 % of students scoring more than average marks | | | | | |
| Level 2 | 40-59.99 % of students scoring more than average marks | | | | | |
| Level 3 | 60 % and above students scoring more than average marks | | | | | |

| Average Attainment by Direct Method | Average Attainment by Indirect Method | 70% of Average Attainment by direct method | 30 % of Average Attainment by indirect method | Average | Attainment Level |
|---|---|---|---|---------|------------------|
| 1.6 | 3 | 1.12 | 0.9 | 2.02 | 4 |

| Program Outcome Level | Target Attainment |
|--------------------------|----------------------|
| Level 1 | 0.5 - 1.0 |
| Level 2 | 1.0 - 1.5 |
| Level 3 | 1.5 - 2.0 |
| Level 4 | 2.0 - 2.5 |
| Level 5 | 2.5 - 3.0 |





Tuljaram Chaturchand College of Arts, Science & Commerce, Baramati (Autonomous) Course and Program Outcome Attainment

Department of Electronics

Under Graduate Program : B.Sc.Electronics

| Sem | Course Code | Course Title | Total No.of Students | % of Students above 60 % in ESE | Level of Attainment ESE | 60 % Attainment Level in end⊪term exam (I) | % of Students above 60 % in CIA | Level of Attain ment CIA | 40 % Attainment Level in CIA exam (II) | Attain ment of Course (I+II) |
|-----|----------------|--|-------------------------|---|-------------------------------|--|--|-----------------------------------|--|---------------------------------------|
| V | ELE3501 | ADVANCED DIGITAL SYSTEM DESIGN USING VERILOG | 10 | 10 | 1 | 0.6 | 100 | 3 | 1.2 | 1.8 |
| | ELE3502 | 8051 MICROCONTROLLER | 10 | 10 | 1 | 0.6 | 100 | 3 | 1.2 | 1.8 |
| | ELE3503 | ANALOG CIRCUIT DESIGN AND APPLICATIONS OF LINEAR ICS | 10 | 10 | 1 | 0.6 | 100 | 3 | 1.2 | 1.8 |
| | ELE3504 | PRINCIPLES OF SEMICONDUCTOR DEVICES | 10 | 10 | 1 | 0.6 | 100 | 3 | 1.2 | 1.8 |
| | ELE3505 | FUNDAMENTALS OF 'C' PROGRAMMING | 10 | 10 | 1 | 0.6 | 100 | 3 | 1.2 | 1.8 |
| | ELE3506 | OPTICAL FIBER COMMUNICATION | 10 | 10 | 1 | 0.6 | 100 | 3 | 1.2 | 1.8 |
| | ELE3507 | ELECTRONICS PRACTICAL-I | 10 | 100 | 3 | 1.8 | 100 | 3 | 1.2 | 3 |
| | ELE3508 | ELECTRONICS PRACTICAL – II | 10 | 80 | 3 | 1.8 | 100 | 3 | 1.2 | 3 |
| | ELE3509 | ELECTRONICS PRACTICAL – III (PROJECT) | 10 | 90 | 3 | 1.8 | 100 | 3 | 1.2 | 3 |
| VI | ELE3601 | ADVANCED COMMUNICATION SYSTEMS | 10 | 30 | 1 | 0.6 | 100 | 3 | 1.2 | 1.8 |
| | ELE3602 | 8051 'C' PROGRAMMING AND EMBEDDED SYSTEMS | 10 | 10 | 1 | 0.6 | 100 | 3 | 1.2 | 1.8 |
| | ELE3603 | POWER DEVICES AND CIRCUITS | 10 | 20 | 1 | 0.6 | 100 | 3 | 1.2 | 1.8 |
| | ELE3604 | FOUNDATION OF NANO ELECTRONICS | 10 | 30 | 1 | 0.6 | 100 | 3 | 1.2 | 1.8 |
| | ELE3605 | MATHEMATICAL METHODS AND CIRCUIT SIMULATION USING MATLAB | 10 | 30 | 1 | 0.6 | 100 | 3 | 1.2 | 1.8 |
| | ELE3606 | INDUSTRIAL AUTOMATION | 10 | 90 | 3 | 1.8 | 100 | 3 | 1.2 | 3 |
| | ELE3607 | ELECTRONICS PRACTICAL - I | 10 | 100 | 3 | 1.8 | 100 | 3 | 1.2 | 3 |
| | ELE3608 | ELECTRONICS PRACTICAL – II | 10 | 100 | 3 | 1.8 | 100 | 3 | 1.2 | 3 |
| | ELE3609 | ELECTRONICS PRACTICAL – III (PROJECT) | 10 | 100 | 3 | 1.8 | 100 | 3 | 1.2 | 3 |
| | | | | | | | | | | |

| Total | 180 | 730 | 27 | 16.2 | 1800 | 54 | 21.6 | 37.8 |
|---------|-----|-------|-----|------|------|----|------|------|
| Average | 10 | 40.56 | 1.5 | 0.9 | 100 | 3 | 1.2 | 2.1 |



| | Levels of End Semester Examination | | | | | |
|---------|---|--|--|--|--|--|
| Level 1 | Below 40 % of students scoring more than average marks | | | | | |
| Level 2 | 40-59.99 % of students scored more than average marks | | | | | |
| Level 3 | 60 % and above students scoring more than average marks | | | | | |
| | Levels of Continuous Internal Assessment | | | | | |
| Level 1 | Below 40 % of students scoring more than average marks | | | | | |
| Level 2 | 40-59.99 % of students scoring more than average marks | | | | | |
| Level 3 | 60 % and above students scoring more than average marks | | | | | |

| Average Attainment by Direct Method | Average Attainment by Indirect Method | 70% of Average Attainment by direct method | 30 % of Average Attainment by indirect method | Average | Attainment Level |
|---|---|---|---|---------|------------------|
| 2.1 | 3 | 1.47 | 0.9 | 2.37 | 4 |

| Program Outcome Level | Target Attainment |
|--------------------------|----------------------|
| Level 1 | 0.5 - 1.0 |
| Level 2 | 1.0 - 1.5 |
| Level 3 | 1.5 - 2.0 |
| Level 4 | 2.0 - 2.5 |
| Level 5 | 2.5 - 3.0 |



Tuljaram Chaturchand College of Arts, Science & Commerce, Baramati (Autonomous)

Course and Program Outcome Attainment

Department of English

Under Graduate Program: B.A.English


| Sem | Course Code | Course Title | Total No.of Students | % of Students above 60 % in ESE | Level of Attainment ESE | 60 % Attainment Level in enditerm exam (I) | % of Students above 60 % in CIA | Level of Attain ment CIA | 40 % Attainment Level in CIA exam (II) | Attain ment of Course (I+II) |
|-----|----------------|---|-------------------------|---|-------------------------------|--|--|-----------------------------------|--|---------------------------------------|
| ٧ | ENGCO3501 | COMPULSORY ENGLISH | 167 | 4.79 | 1 | 0.6 | 37.72 | 1 | 0.4 | 1 |
| | ENGGEN3502 | ADVANCED STUDY OF ENGLISH LANGUAGE AND LITERATURE | 14 | 21.43 | 1 | 0.6 | 42.86 | 2 | 0.8 | 1.4 |
| | ENGSPL3503 | APPRECIATING NOVEL | 5 | 40 | 2 | 1.2 | 60 | 3 | 1.2 | 2.4 |
| | ENGSPL3504 | INTRODUCTION TO LITERARY CRITICISM | 5 | 40 | 2 | 1.2 | 100 | 3 | 1.2 | 2.4 |
| VI | ENGCO3601 | COMPULSORY ENGLISH | 167 | 7.78 | 1 | 0.6 | 27.54 | 1 | 0.4 | 1 |
| | ENGGE3602 | ADVANCED STUDY OF ENGLISHLANGUAGE AND LITERATURE | 14 | 42.86 | 2 | 1.2 | 35.71 | 1 | 0.4 | 1.6 |
| | ENGSPL3603 | APPRECIATING NOVEL | 5 | 60 | 3 | 1.8 | 100 | 3 | 1.2 | 3 |
| | ENGSPL3604 | INTRODUCTION TO LITERARY CRITICISM | 5 | 40 | 2 | 1.2 | 100 | 3 | 1.2 | 2.4 |
| | | Total | 382 | 256.86 | 14 | 8.4 | 503.83 | 17 | 6.8 | 15.2 |
| | | Average | 47.75 | 32.11 | 1.75 | 1.05 | 62.98 | 2.12 | 0.85 | 1.9 |



| | Levels of End Semester Examination | | | | |
|---------|---|--|--|--|--|
| Level 1 | Below 40 % of students scoring more than average marks | | | | |
| Level 2 | 40-59.99 % of students scored more than average marks | | | | |
| Level 3 | 60 % and above students scoring more than average marks | | | | |
| | Levels of Continuous Internal Assessment | | | | |
| Level 1 | Below 40 % of students scoring more than average marks | | | | |
| Level 2 | 40-59.99 % of students scoring more than average marks | | | | |
| Level 3 | 60 % and above students scoring more than average marks | | | | |

| Average Attainment by Direct Method | Average Attainment by Indirect Method | 70% of Average Attainment by direct method | 30 % of Average Attainment by indirect method | Average | Attainment Level |
|---|---|---|---|---------|------------------|
| 1.9 | 3 | 1.33 | 0.9 | 2.23 | 4 |

| Program Outcome Level | Target Attainment |
|--------------------------|----------------------|
| Level 1 | 0.5 - 1.0 |
| Level 2 | 1.0 - 1.5 |
| Level 3 | 1.5 - 2.0 |
| Level 4 | 2.0 - 2.5 |
| Level 5 | 2.5 - 3.0 |



Tuljaram Chaturchand College of Arts, Science & Commerce, Baramati (Autonomous)

Course and Program Outcome Attainment

Department of Geography

Under Graduate Program: B.A.Geography


| Sem | Course Code | Course Title | Total No.of Students | % of Students above 60 % in ESE | Level of Attainment ESE | ! | % of Students above 60 % in CIA | ment | 40 % Attainment Level in CIA exam (II) | Attain ment of Course (I+II) |
|-----|----------------|---|-------------------------|---|-------------------------------|-----|--|------|--|---------------------------------------|
| ٧ | GEOGEN3501 | GEOGRAPHY OF TOURISM-I | 45 | 62.22 | 3 | 1.8 | 80 | 3 | 1.2 | 3 |
| | GEOSPL3502 | PHYSICAL GEOGRAPHY OF INDIA | 17 | 58.82 | 2 | 1.2 | 58.82 | 2 | 0.8 | 2 |
| | GEOSPL3503 | PRACTICAL IN MAP READING AND MAP MAKING | 17 | 47.06 | 2 | 1.2 | 41.18 | 2 | 0.8 | 2 |
| VI | GEOGEN3601 | GEOGRAPHY OF TOURISM-II | 45 | 71.11 | 3 | 1.8 | 80 | 3 | 1.2 | 3 |
| | GEOSPL3602 | HUMAN GEOGRAPHY OF INDIA | 17 | 52.94 | 2 | 1.2 | 76.47 | 3 | 1.2 | 2.4 |
| | GEOSPL3603 | PRACTICAL IN STATISTICAL TECHNIQUES | 17 | 47.06 | 2 | 1.2 | 94.12 | 3 | 1.2 | 2.4 |
| | | Total | 158 | 339.21 | 14 | 8.4 | 430.59 | 16 | 6.4 | 14.8 |
| | | Average | 26.33 | 56.54 | 2.33 | 1.4 | 71.76 | 2.67 | 1.07 | 2.47 |



| | Levels of End Semester Examination | | | | |
|---------|---|--|--|--|--|
| Level 1 | Below 40 % of students scoring more than average marks | | | | |
| Level 2 | 40-59.99 % of students scored more than average marks | | | | |
| Level 3 | 60 % and above students scoring more than average marks | | | | |
| | Levels of Continuous Internal Assessment | | | | |
| Level 1 | Below 40 % of students scoring more than average marks | | | | |
| Level 2 | 40-59.99 % of students scoring more than average marks | | | | |
| Level 3 | 60 % and above students scoring more than average marks | | | | |

| Average Attainment by Direct Method | Average Attainment by Indirect Method | 70% of Average Attainment by direct method | 30 % of Average Attainment by indirect method | Average | Attainment Level |
|---|---|---|---|---------|------------------|
| 2.47 | 3 | 1.73 | 0.9 | 2.63 | 5 |

| Program Outcome Level | Target Attainment |
|--------------------------|----------------------|
| Level 1 | 0.5 - 1.0 |
| Level 2 | 1.0 - 1.5 |
| Level 3 | 1.5 - 2.0 |
| Level 4 | 2.0 - 2.5 |
| Level 5 | 2.5 - 3.0 |



Tuljaram Chaturchand College of Arts, Science & Commerce, Baramati (Autonomous)

Course and Program Outcome Attainment Department of Hindi

Under Graduate Program : B.A.Hindi


| Sem | Course Code | Course Title | Total No.of Students | % of Students above 60 % in ESE | Level of Attainment ESE | 1 1 ! | % of Students above 60 % in CIA | | 40 % Attainment Level in CIA exam (II) | Attain ment of Course (I+II) |
|------|----------------|-------------------------|-------------------------|---|-------------------------------|-------|--|----|--|---------------------------------------|
| V | HINGEN3501 | HINDI SAMANYA | 30 | 10 | 1 | 0.6 | 83.33 | 3 | 1.2 | 1.8 |
| HINS | SPL3502 | HINDI SAHITYA KA ITIHAS | 5 | 1 | 1 | 0/6 | 80 | 3 | 1.2 | 1.8 |
| HINS | SPL3503 | HINDI BHASHA KA VIKAS | 5 | 20 | 1 | 0.6 | 100 | 3 | 1.2 | 1.8 |
| VI | HINGEN3601 | HINDI SAMANYA | 30 | 30 | 1 | 0.6 | 73.33 | 3 | 1.2 | 1.8 |
| HINS | SPL3602 | HINDI SAHITYA KA ITIHAS | 5 | 20 | 1 | 0.6 | 60 | 3 | 1.2 | 1.8 |
| HINS | SPL3603 | HINDI BHASHA KA VIKAS | 5 | 20 | 1 | 0.6 | 80 | 3 | 1.2 | 1.8 |
| | | Total | 80 | 100 | 5 | 3 | 476.66 | 18 | 7.2 | 10.2 |
| | | Average | 13.33 | 16.67 | 0.83 | 0.5 | 79.44 | 3 | 1.2 | 1.7 |



| Levels of End Semester Examination | | | | |
|--|---|--|--|--|
| Level 1 | Below 40 % of students scoring more than average marks | | | |
| Level 2 | 40-59.99 % of students scored more than average marks | | | |
| Level 3 | 60 % and above students scoring more than average marks | | | |
| | Levels of Continuous Internal Assessment | | | |
| Level 1 | Below 40 % of students scoring more than average marks | | | |
| Level 2 40-59.99 % of students scoring more than average marks | | | | |
| Level 3 | 60 % and above students scoring more than average marks | | | |

| Average Attainment by Direct Method | Average Attainment by Indirect Method | 70% of Average Attainment by direct method | 30 % of Average Attainment by indirect method | Average | Attainment Level |
|---|---|---|---|---------|------------------|
| 1.7 | 3 | 1.19 | 0.9 | 2.09 | 4 |

| Program Outcome Level | Target Attainment |
|--------------------------|----------------------|
| Level 1 | 0.5 - 1.0 |
| Level 2 | 1.0 - 1.5 |
| Level 3 | 1.5 - 2.0 |
| Level 4 | 2.0 - 2.5 |
| Level 5 | 2.5 - 3.0 |



Tuljaram Chaturchand College of Arts, Science & Commerce, Baramati (Autonomous)

Course and Program Outcome Attainment

Department of History

Under Graduate Program: B.A.History

Attainment of Course Outcomes (Direct Attainment) for Academic Year 2022 - 2023

| Sem | Course Code | Course Title | | % of Students above 60 % in ESE | Level of Attainment ESE | I II! | % of Students above 60 % in CIA | ment | 40 % Attainment Level in CIA exam (II) | Attain ment of Course (I+II) |
|-----|----------------|--|-------|---|-------------------------------|-------|--|------|--|---------------------------------------|
| ٧ | HISGEN3501 | HISTORY OF THE WORLD IN 20TH CENTURY (1914-1992) PART I | 72 | 19.44 | 1 | 0.6 | 63.89 | 3 | 1.2 | 1.8 |
| | HISSPL3502 | INTRODUCTION TO HISTORY PART I | 11 | 45.45 | 2 | 1.2 | 54.55 | 2 | 0.8 | 2 |
| | HISSPL3503 | HISTORY OF ASIA IN 20TH CENTURY (1914-1992) PART I | 11 | 54.55 | 2 | 1.2 | 63.64 | 3 | 1.2 | 2.4 |
| VI | HISGEN3601 | HISTORY OF THE WORLD IN 20TH CENTURY (1914-1992) PART II | 72 | 41.67 | 2 | 1.2 | 81.94 | 3 | 1.2 | 2.4 |
| | HISSPL3602 | INTRODUCTION TO HISTORY PART II | 11 | 27.27 | 1 | 0.6 | 100 | 3 | 1.2 | 1.8 |
| | HISSPL3603 | HISTORY OF ASIA IN 20TH CENTURY (1914-1992) PART II | 11 | 54.55 | 2 | 1.2 | 100 | 3 | 1.2 | 2.4 |
| | | Total | 188 | 242.93 | 10 | 6 | 464.02 | 17 | 6.8 | 12.8 |
| | | Average | 31.33 | 40.49 | 1.67 | 1 | 77.34 | 2.83 | 1.13 | 2.13 |



| | Levels of End Semester Examination | | | | |
|---------|--|--|--|--|--|
| Level 1 | 1 Below 40 % of students scoring more than average marks | | | | |
| Level 2 | 40-59.99 % of students scored more than average marks | | | | |
| Level 3 | 60 % and above students scoring more than average marks | | | | |
| | Levels of Continuous Internal Assessment | | | | |
| Level 1 | Below 40 % of students scoring more than average marks | | | | |
| Level 2 | 40-59.99 % of students scoring more than average marks | | | | |
| Level 3 | 60 % and above students scoring more than average marks | | | | |

| Average Attainment by Direct Method | Average Attainment by Indirect Method | 70% of Average Attainment by direct method | 30 % of Average Attainment by indirect method | Average | Attainment Level |
|---|---|---|---|---------|------------------|
| 2.13 | 3 | 1.49 | 0.9 | 2.39 | 4 |

| Program Outcome Level | Target Attainment |
|--------------------------|----------------------|
| Level 1 | 0.5 - 1.0 |
| Level 2 | 1.0 - 1.5 |
| Level 3 | 1.5 - 2.0 |
| Level 4 | 2.0 - 2.5 |
| Level 5 | 2.5 - 3.0 |



Tuljaram Chaturchand College of Arts, Science & Commerce, Baramati (Autonomous)

Course and Program Outcome Attainment

Department of Logic

Under Graduate Program: B.A.Logic

Attainment of Course Outcomes (Direct Attainment) for Academic Year 2022 - 2023


| Sem | Course Code | Course Title | Total No.of Students | % of Students above 60 % in ESE | Level of Attainment ESE | Level in | % of Students above 60 % in CIA | ment | 40 % Attainment Level in CIA exam (II) | Attain ment of Course (I+II) |
|-----|----------------|--------------------------------------|-------------------------|---|-------------------------------|----------|--|------|--|---------------------------------------|
| V | LOGGEN3501 | LOGIC: METHODOLOGY OF SOCIAL SCIENCE | 12 | 33.33 | 1 | 0.6 | 75 | 3 | 1.2 | 1.8 |
| VI | LOGGEN3601 | LOGIC: METHODOLOGY OF SOCIAL SCIENCE | 12 | 16.67 | 1 | 0.6 | 83.33 | 3 | 1.2 | 1.8 |
| | • | Total | 24 | 50 | 2 | 1.2 | 158.33 | 6 | 2.4 | 3.6 |
| | | Average | 12 | 25 | 1 | 0.6 | 79.16 | 3 | 1.2 | 1.8 |



| | Levels of End Semester Examination | | | | |
|---------|--|--|--|--|--|
| Level 1 | 1 Below 40 % of students scoring more than average marks | | | | |
| Level 2 | 40-59.99 % of students scored more than average marks | | | | |
| Level 3 | 60 % and above students scoring more than average marks | | | | |
| | Levels of Continuous Internal Assessment | | | | |
| Level 1 | Below 40 % of students scoring more than average marks | | | | |
| Level 2 | 40-59.99 % of students scoring more than average marks | | | | |
| Level 3 | 60 % and above students scoring more than average marks | | | | |

| Average Attainment by Direct Method | Average Attainment by Indirect Method | 70% of Average Attainment by direct method | 30 % of Average Attainment by indirect method | Average | Attainment Level |
|---|---|---|---|---------|------------------|
| 1.8 | 3 | 1.26 | 0.9 | 2.16 | 4 |

| Program Outcome Level | Target Attainment |
|--------------------------|----------------------|
| Level 1 | 0.5 - 1.0 |
| Level 2 | 1.0 - 1.5 |
| Level 3 | 1.5 - 2.0 |
| Level 4 | 2.0 - 2.5 |
| Level 5 | 2.5 - 3.0 |



Tuljaram Chaturchand College of Arts, Science & Commerce, Baramati (Autonomous)

Course and Program Outcome Attainment

Department of Marathi

Under Graduate Program: B.A.Marathi

Attainment of Course Outcomes (Direct Attainment) for Academic Year 2022 - 2023


| Sem | Course Code | Course Title | Total No.of Students | % of Students above 60 % in ESE | Level of Attainment ESE | | % of Students above 60 % in CIA | Level of Attain ment CIA | 40 % Attainment Level in CIA exam (II) | Attain ment of Course (I+II) |
|-----|----------------|--|-------------------------|---|-------------------------------|-----|--|-----------------------------------|--|---------------------------------------|
| ٧ | MARGEN3501 | ADHUNIK MARATHI SAHITYA PRAKARANCHA ABHYAS | 55 | 21.82 | 1 | 0.6 | 60 | 3 | 1.2 | 1.8 |
| | MARSPL3502 | SAHITYAVICHAR | 14 | 42.86 | 2 | 1.2 | 64.29 | 3 | 1.2 | 2.4 |
| | MARSPL3503 | MARATHICHA BHASHIK ABHYAS (ETIHASIK) | 14 | 28.57 | 1 | 0.6 | 42.86 | 2 | 0.8 | 1.4 |
| VI | MARGEN3601 | ADHUNIK MARATHI SAHITYA PRAKARANCHA ABHYAS | 55 | 50.91 | 2 | 1.2 | 89.09 | 3 | 1.2 | 2.4 |
| | MARSPL3602 | SAHITYAVICHAR | 14 | 50 | 2 | 1.2 | 85.71 | 3 | 1.2 | 2.4 |
| | MARSPL3603 | MARATHICHA BHASHIK ABHYAS (ETIHASIK) | 14 | 28.57 | 1 | 0.6 | 85.71 | 3 | 1.2 | 1.8 |
| | | Total | 166 | 222.73 | 9 | 5.4 | 427.66 | 17 | 6.8 | 12.2 |
| | | Average | 27.67 | 37.12 | 1.5 | 0.9 | 71.28 | 2.83 | 1.13 | 2.03 |



| Levels of End Semester Examination | | | | |
|---|--|--|--|--|
| Level 1 | I 1 Below 40 % of students scoring more than average marks | | | |
| Level 2 | 40-59.99 % of students scored more than average marks | | | |
| Level 3 | 60 % and above students scoring more than average marks | | | |
| | Levels of Continuous Internal Assessment | | | |
| Level 1 | Below 40 % of students scoring more than average marks | | | |
| Level 2 40-59.99 % of students scoring more than average marks | | | | |
| Level 3 60 % and above students scoring more than average marks | | | | |

| Average Attainment by Direct Method | Average Attainment by Indirect Method | 70% of Average Attainment by direct method | 30 % of Average Attainment by indirect method | Average | Attainment Level |
|---|---|---|---|---------|------------------|
| 2.03 | 3 | 1.42 | 0.9 | 2.32 | 4 |

| Program Outcome Level | Target Attainment |
|--------------------------|----------------------|
| Level 1 | 0.5 - 1.0 |
| Level 2 | 1.0 - 1.5 |
| Level 3 | 1.5 - 2.0 |
| Level 4 | 2.0 - 2.5 |
| Level 5 | 2.5 - 3.0 |





Tuljaram Chaturchand College of Arts, Science & Commerce, Baramati (Autonomous)

Course and Program Outcome Attainment Department of Mathematics

Under Graduate Program : B.Sc.Mathematics

| Sem | Course Code | Course Title | Total No.of Students | % of Students above 60 % in ESE | Level of Attainment ESE | 60 % Attainment Level in end⊓term exam (I) | % of Students above 60 % in CIA | Level of Attain ment CIA | 40 % Attainment Level in CIA exam (II) | Attain ment of Course (I+II) |
|-----|----------------|--------------------------------|-------------------------|---|-------------------------------|--|--|-----------------------------------|--|---------------------------------------|
| V | MAT3501 | METRIC SPACES | 11 | 36.36 | 1 | 0.6 | 100 | 3 | 1.2 | 1.8 |
| | MAT3502 | REAL ANALYSIS I | 11 | 27.27 | 1 | 0.6 | 90.91 | 3 | 1.2 | 1.8 |
| | MAT3503 | GROUP THEORY | 11 | 45.45 | 2 | 1.2 | 81.82 | 3 | 1.2 | 2.4 |
| | MAT3504 | ORDINARY DIFFERENTIAL EQUATION | 11 | 54.55 | 2 | 1.2 | 72.73 | 3 | 1.2 | 2.4 |
| | MAT3505 | OPERATION RESEARCH | 11 | 54.55 | 2 | 1.2 | 100 | 3 | 1.2 | 2.4 |
| | MAT3506 | NUMBER THEORY | 11 | 18.18 | 1 | 0.6 | 100 | 3 | 1.2 | 1.8 |
| | MAT3507 | MATHEMATICS PRACTICAL-I | 11 | 72.73 | 3 | 1.8 | 100 | 3 | 1.2 | 3 |
| | MAT3508 | MATHEMATICS PRACTICAL – II | 11 | 63.64 | 3 | 1.8 | 100 | 3 | 1.2 | 3 |
| | MAT3509 | MATHEMATICS PRACTICAL-III | 11 | 63.64 | 3 | 1.8 | 100 | 3 | 1.2 | 3 |
| VI | MAT3601 | COMPLEX ANALYSIS | 11 | 63.64 | 3 | 1.8 | 100 | 3 | 1.2 | 3 |
| | MAT3602 | REAL ANALYSIS II | 11 | 45.45 | 2 | 1.2 | 100 | 3 | 1.2 | 2.4 |
| | MAT3603 | RING THEORY | 11 | 54.55 | 2 | 1.2 | 90.91 | 3 | 1.2 | 2.4 |
| | MAT3604 | PARTIAL DIFFERENTIAL EQUATION | 11 | 63.64 | 3 | 1.8 | 90.91 | 3 | 1.2 | 3 |
| | MAT3605 | OPTIMIZATION TECHNIQUES | 11 | 81.82 | 3 | 1.8 | 100 | 3 | 1.2 | 3 |
| | MAT3606 | LEBESGUE INTEGRATION | 11 | 63.64 | 3 | 1.8 | 100 | 3 | 1.2 | 3 |
| | MAT3607 | MATHEMATICS PRACTICAL - I | 11 | 90.91 | 3 | 1.8 | 100 | 3 | 1.2 | 3 |
| | MAT3608 | MATHEMATICS PRACTICAL – II | 11 | 81.82 | 3 | 1.8 | 100 | 3 | 1.2 | 3 |
| | MAT3609 | PROJECT | 11 | 100 | 3 | 1.8 | 100 | 3 | 1.2 | 3 |
| | | | | | | | | | | |


| Total | 198 | 1081.84 | 43 | 25.8 | 727.28 | 54 | 21.6 | 47.4 |
|---------|-----|---------|------|------|--------|----|------|------|
| Average | 11 | 60.1 | 2.39 | 1.43 | 95.96 | 3 | 1.2 | 2.63 |



| | Levels of End Semester Examination |
|---------|---|
| Level 1 | Below 40 % of students scoring more than average marks |
| Level 2 | 40-59.99 % of students scored more than average marks |
| Level 3 | 60 % and above students scoring more than average marks |
| | Levels of Continuous Internal Assessment |
| Level 1 | Below 40 % of students scoring more than average marks |
| Level 2 | 40-59.99 % of students scoring more than average marks |
| Level 3 | 60 % and above students scoring more than average marks |

| Average Attainment by Direct Method | Average Attainment by Indirect Method | 70% of Average Attainment by direct method | 30 % of Average Attainment by indirect method | Average | Attainment Level |
|---|---|---|---|---------|------------------|
| 2.63 | 3 | 1.84 | 0.9 | 2.74 | 5 |

| Program Outcome Level | Target Attainment |
|--------------------------|----------------------|
| Level 1 | 0.5 - 1.0 |
| Level 2 | 1.0 - 1.5 |
| Level 3 | 1.5 - 2.0 |
| Level 4 | 2.0 - 2.5 |
| Level 5 | 2.5 - 3.0 |







Tuljaram Chaturchand College of Arts, Science & Commerce, Baramati (Autonomous)

Course and Program Outcome Attainment

Department of Microbiology

Under Graduate Program : B.Sc.Microbiology

| Sem | Course Code | Course Title | Total No.of Students | % of Students above 60 % in ESE | Level of Attainment ESE | 60 % Attainment Level in enditerm exam (I) | % of Students above 60 % in CIA | , | 40 % Attainment Level in CIA exam (II) | Attain ment of Course (I+II) |
|-----|----------------|---|-------------------------|---|-------------------------------|--|--|---|--|---------------------------------------|
| ٧ | MICRO3501 | MEDICAL MICROBIOLOGY-I | 46 | 32.61 | 1 | 0.6 | 100 | 3 | 1.2 | 1.8 |
| | MICRO3502 | GENETICS AND MOLECULAR BIOLOGY- I | 46 | 36.96 | 1 | 0.6 | 100 | 3 | 1.2 | 1.8 |
| | MICRO3503 | ENZYMOLOGY | 46 | 6.52 | 1 | 0.6 | 100 | 3 | 1.2 | 1.8 |
| | MICRO3504 | IMMUNOLOGY – I | 46 | 2.17 | 1 | 0.6 | 100 | 3 | 1.2 | 1.8 |
| | MICRO3505 | FERMENTATION TECHNOLOGY-I | 46 | 8.7 | 1 | 0.6 | 100 | 3 | 1.2 | 1.8 |
| | MICRO3506 | FOOD AND DAIRY MICROBIOLOGY | 46 | 15.22 | 1 | 0.6 | 100 | 3 | 1.2 | 1.8 |
| | MICRO3507 | MICROBIOLOGY PRACTICAL-I | 46 | 86.96 | 3 | 1.8 | 100 | 3 | 1.2 | 3 |
| | MICRO3508 | MICROBIOLOGY PRACTICAL-II | 46 | 86.96 | 3 | 1.8 | 95.65 | 3 | 1.2 | 3 |
| | MICRO3509 | MICROBIOLOGY PRACTICAL-III | 46 | 89.13 | 3 | 1.8 | 95.65 | 3 | 1.2 | 3 |
| VI | MICRO3601 | MEDICAL MICROBIOLOGY-II | 46 | 21.74 | 1 | 0.6 | 100 | 3 | 1.2 | 1.8 |
| | MICRO3602 | GENETICS AND MOLECULAR BIOLOGY- II | 46 | 43.48 | 2 | 1.2 | 100 | 3 | 1.2 | 2.4 |
| | MICRO3603 | METABOLISM | 46 | 10.87 | 1 | 0.6 | 89.13 | 3 | 1.2 | 1.8 |
| | MICRO3604 | IMMUNOLOGY – II | 46 | 26.09 | 1 | 0.6 | 97.83 | 3 | 1.2 | 1.8 |
| | MICRO3605 | FERMENTATION TECHNOLOGY-II | 46 | 41.3 | 2 | 1.2 | 100 | 3 | 1.2 | 2.4 |
| | MICRO3606 | AGRICULTURAL AND ENVIRONMENTAL MICROBIOLOGY | 46 | 23.91 | 1 | 0.6 | 97.83 | 3 | 1.2 | 1.8 |
| | MICRO3607 | MICROBIOLOGY PRACTICAL - IV | 46 | 97.83 | 3 | 1.8 | 97.83 | 3 | 1.2 | 3 |
| | MICRO3608 | MICROBIOLOGY PRACTICAL - V | 46 | 97.83 | 3 | 1.8 | 97.83 | 3 | 1.2 | 3 |
| | MICRO3609 | PROJECT | 46 | 97.83 | 3 | 1.8 | 97.83 | 3 | 1.2 | 3 |
| | | | | | | | | | | |

| | Total | 828 | 826.11 | 32 | 19.2 | 769.58 | 54 | 21.6 | 40.8 |
|--|---------|-----|--------|------|------|--------|----|------|------|
| | Average | 46 | 45.9 | 1.78 | 1.07 | 98.31 | 3 | 1.2 | 2.27 |



| | Levels of End Semester Examination |
|---------|---|
| Level 1 | Below 40 % of students scoring more than average marks |
| Level 2 | 40-59.99 % of students scored more than average marks |
| Level 3 | 60 % and above students scoring more than average marks |
| | Levels of Continuous Internal Assessment |
| Level 1 | Below 40 % of students scoring more than average marks |
| Level 2 | 40-59.99 % of students scoring more than average marks |
| Level 3 | 60 % and above students scoring more than average marks |

| Average Attainment by Direct Method | Average Attainment by Indirect Method | 70% of Average Attainment by direct method | 30 % of Average Attainment by indirect method | Average | Attainment Level |
|---|---|---|---|---------|------------------|
| 2.27 | 3 | 1.59 | 0.9 | 2.49 | 4 |

| Program Outcome Level | Target Attainment |
|--------------------------|----------------------|
| Level 1 | 0.5 - 1.0 |
| Level 2 | 1.0 - 1.5 |
| Level 3 | 1.5 - 2.0 |
| Level 4 | 2.0 - 2.5 |
| Level 5 | 2.5 - 3.0 |





Tuljaram Chaturchand College of Arts, Science & Commerce, Baramati (Autonomous)

Course and Program Outcome Attainment Department of Physics

Under Graduate Program : B.Sc.Physics

| Sem | Course Code | Course Title | Total No.of Students | % of Students above 60 % in ESE | Level of Attainment ESE | 60 % Attainment Level in end⊪term exam (I) | % of Students above 60 % in CIA | Level of Attain ment CIA | 40 % Attainment Level in CIA exam (II) | Attain ment of Course (I+II) |
|-----|----------------|------------------------------------|-------------------------|---|-------------------------------|--|--|-----------------------------------|--|---------------------------------------|
| ٧ | PHY3501 | MATHEMATICAL METHODS OF PHYSICS-II | 24 | 8.33 | 1 | 0.6 | 100 | 3 | 1.2 | 1.8 |
| | PHY3502 | CLASSICAL MECHANICS | 24 | 4.17 | 1 | 0.6 | 87.5 | 3 | 1.2 | 1.8 |
| | PHY3503 | OPTICS | 24 | 37.5 | 1 | 0.6 | 87.5 | 3 | 1.2 | 1.8 |
| | PHY3504 | SOLID STATE PHYSICS | 24 | 25 | 1 | 0.6 | 100 | 3 | 1.2 | 1.8 |
| | PHY3505 | ATOMIC AND MOLECULAR PHYSICS | 24 | 20.83 | 1 | 0.6 | 100 | 3 | 1.2 | 1.8 |
| | PHY3506A | ELEMENTS OF MATERIAL SCIENCE | 11 | 63.64 | 3 | 1.8 | 100 | 3 | 1.2 | 3 |
| | PHY3506B | RENEWABLE ENERGY SOURCES | 13 | 7.69 | 1 | 0.6 | 69.23 | 3 | 1.2 | 1.8 |
| | PHY3507 | PHYSICS PRACTICAL -I | 24 | 83.33 | 3 | 1.8 | 95.83 | 3 | 1.2 | 3 |
| | PHY3508 | PHYSICS PRACTICAL -II | 24 | 79.17 | 3 | 1.8 | 87.5 | 3 | 1.2 | 3 |
| | PHY3509 | PHYSICS PROJECT -I | 24 | 79.17 | 3 | 1.8 | 91.67 | 3 | 1.2 | 3 |
| VI | PHY3601 | ELECTRODYNAMICS | 24 | 33.33 | 1 | 0.6 | 100 | 3 | 1.2 | 1.8 |
| | PHY3602 | QUANTUM MECHANICS | 24 | 4.17 | 1 | 0.6 | 100 | 3 | 1.2 | 1.8 |
| | PHY3603 | STATISTICAL PHYSICS | 24 | 37.5 | 1 | 0.6 | 100 | 3 | 1.2 | 1.8 |
| | PHY3604 | NUCLEAR PHYSICS | 24 | 37.5 | 1 | 0.6 | 100 | 3 | 1.2 | 1.8 |
| | PHY3605(A) | ELECTRONICS II | 20 | 25 | 1 | 0.6 | 35 | 1 | 0.4 | 1 |
| | PHY3605(B) | ADVANCED ELECTRONICS | 4 | 50 | 2 | 1.2 | 100 | 3 | 1.2 | 2.4 |
| | PHY3606(A) | PHYSICS OF NANOMATERIALS | 11 | 100 | 3 | 1.8 | 100 | 3 | 1.2 | 3 |
| | PHY3606(B) | SOLAR ENERGY CONVERSION DEVICES | 13 | 38.46 | 1 | 0.6 | 92.31 | 3 | 1.2 | 1.8 |
| | PHY3607 | PHYSICS PRACTICAL -III | 24 | 79.17 | 3 | 1.8 | 100 | 3 | 1.2 | 3 |


| VI | PHY3608 | PHYSICS PRACTICAL -IV | 24 | 83.33 | 3 | 1.8 | 83.33 | 3 | 1.2 | 3 |
|----|---------|-----------------------|-------|--------|------|------|---------|-----|------|------|
| | PHY3609 | PHYSICS PROJECT - II | 24 | 75 | 3 | 1.8 | 100 | 3 | 1.2 | 3 |
| | | Total | 432 | 972.29 | 38 | 22.8 | 1929.87 | 61 | 24.4 | 47.2 |
| | | Average | 20.57 | 46.3 | 1.81 | 1.09 | 91.9 | 2.9 | 1.16 | 2.25 |



| Levels of End Semester Examination | | | | |
|--|---|--|--|--|
| Level 1 | Below 40 % of students scoring more than average marks | | | |
| Level 2 | 40-59.99 % of students scored more than average marks | | | |
| Level 3 | 60 % and above students scoring more than average marks | | | |
| Levels of Continuous Internal Assessment | | | | |
| Level 1 | Below 40 % of students scoring more than average marks | | | |
| Level 2 | 40-59.99 % of students scoring more than average marks | | | |
| Level 3 | 60 % and above students scoring more than average marks | | | |

| Average Attainment by Direct Method | Average Attainment by Indirect Method | 70% of Average Attainment by direct method | 30 % of Average Attainment by indirect method | Average | Attainment Level |
|---|---|---|---|---------|------------------|
| 2.25 | 3 | 1.58 | 0.9 | 2.48 | 4 |

| Program Outcome Level | Target Attainment |
|--------------------------|----------------------|
| Level 1 | 0.5 - 1.0 |
| Level 2 | 1.0 - 1.5 |
| Level 3 | 1.5 - 2.0 |
| Level 4 | 2.0 - 2.5 |
| Level 5 | 2.5 - 3.0 |



Tuljaram Chaturchand College of Arts, Science & Commerce, Baramati (Autonomous)

Course and Program Outcome Attainment

Department of Politics

Under Graduate Program: B.A.Politics

| Sem | Course Code | Course Title | Total No.of Students | % of Students above 60 % in ESE | Level of Attainment ESE | | % of Students above 60 % in CIA | | 40 % Attainment Level in CIA exam (II) | Attain ment of Course (I+II) |
|-----|----------------|------------------------|-------------------------|---|-------------------------------|-----|--|------|--|---------------------------------------|
| ٧ | POLGEN3501 | POLITICAL IDEOLOGIES | 91 | 6.59 | 1 | 0.6 | 35.16 | 1 | 0.4 | 1 |
| | POLSPL3502 | PUBLIC ADMINISTRATION | 50 | 8 | 1 | 0.6 | 44 | 2 | 8.0 | 1.4 |
| | POLSPL3503 | INTERNATIONAL POLITICS | 50 | 6 | 1 | 0.6 | 32 | 1 | 0.4 | 1 |
| VI | POLGEN 3601 | POLITICAL IDEOLOGIES | 91 | 20.88 | 1 | 0.6 | 43.96 | 2 | 0.8 | 1.4 |
| | POLSPL 3602 | PUBLIC ADMINISTRATION | 50 | 12 | 1 | 0.6 | 68 | 3 | 1.2 | 1.8 |
| | POLSPL 3603 | INTERNATIONAL POLITICS | 50 | 14 | 1 | 0.6 | 56 | 2 | 0.8 | 1.4 |
| | | Total | 382 | 67.47 | 6 | 3.6 | 279.12 | 11 | 4.4 | 8 |
| | | Average | 63.67 | 11.24 | 1 | 0.6 | 46.52 | 1.83 | 0.73 | 1.33 |



| Levels of End Semester Examination | | | | |
|--|---|--|--|--|
| Level 1 | Below 40 % of students scoring more than average marks | | | |
| Level 2 | 40-59.99 % of students scored more than average marks | | | |
| Level 3 | 60 % and above students scoring more than average marks | | | |
| Levels of Continuous Internal Assessment | | | | |
| Level 1 | Below 40 % of students scoring more than average marks | | | |
| Level 2 | 40-59.99 % of students scoring more than average marks | | | |
| Level 3 | 60 % and above students scoring more than average marks | | | |

| Average Attainment by Direct Method | Average Attainment by Indirect Method | 70% of Average Attainment by direct method | 30 % of Average Attainment by indirect method | Average | Attainment Level |
|---|---|---|---|---------|------------------|
| 1.33 | 3 | 0.93 | 0.9 | 1.83 | 3 |

| Program Outcome Level | Target Attainment |
|--------------------------|----------------------|
| Level 1 | 0.5 - 1.0 |
| Level 2 | 1.0 - 1.5 |
| Level 3 | 1.5 - 2.0 |
| Level 4 | 2.0 - 2.5 |
| Level 5 | 2.5 - 3.0 |



Tuljaram Chaturchand College of Arts, Science & Commerce, Baramati (Autonomous)

Course and Program Outcome Attainment

Department of Psychology

Under Graduate Program : B.A.Psychology

| Sem | Course Code | Course Title | Total No.of Students | % of Students above 60 % in ESE | Level of Attainment ESE | 60 % Attainment Level in endlterm exam (I) | % of Students above 60 % in CIA | Level of Attain ment CIA | 40 % Attainment Level in CIA exam (II) | Attain ment of Course (I+II) |
|-----|----------------|-----------------------------------|-------------------------|---|-------------------------------|--|--|-----------------------------------|--|---------------------------------------|
| ٧ | PSYGEN3501(| ORGANIZATIONAL PSYCHOLOGY | 1 | 100 | 3 | 1.8 | 100 | 3 | 1.2 | 3 |
| | PSYGEN3501(| APPLIED PSYCHOLOGY -I | 16 | 12.5 | 1 | 0.6 | 43.75 | 2 | 0.8 | 1.4 |
| | PSYSPL3502 | PSYCHOLOGICAL REASEARCH | 10 | 10 | 1 | 0.6 | 60 | 3 | 1.2 | 1.8 |
| | PSYSPL3503 | PSYCHOLOGY PRACTICAL: TEST | 10 | 90 | 3 | 1.8 | 50 | 2 | 0.8 | 2.6 |
| VI | PSYGEN3601(| APPLIED PSYCHOLOGY-II | 16 | 31.25 | 1 | 0.6 | 43.75 | 2 | 0.8 | 1.4 |
| | PSYSPL3602 | EXPERIMENTAL PSYCHOLOGY | 10 | 20 | 1 | 0.6 | 90 | 3 | 1.2 | 1.8 |
| | PSYSPL3603 | PSYCHOLOGY PRACTICAL: EXPERIMENTS | 10 | 80 | 3 | 1.8 | 70 | 3 | 1.2 | 3 |
| | | Total | 73 | 343.75 | 13 | 7.8 | 457.5 | 18 | 7.2 | 15 |
| | | Average | 10.43 | 49.11 | 1.86 | 1.11 | 65.36 | 2.57 | 1.03 | 2.14 |



| Levels of End Semester Examination | | | | | |
|--|---|--|--|--|--|
| Level 1 | Below 40 % of students scoring more than average marks | | | | |
| Level 2 | 2 40-59.99 % of students scored more than average marks | | | | |
| Level 3 | 60 % and above students scoring more than average marks | | | | |
| | Levels of Continuous Internal Assessment | | | | |
| Level 1 | Below 40 % of students scoring more than average marks | | | | |
| Level 2 40-59.99 % of students scoring more than average marks | | | | | |
| Level 3 | 60 % and above students scoring more than average marks | | | | |

| Average Attainment by Direct Method | Average Attainment by Indirect Method | 70% of Average Attainment by direct method | 30 % of Average Attainment by indirect method | Average | Attainment Level |
|---|---|---|---|---------|------------------|
| 2.14 | 3 | 1.5 | 0.9 | 2.4 | 4 |

| Program Outcome Level | Target Attainment |
|--------------------------|----------------------|
| Level 1 | 0.5 - 1.0 |
| Level 2 | 1.0 - 1.5 |
| Level 3 | 1.5 - 2.0 |
| Level 4 | 2.0 - 2.5 |
| Level 5 | 2.5 - 3.0 |



