



Tuljaram Chaturchand College of Arts, Science & Commerce, Baramati (Autonomous)

Course and Program Outcome Attainment Department of BBA

Under Graduate Program: BBA

| Sem | Course Code | Course Title | Total No.of Students | % of Students above 60 % in ESE | Level of Attainment ESE | 60 % Attainment Level in enditerm exam (I) | % of Students above 60 % in CIA | Level of Attain ment CIA | 40 % Attainment Level in CIA exam (II) | Attain ment of Course (I+II) |
|-----|----------------|------------------------------------------|-------------------------|---------------------------------------------|-------------------------------|--------------------------------------------------------|------------------------------------------|-----------------------------------|----------------------------------------------------|---------------------------------------|
| ٧ | BBA3501 | SUPPLY CHAIN LOGISTIC MANAGEMENT | 69 | 100 | 3 | 1.8 | 97.1 | 3 | 1.2 | 3 |
| | BBA3502 | ENTREPRENEURSHIP DEVELOPMENT | 69 | 84.06 | 3 | 1.8 | 14.49 | 1 | 0.4 | 2.2 |
| | BBA3503 | BUSINESS LAW | 69 | 95.65 | 3 | 1.8 | 100 | 3 | 1.2 | 3 |
| | BBA3504 | RESEARCH METHODOLOGY | 69 | 100 | 3 | 1.8 | 100 | 3 | 1.2 | 3 |
| | BBA3505(B) | FINANCIAL MANAGEMENT-I | 42 | 100 | 3 | 1.8 | 100 | 3 | 1.2 | 3 |
| | BBA3505(C) | MARKETING MANAGEMENT-I | 4 | 100 | 3 | 1.8 | 100 | 3 | 1.2 | 3 |
| | BBA3506(B) | FINANCIAL MANAGEMENT-II | 42 | 28.57 | 1 | 0.6 | 23.81 | 1 | 0.4 | 1 |
| | BBA3506(C) | MARKETING MANAGEMENT-II | 4 | 75 | 3 | 1.8 | 75 | 3 | 1.2 | 3 |
| | BBA3507(B) | FINANCE PROJECT | 45 | 100 | 3 | 1.8 | NA | NA | NA | 1.8 |
| | BBA3507(C) | MARKETING PROJECT | 30 | 100 | 3 | 1.8 | NA | NA | NA | 1.8 |
| VI | BBA3601 | BUSINESS PLANNING AND PROJECT MANAGEMENT | 76 | 67.11 | 3 | 1.8 | 100 | 3 | 1.2 | 3 |
| | BBA3602 | MANAGEMENT CONTROL SYSTEM | 76 | 64.47 | 3 | 1.8 | 100 | 3 | 1.2 | 3 |
| | BBA3603 | E- BUSINESS | 76 | 55.26 | 2 | 1.2 | 100 | 3 | 1.2 | 2.4 |
| | BBA3604 | BUSINESS ANALYTICS | 76 | 51.32 | 2 | 1.2 | 100 | 3 | 1.2 | 2.4 |
| | BBA3605(B) | FINANCIAL MANAGEMENT-I | 45 | 75.56 | 3 | 1.8 | 100 | 3 | 1.2 | 3 |
| | BBA3605(C) | MARKETING MANAGEMENT-I | 31 | 64.52 | 3 | 1.8 | 100 | 3 | 1.2 | 3 |
| | BBA3606(B) | FINANCIAL MANAGEMENT-II | 45 | 55.56 | 2 | 1.2 | 100 | 3 | 1.2 | 2.4 |
| | BBA3606(C) | MARKETING MANAGEMENT-II | 31 | 61.29 | 3 | 1.8 | 100 | 3 | 1.2 | 3 |
| | BBA3607(B) | FINANCIAL PROJECT | 45 | 82.22 | 3 | 1.8 | NA | NA | NA | 1.8 |

| VI | BBA3607(C) | MARKETING PROJECT | 31 | 80.65 | 3 | 1.8 | NA | NA | NA | 1.8 |
|----|------------|-------------------|-------|---------|------|------|--------|-----|------|------|
| | | Total | 975 | 1541.24 | 55 | 33 | 1410.4 | 44 | 17.6 | 50.6 |
| | | Average | 48.75 | 77.06 | 2.75 | 1.65 | 70.52 | 2.2 | 0.88 | 2.53 |



| | Levels of End Semester Examination | | | | | |
|---------|---------------------------------------------------------|--|--|--|--|--|
| Level 1 | Below 40 % of students scoring more than average marks | | | | | |
| Level 2 | 40-59.99 % of students scored more than average marks | | | | | |
| Level 3 | 60 % and above students scoring more than average marks | | | | | |
| | Levels of Continuous Internal Assessment | | | | | |
| Level 1 | Below 40 % of students scoring more than average marks | | | | | |
| Level 2 | 40-59.99 % of students scoring more than average marks | | | | | |
| Level 3 | 60 % and above students scoring more than average marks | | | | | |

| Average Attainment by Direct Method | Average Attainment by Indirect Method | 70% of Average Attainment by direct method | 30 % of Average Attainment by indirect method | Average | Attainment Level |
|-------------------------------------------|---------------------------------------------|-----------------------------------------------------|-----------------------------------------------------|---------|------------------|
| 2.53 | 3 | 1.77 | 0.9 | 2.67 | 5 |

| Program Outcome Level | Target Attainment |
|--------------------------|----------------------|
| Level 1 | 0.5 - 1.0 |
| Level 2 | 1.0 - 1.5 |
| Level 3 | 1.5 - 2.0 |
| Level 4 | 2.0 - 2.5 |
| Level 5 | 2.5 - 3.0 |



Tuljaram Chaturchand College of Arts, Science & Commerce, Baramati (Autonomous) Course and Program Outcome Attainment

Department of BCA


Under Graduate Program: BCA

| Sem | Course Code | Course Title | Total No.of Students | % of Students above 60 % in ESE | Level of Attainment ESE | 60 % Attainment Level in end⊓term exam (I) | % of Students above 60 % in CIA | Level of Attain ment CIA | 40 % Attainment Level in CIA exam (II) | Attain ment of Course (I+II) |
|-----|----------------|---------------------------------|-------------------------|---------------------------------------------|-------------------------------|--------------------------------------------------------|------------------------------------------|-----------------------------------|----------------------------------------------------|---------------------------------------|
| ٧ | BCA3501 | ANDROID APPLICATION PROGRAMMING | 72 | 98.61 | 3 | 1.8 | 98.61 | 3 | 1.2 | 3 |
| | BCA3502 | .NET PROGRAMMING | 72 | 98.61 | 3 | 1.8 | 97.22 | 3 | 1.2 | 3 |
| | BCA3503(A) | CLOUD COMPUTING | 72 | 98.61 | 3 | 1.8 | 95.83 | 3 | 1.2 | 3 |
| | BCA3504(B) | MACHINE LEARNING | 72 | 90.28 | 3 | 1.8 | 98.61 | 3 | 1.2 | 3 |
| | BCA3505 | PROJECT | 72 | 95.83 | 3 | 1.8 | NA | NA | NA | 1.8 |
| | BCA3506 | PRACTICAL - I | 72 | 98.61 | 3 | 1.8 | 98.61 | 3 | 1.2 | 3 |
| | BCA3507 | PRACTICAL – II | 72 | 98.61 | 3 | 1.8 | 97.22 | 3 | 1.2 | 3 |
| | BCA3508 | PRACTICAL - III | 72 | 98.61 | 3 | 1.8 | 95.83 | 3 | 1.2 | 3 |
| VI | BCA3601 | DATA ANALYTICS USING PYTHON | 74 | 36.49 | 1 | 0.6 | 95.95 | 3 | 1.2 | 1.8 |
| | BCA3602 | NOSQL DATABASES | 74 | 41.89 | 2 | 1.2 | 90.54 | 3 | 1.2 | 2.4 |
| | BCA3603(A) | BIG DATA | 74 | 59.46 | 2 | 1.2 | 93.24 | 3 | 1.2 | 2.4 |
| | BCA3604(A) | DATA MINING | 74 | 24.32 | 1 | 0.6 | 75.68 | 3 | 1.2 | 1.8 |
| | BCA3605 | PROJECT | 74 | 97.3 | 3 | 1.8 | NA | NA | NA | 1.8 |
| | BCA3606 | PRACTICAL - I | 74 | 95.95 | 3 | 1.8 | 93.24 | 3 | 1.2 | 3 |
| | BCA3607 | PRACTICAL – II | 74 | 90.54 | 3 | 1.8 | 95.95 | 3 | 1.2 | 3 |
| | | Total Average | 1094 | 1223.72 | 39 | 23.4 | 1226.53 | 39 | 15.6 | 39 |
| | | Average | 72.93 | 81.58 | 2.6 | 1.56 | 81.77 | 2.6 | 1.04 | 2.6 |

| | Levels of End Semester Examination | | | | | |
|---------|-------------------------------------------------------------|--|--|--|--|--|
| Level 1 | el 1 Below 40 % of students scoring more than average marks | | | | | |
| Level 2 | 40-59.99 % of students scored more than average marks | | | | | |
| Level 3 | 60 % and above students scoring more than average marks | | | | | |
| | Levels of Continuous Internal Assessment | | | | | |
| Level 1 | Below 40 % of students scoring more than average marks | | | | | |
| Level 2 | 40-59.99 % of students scoring more than average marks | | | | | |
| Level 3 | 60 % and above students scoring more than average marks | | | | | |

| Average Attainment by Direct Method | Average Attainment by Indirect Method | 70% of Average Attainment by direct method | 30 % of Average Attainment by indirect method | Average | Attainment Level |
|-------------------------------------------|---------------------------------------------|-----------------------------------------------------|-----------------------------------------------------|---------|------------------|
| 2.6 | 3 | 1.82 | 0.9 | 2.72 | 5 |

| Program Outcome Level | Target Attainment |
|--------------------------|----------------------|
| Level 1 | 0.5 - 1.0 |
| Level 2 | 1.0 - 1.5 |
| Level 3 | 1.5 - 2.0 |
| Level 4 | 2.0 - 2.5 |
| Level 5 | 2.5 - 3.0 |



Tuljaram Chaturchand College of Arts, Science & Commerce, Baramati (Autonomous)

Course and Program Outcome Attainment

Department of Dairy Technology

Under Graduate Program : B.Voc. (Dairy Technology)

Attainment of Course Outcomes (Direct Attainment) for Academic Year 2021 - 2022

| Sem | Course Code | Course Title | Total No.of Students | % of Students above 60 % in ESE | Level of Attainment ESE | 60 % Attainment Level in endliterm exam (I) | % of Students above 60 % in CIA | Level of Attain ment CIA | 40 % Attainment Level in CIA exam (II) | Attain ment of Course (I+II) |
|-----|----------------|------------------------------------------|-------------------------|---------------------------------------------|-------------------------------|---------------------------------------------------------|------------------------------------------|-----------------------------------|----------------------------------------------------|---------------------------------------|
| ٧ | DT-501 T | QUALITY ASSURANCE AND WASTE MANAGEMENT | 36 | 100 | 3 | 1.8 | 83.33 | 3 | 1.2 | 3 |
| | DT-502 T | FAT RICH MILK PRODUCTS | 12 | 100 | 3 | 1.8 | 100 | 3 | 1.2 | 3 |
| | DT-503 T | DAIRY PLANT MANAGEMENT | 35 | 91.43 | 3 | 1.8 | 88.57 | 3 | 1.2 | 3 |
| | DT-5.1 P | QUALITY ASSURANCE AND WASTE MANAGEMENT-I | 12 | 91.67 | 3 | 1.8 | 87.53 | 3 | 1.2 | 3 |
| | DT-5.2 P | FAT RICH MILK PRODUCTS-I | 35 | 40 | 2 | 1.2 | 51.43 | 2 | 0.8 | 2 |
| | DT-5.3 P | PROJECT | 12 | 75 | 3 | 1.8 | 50 | 2 | 0.8 | 2.6 |
| VI | DT-601 T | DAIRY PRODUCT DEVELOPMENT | 47 | 63.83 | 3 | 1.8 | 61.7 | 3 | 1.2 | 3 |
| | DT-602 T | PACKAGING TECHNOLOGY | 47 | 34.04 | 1 | 0.6 | 46.81 | 2 | 0.8 | 1.4 |
| | DT-603 T | ENTREPRENEURSHIP DEVELOPMENT | 47 | 72.34 | 3 | 1.8 | 44.68 | 2 | 0.8 | 2.6 |
| | DT-6.1 P | DAIRY PRODUCT DEVELOPMENT-I | 47 | 68.09 | 3 | 1.8 | 38.3 | 1 | 0.4 | 2.2 |
| | DT-6.2 P | PACKAGING TECHNOLOGY-I | 47 | 65.96 | 3 | 1.8 | 53.19 | 2 | 0.8 | 2.6 |
| | DT-6.3 P | IN-PLANT TRAINING | 47 | 46.81 | 2 | 1.2 | 61.7 | 3 | 1.2 | 2.4 |
| | | Total | 424 | 849.17 | 32 | 19.2 | 679.71 | 26 | 10.4 | 29.6 |
| | | Average | 35.33 | 70.76 | 2.67 | 1.6 | 56.64 | 2.17 | 0.87 | 2.47 |



| | Levels of End Semester Examination | | | | | |
|---------|---------------------------------------------------------|--|--|--|--|--|
| Level 1 | Below 40 % of students scoring more than average marks | | | | | |
| Level 2 | 40-59.99 % of students scored more than average marks | | | | | |
| Level 3 | 60 % and above students scoring more than average marks | | | | | |
| | Levels of Continuous Internal Assessment | | | | | |
| Level 1 | Below 40 % of students scoring more than average marks | | | | | |
| Level 2 | 40-59.99 % of students scoring more than average marks | | | | | |
| Level 3 | 60 % and above students scoring more than average marks | | | | | |

| Average Attainment by Direct Method | Average Attainment by Indirect Method | 70% of Average Attainment by direct method | 30 % of Average Attainment by indirect method | Average | Attainment Level |
|-------------------------------------------|---------------------------------------------|-----------------------------------------------------|-----------------------------------------------------|---------|------------------|
| 2.47 | 3 | 1.73 | 0.9 | 2.63 | 5 |

| Program Outcome Level | Target Attainment |
|--------------------------|----------------------|
| Level 1 | 0.5 - 1.0 |
| Level 2 | 1.0 - 1.5 |
| Level 3 | 1.5 - 2.0 |
| Level 4 | 2.0 - 2.5 |
| Level 5 | 2.5 - 3.0 |





Tuljaram Chaturchand College of Arts, Science & Commerce, Baramati (Autonomous)

Course and Program Outcome Attainment Department of Electronics

Under Graduate Program : B.Sc.Electronics

| Sem | Course Code | Course Title | Total No.of Students | % of Students above 60 % in ESE | Level of Attainment ESE | 60 % Attainment Level in end∄term exam (I) | % of Students above 60 % in CIA | Level of Attain ment CIA | 40 % Attainment Level in CIA exam (II) | Attain ment of Course (I+II) |
|-----|----------------|----------------------------------------------------------|-------------------------|---------------------------------------------|-------------------------------|--------------------------------------------------------|------------------------------------------|-----------------------------------|----------------------------------------------------|---------------------------------------|
| V | ELE3501 | ADVANCED DIGITAL SYSTEM DESIGN USING VERILOG | 13 | 92.31 | 3 | 1.8 | 100 | 3 | 1.2 | 3 |
| | ELE3502 | 8051 MICROCONTROLLER | 13 | 92.31 | 3 | 1.8 | 100 | 3 | 1.2 | 3 |
| | ELE3503 | ANALOG CIRCUIT DESIGN AND APPLICATIONS OF LINEAR ICS | 13 | 100 | 3 | 1.8 | 92.31 | 3 | 1.2 | 3 |
| | ELE3504 | PRINCIPLES OF SEMICONDUCTOR DEVICES | 13 | 100 | 3 | 1.8 | 100 | 3 | 1.2 | 3 |
| | ELE3505 | FUNDAMENTALS OF 'C' PROGRAMMING | 13 | 100 | 3 | 1.8 | 100 | 3 | 1.2 | 3 |
| | ELE3506 | OPTICAL FIBER COMMUNICATION | 13 | 100 | 3 | 1.8 | 100 | 3 | 1.2 | 3 |
| | ELE3507 | ELECTRONICS PRACTICAL - I | 13 | 100 | 3 | 1.8 | 92.31 | 3 | 1.2 | 3 |
| | ELE3508 | ELECTRONICS PRACTICAL – II | 13 | 100 | 3 | 1.8 | 100 | 3 | 1.2 | 3 |
| | ELE3509 | ELECTRONICS PRACTICAL – III (PROJECT) | 13 | 100 | 3 | 1.8 | 100 | 3 | 1.2 | 3 |
| VI | ELE3601 | ADVANCED COMMUNICATION SYSTEMS | 13 | 7.69 | 1 | 0.6 | 100 | 3 | 1.2 | 1.8 |
| | ELE3602 | 8051 'C' PROGRAMMING AND EMBEDDED SYSTEMS | 13 | 7.69 | 1 | 0.6 | 100 | 3 | 1.2 | 1.8 |
| | ELE3603 | POWER DEVICES AND CIRCUITS | 13 | 7.69 | 1 | 0.6 | 100 | 3 | 1.2 | 1.8 |
| | ELE3604 | FOUNDATION OF NANO ELECTRONICS | 13 | 23.08 | 1 | 0.6 | 100 | 3 | 1.2 | 1.8 |
| | ELE3605 | MATHEMATICAL METHODS AND CIRCUIT SIMULATION USING MATLAB | 13 | 7.69 | 1 | 0.6 | 100 | 3 | 1.2 | 1.8 |
| | ELE3606 | INDUSTRIAL AUTOMATION | 13 | 7.69 | 1 | 0.6 | 100 | 3 | 1.2 | 1.8 |
| | ELE3607 | ELECTRONICS PRACTICAL - I | 13 | 92.31 | 3 | 1.8 | 100 | 3 | 1.2 | 3 |
| | ELE3608 | ELECTRONICS PRACTICAL – II | 13 | 92.31 | 3 | 1.8 | 100 | 3 | 1.2 | 3 |
| | ELE3609 | ELECTRONICS PRACTICAL – III (PROJECT) | 13 | 92.31 | 3 | 1.8 | 100 | 3 | 1.2 | 3 |
| | | | | | | | | | | |


| Total | 234 | 1223.08 | 42 | 25.2 | 784.62 | 54 | 21.6 | 46.8 |
|---------|-----|---------|------|------|--------|----|------|------|
| Average | 13 | 67.95 | 2.33 | 1.4 | 99.15 | 3 | 1.2 | 2.6 |



| | Levels of End Semester Examination |
|---------|---------------------------------------------------------|
| Level 1 | Below 40 % of students scoring more than average marks |
| Level 2 | 40-59.99 % of students scored more than average marks |
| Level 3 | 60 % and above students scoring more than average marks |
| | Levels of Continuous Internal Assessment |
| Level 1 | Below 40 % of students scoring more than average marks |
| Level 2 | 40-59.99 % of students scoring more than average marks |
| Level 3 | 60 % and above students scoring more than average marks |

| Average Attainment by Direct Method | Average Attainment by Indirect Method | 70% of Average Attainment by direct method | 30 % of Average Attainment by indirect method | Average | Attainment Level |
|-------------------------------------------|---------------------------------------------|-----------------------------------------------------|-----------------------------------------------------|---------|------------------|
| 2.6 | 3 | 1.82 | 0.9 | 2.72 | 5 |

| Program Outcome Level | Target Attainment |
|--------------------------|----------------------|
| Level 1 | 0.5 - 1.0 |
| Level 2 | 1.0 - 1.5 |
| Level 3 | 1.5 - 2.0 |
| Level 4 | 2.0 - 2.5 |
| Level 5 | 2.5 - 3.0 |



Tuljaram Chaturchand College of Arts, Science & Commerce, Baramati (Autonomous)

Course and Program Outcome Attainment

Department of Environment

Under Graduate Program : B.Sc. (Environment Science)

| Sem | Course Code | Course Title | Total No.of Students | % of Students above 60 % in ESE | Level of Attainment ESE | 60 % Attainment Level in end∄term exam (I) | % of Students above 60 % in CIA | Level of Attain ment CIA | 40 % Attainment Level in CIA exam (II) | Attain ment of Course (I+II) |
|-----|----------------|----------------------------------------------|-------------------------|---------------------------------------------|-------------------------------|--------------------------------------------------------|------------------------------------------|-----------------------------------|----------------------------------------------------|---------------------------------------|
| V | EVS3501 | ECOSYSTEM MANAGEMENT | 13 | 100 | 3 | 1.8 | 100 | 3 | 1.2 | 3 |
| | EVS3502 | WILDLIFE BIOLOGY | 13 | 100 | 3 | 1.8 | 100 | 3 | 1.2 | 3 |
| | EVS3503 | GEOSCIENCE | 13 | 100 | 3 | 1.8 | 84.62 | 3 | 1.2 | 3 |
| | EVS3504 | NATURE CONSERVATION | 13 | 100 | 3 | 1.8 | 100 | 3 | 1.2 | 3 |
| | EVS3505 | ENVIRONMENTAL GOVERNANCE, LAWS AND ETHICS | 13 | 100 | 3 | 1.8 | 100 | 3 | 1.2 | 3 |
| | EVS3506 | ENVIRONMENTAL BIOTECHNOLOGY | 13 | 100 | 3 | 1.8 | 100 | 3 | 1.2 | 3 |
| | EVS3507 | ENVIRONMENTAL SCIENCE PRACTICAL - I | 13 | 92.31 | 3 | 1.8 | 100 | 3 | 1.2 | 3 |
| | EVS3508 | ENVIRONMENTAL SCIENCE PRACTICAL – II | 13 | 92.31 | 3 | 1.8 | 84.62 | 3 | 1.2 | 3 |
| | EVS3509 | ENVIRONMENTAL SCIENCE PRACTICAL – III | 13 | 100 | 3 | 1.8 | 100 | 3 | 1.2 | 3 |
| VI | EVS3601 | CLIMATE CHANGE | 13 | 61.54 | 3 | 1.8 | 61.54 | 3 | 1.2 | 3 |
| | EVS3602 | ANALYTICAL METHODS | 13 | 46.15 | 2 | 1.2 | 100 | 3 | 1.2 | 2.4 |
| | EVS3603 | SUSTAINABLE DEVELOPMENT | 13 | 53.85 | 2 | 1.2 | 92.31 | 3 | 1.2 | 2.4 |
| | EVS3604 | ENVIRONMENTAL STATISTICS | 13 | 61.54 | 3 | 1.8 | 92.31 | 3 | 1.2 | 3 |
| | EVS3605 | ENVIRONMENTAL RISK AND ASSESSMENT MANAGEMENT | 13 | 69.23 | 3 | 1.8 | 92.31 | 3 | 1.2 | 3 |
| | EVS3606 | ENVIRONMENTAL ECONOMICS AND AUDIT | 13 | 69.23 | 3 | 1.8 | 100 | 3 | 1.2 | 3 |
| | EVS3607 | ENVIRONMENTAL SCIENCE PRACTICAL - I | 13 | 92.31 | 3 | 1.8 | 61.54 | 3 | 1.2 | 3 |
| | EVS3608 | ENVIRONMENTAL SCIENCE PRACTICAL – II | 13 | 92.31 | 3 | 1.8 | 76.92 | 3 | 1.2 | 3 |
| | EVS3609 | PROJECT | 13 | 92.31 | 3 | 1.8 | 76.92 | 3 | 1.2 | 3 |
| | | | | | | | | | | |

| | Total | 234 | 1523.09 | 52 | 31.2 | 623.09 | 54 | 21.6 | 52.8 |
|--|---------|-----|---------|------|------|--------|----|------|------|
| | Average | 13 | 84.62 | 2.89 | 1.73 | 90.17 | 3 | 1.2 | 2.93 |



| | Levels of End Semester Examination |
|---------|---------------------------------------------------------|
| Level 1 | Below 40 % of students scoring more than average marks |
| Level 2 | 40-59.99 % of students scored more than average marks |
| Level 3 | 60 % and above students scoring more than average marks |
| | Levels of Continuous Internal Assessment |
| Level 1 | Below 40 % of students scoring more than average marks |
| Level 2 | 40-59.99 % of students scoring more than average marks |
| Level 3 | 60 % and above students scoring more than average marks |

| Average Attainment by Direct Method | Average Attainment by Indirect Method | 70% of Average Attainment by direct method | 30 % of Average Attainment by indirect method | Average | Attainment Level |
|-------------------------------------------|---------------------------------------------|-----------------------------------------------------|-----------------------------------------------------|---------|------------------|
| 2.93 | 3 | 2.05 | 0.9 | 2.95 | 5 |

| Program Outcome Level | Target Attainment |
|--------------------------|----------------------|
| Level 1 | 0.5 - 1.0 |
| Level 2 | 1.0 - 1.5 |
| Level 3 | 1.5 - 2.0 |
| Level 4 | 2.0 - 2.5 |
| Level 5 | 2.5 - 3.0 |



Tuljaram Chaturchand College of Arts, Science & Commerce, Baramati (Autonomous)

Course and Program Outcome Attainment

Department of Defence Studies

Under Graduate Program : B.A. (Defence Studies)

Attainment of Course Outcomes (Direct Attainment) for Academic Year 2021 - 2022

| Sem | Course Code | Course Title | Total No.of Students | % of Students above 60 % in ESE | Level of Attainment ESE | 60 % Attainment Level in enditerm exam (I) | % of Students above 60 % in CIA | Level of Attain ment CIA | 40 % Attainment Level in CIA exam (II) | Attain ment of Course (I+II) |
|-----|----------------|------------------------------------------------------------------------|-------------------------|---------------------------------------------|-------------------------------|--------------------------------------------------------|------------------------------------------|-----------------------------------|----------------------------------------------------|---------------------------------------|
| V | DEFGEN3501 | INDIAS NATIONAL SECURITY IN 21ST CENTURY OR WAR AND CONTEMPORY WARFARE | 41 | 92.68 | 3 | 1.8 | 75.61 | 3 | 1.2 | 3 |
| | DEFSPL3502 | INTERNATIONAL AND REGIONAL ORGANIZATIONS | 21 | 61.9 | 3 | 1.8 | 42.86 | 2 | 0.8 | 2.6 |
| | DEFSPL3503 | DEFENCE ECONOMICS | 21 | 47.62 | 2 | 1.2 | 80.95 | 3 | 1.2 | 2.4 |
| VI | DEFGEN3601 | INDIAS NATIONAL SECURITY IN 21ST CENTURY OR WAR AND CONTEMPORY | 42 | 40.48 | 2 | 1.2 | 92.86 | 3 | 1.2 | 2.4 |
| | DEFSPL3602 | WARFARE INTERNATIONAL AND REGIONAL ORGANIZATIONS | 21 | 4.76 | 1 | 0.6 | 76.19 | 3 | 1.2 | 1.8 |
| | DEFSPL3603 | DEFENCE ECONOMICS | 21 | 19.05 | 1 | 0.6 | 66.67 | 3 | 1.2 | 1.8 |
| | | Total | 167 | 266.49 | 12 | 7.2 | 435.14 | 17 | 6.8 | 14 |
| | | Average | 27.83 | 44.42 | 2 | 1.2 | 72.52 | 2.83 | 1.13 | 2.33 |



| | Levels of End Semester Examination | | | |
|---------|----------------------------------------------------------------|--|--|--|
| Level 1 | Below 40 % of students scoring more than average marks | | | |
| Level 2 | _evel 2 40-59.99 % of students scored more than average marks | | | |
| Level 3 | el 3 60 % and above students scoring more than average marks | | | |
| | Levels of Continuous Internal Assessment | | | |
| Level 1 | Below 40 % of students scoring more than average marks | | | |
| Level 2 | Level 2 40-59.99 % of students scoring more than average marks | | | |
| Level 3 | 60 % and above students scoring more than average marks | | | |

| Average Attainment by Direct Method | Average Attainment by Indirect Method | 70% of Average Attainment by direct method | 30 % of Average Attainment by indirect method | Average | Attainment Level |
|-------------------------------------------|---------------------------------------------|-----------------------------------------------------|-----------------------------------------------------|---------|------------------|
| 2.33 | 3 | 1.63 | 0.9 | 2.53 | 5 |

| Program Outcome Level | Target Attainment |
|--------------------------|----------------------|
| Level 1 | 0.5 - 1.0 |
| Level 2 | 1.0 - 1.5 |
| Level 3 | 1.5 - 2.0 |
| Level 4 | 2.0 - 2.5 |
| Level 5 | 2.5 - 3.0 |



Tuljaram Chaturchand College of Arts, Science & Commerce, Baramati (Autonomous)

Course and Program Outcome Attainment

Department of E-Commerce

Under Graduate Program : B.Voc.(E-Commerce)

| Sem | Course Code | Course Title | Total No.of Students | % of Students above 60 % | Level of Attainment ESE | Level in | % of Students above 60 % in CIA | Level of Attain ment CIA | 40 % Attainment Level in CIA | Attain ment of Course (I+II) |
|-----|----------------|-----------------------------------------------------------|-------------------------|-----------------------------------|-------------------------------|----------|------------------------------------------|-----------------------------------|---------------------------------------|---------------------------------------|
| | | | | in ESE | | exam (I) | 70 111 0211 | | exam (II) | , , |
| V | ECDM-501T | ENTREPRENEURSHIP DEVELOPMENT & PROJECT MANAGEMENT | 24 | 91.67 | 3 | 1.8 | 58.33 | 2 | 0.8 | 2.6 |
| | ECDM-502T | MARKETING RESEARCH | 24 | 83.33 | 3 | 1.8 | 66.67 | 3 | 1.2 | 3 |
| | ECDM-503T | HUMAN RESOURCES MANAGEMENT | 24 | 87.5 | 3 | 1.8 | 75 | 3 | 1.2 | 3 |
| | ECDM-504P | SOCIAL MEDIA MARKETING - II | 24 | 62.5 | 3 | 1.8 | 66.67 | 3 | 1.2 | 3 |
| | ECDM-505P | GRAPHICS DESIGNS FOR DIGITAL MARKETING | 24 | 54.17 | 2 | 1.2 | 58.33 | 2 | 0.8 | 2 |
| | ECDM-506P | PROJECT - I PROJECT REPORT ON SOCIAL MEDIA MARKETING | 24 | 58.33 | 2 | 1.2 | 54.17 | 2 | 0.8 | 2 |
| VI | ECDM-601T | DIGITAL MEDIA AND THE LAW | 24 | 41.67 | 2 | 1.2 | 100 | 3 | 1.2 | 2.4 |
| | ECDM-602T | INTEGRATED MARKETING COMMUNICATION | 24 | 70.83 | 3 | 1.8 | 100 | 3 | 1.2 | 3 |
| | ECDM-603T | ADVANCE DIGITAL MARKETING - I | 24 | 66.67 | 3 | 1.8 | 87.5 | 3 | 1.2 | 3 |
| | ECDM-604P | ADVANCE DIGITAL MARKETING - II | 24 | 83.33 | 3 | 1.8 | 58.33 | 2 | 0.8 | 2.6 |
| | ECDM-605P | PROJECT - II PROJECT REPORT ON WEB DEVELOPMENT | 24 | 79.17 | 3 | 1.8 | 87.5 | 3 | 1.2 | 3 |
| | ECDM-606P | PROJECT - III PROJECT REPORT ON ADVANCE DIGITAL MARKETING | 24 | 95.83 | 3 | 1.8 | 58.33 | 2 | 0.8 | 2.6 |
| | | Total | 288 | 875 | 33 | 19.8 | 870.83 | 31 | 12.4 | 32.2 |
| | | Average | 24 | 72.92 | 2.75 | 1.65 | 72.57 | 2.58 | 1.03 | 2.68 |



| | Levels of End Semester Examination | | | |
|---------|----------------------------------------------------------------|--|--|--|
| Level 1 | Below 40 % of students scoring more than average marks | | | |
| Level 2 | _evel 2 40-59.99 % of students scored more than average marks | | | |
| Level 3 | el 3 60 % and above students scoring more than average marks | | | |
| | Levels of Continuous Internal Assessment | | | |
| Level 1 | Below 40 % of students scoring more than average marks | | | |
| Level 2 | Level 2 40-59.99 % of students scoring more than average marks | | | |
| Level 3 | 60 % and above students scoring more than average marks | | | |

| Average Attainment by Direct Method | Average Attainment by Indirect Method | 70% of Average Attainment by direct method | 30 % of Average Attainment by indirect method | Average | Attainment Level |
|-------------------------------------------|---------------------------------------------|-----------------------------------------------------|-----------------------------------------------------|---------|------------------|
| 2.68 | 3 | 1.88 | 0.9 | 2.78 | 5 |

| Program Outcome Level | Target Attainment |
|--------------------------|----------------------|
| Level 1 | 0.5 - 1.0 |
| Level 2 | 1.0 - 1.5 |
| Level 3 | 1.5 - 2.0 |
| Level 4 | 2.0 - 2.5 |
| Level 5 | 2.5 - 3.0 |





Tuljaram Chaturchand College of Arts, Science & Commerce, Baramati (Autonomous) Course and Program Outcome Attainment

Department of Environment

Under Graduate Program : B.Sc.(Environment Science)

| Sem | Course Code | Course Title | Total No.of Students | % of Students above 60 % in ESE | Level of Attainment ESE | 60 % Attainment Level in enditerm exam (I) | % of Students above 60 % in CIA | Level of Attain ment CIA | 40 % Attainment Level in CIA exam (II) | Attain ment of Course (I+II) |
|-----|----------------|----------------------------------------------|-------------------------|---------------------------------------------|-------------------------------|--------------------------------------------------------|------------------------------------------|-----------------------------------|----------------------------------------------------|---------------------------------------|
| V | EVS3501 | ECOSYSTEM MANAGEMENT | 13 | 100 | 3 | 1.8 | 100 | 3 | 1.2 | 3 |
| | EVS3502 | WILDLIFE BIOLOGY | 13 | 100 | 3 | 1.8 | 100 | 3 | 1.2 | 3 |
| | EVS3503 | GEOSCIENCE | 13 | 100 | 3 | 1.8 | 84.62 | 3 | 1.2 | 3 |
| | EVS3504 | NATURE CONSERVATION | 13 | 100 | 3 | 1.8 | 100 | 3 | 1.2 | 3 |
| | EVS3505 | ENVIRONMENTAL GOVERNANCE, LAWS AND ETHICS | 13 | 100 | 3 | 1.8 | 100 | 3 | 1.2 | 3 |
| | EVS3506 | ENVIRONMENTAL BIOTECHNOLOGY | 13 | 100 | 3 | 1.8 | 100 | 3 | 1.2 | 3 |
| | EVS3507 | ENVIRONMENTAL SCIENCE PRACTICAL - I | 13 | 92.31 | 3 | 1.8 | 100 | 3 | 1.2 | 3 |
| | EVS3508 | ENVIRONMENTAL SCIENCE PRACTICAL – II | 13 | 92.31 | 3 | 1.8 | 84.62 | 3 | 1.2 | 3 |
| | EVS3509 | ENVIRONMENTAL SCIENCE PRACTICAL – III | 13 | 100 | 3 | 1.8 | 100 | 3 | 1.2 | 3 |
| VI | EVS3601 | CLIMATE CHANGE | 13 | 61.54 | 3 | 1.8 | 61.54 | 3 | 1.2 | 3 |
| | EVS3602 | ANALYTICAL METHODS | 13 | 46.15 | 2 | 1.2 | 100 | 3 | 1.2 | 2.4 |
| | EVS3603 | SUSTAINABLE DEVELOPMENT | 13 | 53.85 | 2 | 1.2 | 92.31 | 3 | 1.2 | 2.4 |
| | EVS3604 | ENVIRONMENTAL STATISTICS | 13 | 61.54 | 3 | 1.8 | 92.31 | 3 | 1.2 | 3 |
| | EVS3605 | ENVIRONMENTAL RISK AND ASSESSMENT MANAGEMENT | 13 | 69.23 | 3 | 1.8 | 92.31 | 3 | 1.2 | 3 |
| | EVS3606 | ENVIRONMENTAL ECONOMICS AND AUDIT | 13 | 69.23 | 3 | 1.8 | 100 | 3 | 1.2 | 3 |
| | EVS3607 | ENVIRONMENTAL SCIENCE PRACTICAL - I | 13 | 92.31 | 3 | 1.8 | 61.54 | 3 | 1.2 | 3 |
| | EVS3608 | ENVIRONMENTAL SCIENCE PRACTICAL – II | 13 | 92.31 | 3 | 1.8 | 76.92 | 3 | 1.2 | 3 |
| | EVS3609 | PROJECT | 13 | 92.31 | 3 | 1.8 | 76.92 | 3 | 1.2 | 3 |
| | | | | | | | | | | |

| | Total | 234 | 1523.09 | 52 | 31.2 | 623.09 | 54 | 21.6 | 52.8 |
|--|---------|-----|---------|------|------|--------|----|------|------|
| | Average | 13 | 84.62 | 2.89 | 1.73 | 90.17 | 3 | 1.2 | 2.93 |



| | Levels of End Semester Examination | | | |
|---------|----------------------------------------------------------------|--|--|--|
| Level 1 | Below 40 % of students scoring more than average marks | | | |
| Level 2 | _evel 2 40-59.99 % of students scored more than average marks | | | |
| Level 3 | el 3 60 % and above students scoring more than average marks | | | |
| | Levels of Continuous Internal Assessment | | | |
| Level 1 | Below 40 % of students scoring more than average marks | | | |
| Level 2 | Level 2 40-59.99 % of students scoring more than average marks | | | |
| Level 3 | 60 % and above students scoring more than average marks | | | |

| Average Attainment by Direct Method | Average Attainment by Indirect Method | 70% of Average Attainment by direct method | 30 % of Average Attainment by indirect method | Average | Attainment Level |
|-------------------------------------------|---------------------------------------------|-----------------------------------------------------|-----------------------------------------------------|---------|------------------|
| 2.93 | 3 | 2.05 | 0.9 | 2.95 | 5 |

| Program Outcome Level | Target Attainment |
|--------------------------|----------------------|
| Level 1 | 0.5 - 1.0 |
| Level 2 | 1.0 - 1.5 |
| Level 3 | 1.5 - 2.0 |
| Level 4 | 2.0 - 2.5 |
| Level 5 | 2.5 - 3.0 |



Tuljaram Chaturchand College of Arts, Science & Commerce, Baramati (Autonomous)

Course and Program Outcome Attainment

Department of Yoga

Under Graduate Program: B.A.Yoga

Attainment of Course Outcomes (Direct Attainment) for Academic Year 2021 - 2022

| Sem | Course Code | Course Title | Total No.of Students | % of Students above 60 % in ESE | Level of Attainment ESE | Level in | % of Students above 60 % in CIA | ment | 40 % Attainment Level in CIA exam (II) | Attain ment of Course (I+II) |
|-----|----------------|----------------|-------------------------|---------------------------------------------|-------------------------------|----------|------------------------------------------|------|----------------------------------------------------|---------------------------------------|
| V | YOGGEN3501 | YOGA VIDYA - I | 38 | 94.74 | 3 | 1.8 | 97.37 | 3 | 1.2 | 3 |
| VI | YOGGEN3601 | YOGA VIDYA - I | 37 | 83.78 | 3 | 1.8 | 100 | 3 | 1.2 | 3 |
| | | Total | 75 | 178.52 | 6 | 3.6 | 197.37 | 6 | 2.4 | 6 |
| | | Average | 37.5 | 89.26 | 3 | 1.8 | 98.68 | 3 | 1.2 | 3 |



| Levels of End Semester Examination | | | | |
|-----------------------------------------------------------------|----------------------------------------------------------------|--|--|--|
| Level 1 | Below 40 % of students scoring more than average marks | | | |
| Level 2 | el 2 40-59.99 % of students scored more than average marks | | | |
| Level 3 | 60 % and above students scoring more than average marks | | | |
| | Levels of Continuous Internal Assessment | | | |
| Level 1 | Below 40 % of students scoring more than average marks | | | |
| Level 2 | Level 2 40-59.99 % of students scoring more than average marks | | | |
| Level 3 60 % and above students scoring more than average marks | | | | |

| Average Attainment by Direct Method | Average Attainment by Indirect Method | 70% of Average Attainment by direct method | 30 % of Average Attainment by indirect method | Average | Attainment Level |
|-------------------------------------------|---------------------------------------------|-----------------------------------------------------|-----------------------------------------------------|---------|------------------|
| 3 | 3 | 2.1 | 0.9 | 3 | 5 |

| Program Outcome Level | Target Attainment |
|--------------------------|----------------------|
| Level 1 | 0.5 - 1.0 |
| Level 2 | 1.0 - 1.5 |
| Level 3 | 1.5 - 2.0 |
| Level 4 | 2.0 - 2.5 |
| Level 5 | 2.5 - 3.0 |



Tuljaram Chaturchand College of Arts, Science & Commerce, Baramati (Autonomous)

Course and Program Outcome Attainment

Department of Philosophy

Under Graduate Program: B.A.Philosophy

| Sem | Course Code | Course Title | | % of Students above 60 % in ESE | Level of Attainment ESE | | % of Students above 60 % in CIA | | 40 % Attainment Level in CIA exam (II) | Attain ment of Course (I+II) |
|-----|----------------|-----------------------------|-------|---------------------------------------------|-------------------------------|-----|------------------------------------------|----|----------------------------------------------------|---------------------------------------|
| ٧ | PHILGEN3501 | MODERN INDIAN PHILOSOPHER | 25 | 84 | 3 | 1.8 | 100 | 3 | 1.2 | 3 |
| | PHILSPL3502 | INDIAN & WESTERN PHILOSOPHY | 15 | 66.67 | 3 | 1.8 | 93.33 | 3 | 1.2 | 3 |
| | PHILSPL3503 | JAIN PHILOSOPHY | 15 | 80 | 3 | 1.8 | 93.33 | 3 | 1.2 | 3 |
| VI | PHILGEN3601 | MODERN INDIAN PHILOSOPHER | 25 | 44 | 2 | 1.2 | 84 | 3 | 1.2 | 2.4 |
| | PHILSPL3602 | INDIAN & WESTERN PHILOSOPHY | 15 | 40 | 2 | 1.2 | 93.33 | 3 | 1.2 | 2.4 |
| | PHILSPL3603 | JAIN PHILOSOPHY | 15 | 60 | 3 | 1.8 | 100 | 3 | 1.2 | 3 |
| | | Total | 110 | 374.67 | 16 | 9.6 | 563.99 | 18 | 7.2 | 16.8 |
| | | Average | 18.33 | 62.44 | 2.67 | 1.6 | 94 | 3 | 1.2 | 2.8 |



| Levels of End Semester Examination | | | | |
|-----------------------------------------------------------------|----------------------------------------------------------------|--|--|--|
| Level 1 | Below 40 % of students scoring more than average marks | | | |
| Level 2 | el 2 40-59.99 % of students scored more than average marks | | | |
| Level 3 | 60 % and above students scoring more than average marks | | | |
| | Levels of Continuous Internal Assessment | | | |
| Level 1 | Below 40 % of students scoring more than average marks | | | |
| Level 2 | Level 2 40-59.99 % of students scoring more than average marks | | | |
| Level 3 60 % and above students scoring more than average marks | | | | |

| Average Attainment by Direct Method | Average Attainment by Indirect Method | 70% of Average Attainment by direct method | 30 % of Average Attainment by indirect method | Average | Attainment Level |
|-------------------------------------------|---------------------------------------------|-----------------------------------------------------|-----------------------------------------------------|---------|------------------|
| 2.8 | 3 | 1.96 | 0.9 | 2.86 | 5 |

| Program Outcome Level | Target Attainment |
|--------------------------|----------------------|
| Level 1 | 0.5 - 1.0 |
| Level 2 | 1.0 - 1.5 |
| Level 3 | 1.5 - 2.0 |
| Level 4 | 2.0 - 2.5 |
| Level 5 | 2.5 - 3.0 |



Tuljaram Chaturchand College of Arts, Science & Commerce, Baramati (Autonomous)

Course and Program Outcome Attainment

Department of Retail

Under Graduate Program : B.Voc. Retail Management

| Sem | Course Code | Course Title | Total No.of Students | % of Students above 60 % in ESE | Level of Attainment ESE | 60 % Attainment Level in enditerm exam (I) | % of Students above 60 % in CIA | Level of Attain ment CIA | 40 % Attainment Level in CIA exam (II) | Attain ment of Course (I+II) |
|-----|----------------|-------------------------------------------------|-------------------------|---------------------------------------------|-------------------------------|--------------------------------------------------------|------------------------------------------|-----------------------------------|----------------------------------------------------|---------------------------------------|
| V | RM-1501 T | MARKETING RESEARCH | 29 | 82.76 | 3 | 1.8 | 31.03 | 1 | 0.4 | 2.2 |
| | RM-1502 T | BANK FINANCE | 29 | 100 | 3 | 1.8 | 75.86 | 3 | 1.2 | 3 |
| | RM-1503 T | HUMAN RESOURCE MANAGEMENT FOR RETAIL MANAGEMENT | 29 | 100 | 3 | 1.8 | 34.48 | 1 | 0.4 | 2.2 |
| | RM-1504 P | INTERNSHIP | 29 | 100 | 3 | 1.8 | 72.41 | 3 | 1.2 | 3 |
| | RM-1505 P | MATERIAL AND LOGISTICS MANAGEMENT | 11 | 100 | 3 | 1.8 | 18.18 | 1 | 0.4 | 2.2 |
| | RM-1506 P | RETAIL STORE OPERATION-III | 29 | 96.55 | 3 | 1.8 | 93.1 | 3 | 1.2 | 3 |
| VI | RM-1601 T | MARKETING MANAGEMENT | 40 | 27.5 | 1 | 0.6 | 87.5 | 3 | 1.2 | 1.8 |
| | RM-1602 T | RETAIL FINANCIAL SERVICES | 40 | 42.5 | 2 | 1.2 | 92.5 | 3 | 1.2 | 2.4 |
| | RM-1603 T | ENTREPRENEURSHIP DEVELOPMENT | 40 | 60 | 3 | 1.8 | 60 | 3 | 1.2 | 3 |
| | RM-1604 P | INTERNSHIP | 40 | 100 | 3 | 1.8 | 95 | 3 | 1.2 | 3 |
| | RM-1605 P | E-COMMERCE AND DIGITAL MARKETING | 40 | 30 | 1 | 0.6 | 77.5 | 3 | 1.2 | 1.8 |
| | RM-1606 P | RETAIL STORE OPERATION-IV | 40 | 90 | 3 | 1.8 | 62.5 | 3 | 1.2 | 3 |
| | | Total | 396 | 929.31 | 31 | 18.6 | 800.06 | 30 | 12 | 30.6 |
| | | Average | 33 | 77.44 | 2.58 | 1.55 | 66.67 | 2.5 | 1 | 2.55 |



| Levels of End Semester Examination | | | | |
|------------------------------------------|----------------------------------------------------------------|--|--|--|
| Level 1 | Below 40 % of students scoring more than average marks | | | |
| Level 2 | 40-59.99 % of students scored more than average marks | | | |
| Level 3 | 3 60 % and above students scoring more than average marks | | | |
| Levels of Continuous Internal Assessment | | | | |
| Level 1 | Below 40 % of students scoring more than average marks | | | |
| Level 2 | Level 2 40-59.99 % of students scoring more than average marks | | | |
| Level 3 | 60 % and above students scoring more than average marks | | | |

| Average Attainment by Direct Method | Average Attainment by Indirect Method | 70% of Average Attainment by direct method | 30 % of Average Attainment by indirect method | Average | Attainment Level |
|-------------------------------------------|---------------------------------------------|-----------------------------------------------------|-----------------------------------------------------|---------|------------------|
| 2.55 | 3 | 1.78 | 0.9 | 2.68 | 5 |

| Program Outcome Level | Target Attainment |
|--------------------------|----------------------|
| Level 1 | 0.5 - 1.0 |
| Level 2 | 1.0 - 1.5 |
| Level 3 | 1.5 - 2.0 |
| Level 4 | 2.0 - 2.5 |
| Level 5 | 2.5 - 3.0 |



Tuljaram Chaturchand College of Arts, Science & Commerce, Baramati (Autonomous)

Course and Program Outcome Attainment

Department of Sanskrit

Under Graduate Program: B.A.Sanskrit

Attainment of Course Outcomes (Direct Attainment) for Academic Year 2021 - 2022

| Sem | Course Code | Course Title | Total No.of Students | % of Students above 60 % in ESE | Level of Attainment ESE | Level in | % of Students above 60 % in CIA | ment | 40 % Attainment Level in CIA exam (II) | Attain ment of Course (I+II) |
|-----|----------------|------------------------------|-------------------------|---------------------------------------------|-------------------------------|----------|------------------------------------------|------|----------------------------------------------------|---------------------------------------|
| V | SANGEN3501 | SANSKRIT BHASHA PRABODH - I | 5 | 100 | 3 | 1.8 | 100 | 3 | 1.2 | 3 |
| VI | SANGEN3601 | SANSKRIT BHASHA PRABODH - II | 5 | | | | 100 | 3 | 1.2 | 1.2 |
| | - | Total | 10 | 100 | | 1.8 | 200 | 6 | 2.4 | 4.2 |
| | | Average | 5 | 50 | 1.5 | 0.9 | 100 | 3 | 1.2 | 2.1 |



| | Levels of End Semester Examination | | | | |
|------------------------------------------|--------------------------------------------------------------|--|--|--|--|
| Level 1 | Below 40 % of students scoring more than average marks | | | | |
| Level 2 | 40-59.99 % of students scored more than average marks | | | | |
| Level 3 | el 3 60 % and above students scoring more than average marks | | | | |
| Levels of Continuous Internal Assessment | | | | | |
| Level 1 | Below 40 % of students scoring more than average marks | | | | |
| Level 2 | 40-59.99 % of students scoring more than average marks | | | | |
| Level 3 | 60 % and above students scoring more than average marks | | | | |

| Average Attainment by Direct Method | Average Attainment by Indirect Method | 70% of Average Attainment by direct method | 30 % of Average Attainment by indirect method | Average | Attainment Level |
|-------------------------------------------|---------------------------------------------|-----------------------------------------------------|-----------------------------------------------------|---------|------------------|
| 2.1 | 3 | 1.47 | 0.9 | 2.37 | 4 |

| Program Outcome Level | Target Attainment |
|--------------------------|----------------------|
| Level 1 | 0.5 - 1.0 |
| Level 2 | 1.0 - 1.5 |
| Level 3 | 1.5 - 2.0 |
| Level 4 | 2.0 - 2.5 |
| Level 5 | 2.5 - 3.0 |



Tuljaram Chaturchand College of Arts, Science & Commerce, Baramati (Autonomous)

Course and Program Outcome Attainment

Department of Sociology

Under Graduate Program: B.A.Sociology

Attainment of Course Outcomes (Direct Attainment) for Academic Year 2021 - 2022

| Sem | Course Code | Course Title | Total No.of Students | % of Students above 60 % in ESE | Level of Attainment ESE | 60 % Attainment Level in endliterm exam (I) | % of Students above 60 % in CIA | Level of Attain ment CIA | 40 % Attainment Level in CIA exam (II) | Attain ment of Course (I+II) |
|-----|----------------|--------------------------------------|-------------------------|---------------------------------------------|-------------------------------|---------------------------------------------------------|------------------------------------------|-----------------------------------|----------------------------------------------------|---------------------------------------|
| ٧ | SOCGEN3501 | WORK AND SOCIETY / CRIME AND SOCIETY | 19 | 94.74 | 3 | 1.8 | 84.21 | 3 | 1.2 | 3 |
| | SOCSPL3502 | SOCIAL RESEARCH METHODS | 5 | 80 | 3 | 1.8 | 80 | 3 | 1.2 | 3 |
| | SOCSPL3503 | CONTEMPORARY INDIAN SOCIETY | 5 | 100 | 3 | 1.8 | 80 | 3 | 1.2 | 3 |
| VI | SOCGEN3601 | WORK AND SOCIETY / CRIME AND SOCIETY | 20 | 55 | 2 | 1.2 | 90 | 3 | 1.2 | 2.4 |
| | SOCSPL3602 | SOCIAL RESEARCH METHODS | 6 | 33.33 | 1 | 0.6 | 66.67 | 3 | 1.2 | 1.8 |
| | SOCSPL3603 | CONTEMPORARY INDIAN SOCIETY | 6 | 33.33 | 1 | 0.6 | 100 | 3 | 1.2 | 1.8 |
| | | Total | 61 | 396.4 | 13 | 7.8 | 500.88 | 18 | 7.2 | 15 |
| | | Average | 10.17 | 66.07 | 2.17 | 1.3 | 83.48 | 3 | 1.2 | 2.5 |



| | Levels of End Semester Examination | | | | |
|----------------------------------------------------------------|----------------------------------------------------------------|--|--|--|--|
| Level 1 | Below 40 % of students scoring more than average marks | | | | |
| Level 2 | 40-59.99 % of students scored more than average marks | | | | |
| Level 3 | 60 % and above students scoring more than average marks | | | | |
| | Levels of Continuous Internal Assessment | | | | |
| Level 1 Below 40 % of students scoring more than average marks | | | | | |
| Level 2 | Level 2 40-59.99 % of students scoring more than average marks | | | | |
| Level 3 | 60 % and above students scoring more than average marks | | | | |

| Average Attainment by Direct Method | Average Attainment by Indirect Method | 70% of Average Attainment by direct method | 30 % of Average Attainment by indirect method | Average | Attainment Level |
|-------------------------------------------|---------------------------------------------|-----------------------------------------------------|-----------------------------------------------------|---------|------------------|
| 2.5 | 3 | 1.75 | 0.9 | 2.65 | 5 |

| Program Outcome Level | Target Attainment |
|--------------------------|----------------------|
| Level 1 | 0.5 - 1.0 |
| Level 2 | 1.0 - 1.5 |
| Level 3 | 1.5 - 2.0 |
| Level 4 | 2.0 - 2.5 |
| Level 5 | 2.5 - 3.0 |



Tuljaram Chaturchand College of Arts, Science & Commerce, Baramati (Autonomous)

Course and Program Outcome Attainment

Department of Food Processing

Under Graduate Program : B.Voc. Food Processing

Attainment of Course Outcomes (Direct Attainment) for Academic Year 2021 - 2022


| Sem | Course Code | Course Title | Total No.of Students | % of Students above 60 % in ESE | Level of Attainment ESE | Level in | % of Students above 60 % in CIA | Level of Attain ment CIA | 40 % Attainment Level in CIA exam (II) | Attain ment of Course (I+II) |
|-----|----------------|--------------------------------------|-------------------------|---------------------------------------------|-------------------------------|----------|------------------------------------------|-----------------------------------|----------------------------------------------------|---------------------------------------|
| V | FP-13 T | DAIRY TECHNOLOGY | 43 | 100 | 3 | 1.8 | 100 | 3 | 1.2 | 3 |
| | FP-14 T | FOOD QUALITY, LAWS AND REGULATIONS | 4 | 100 | 3 | 1.8 | 100 | 3 | 1.2 | 3 |
| | FP-15 T | PRINCIPLE OF POST HARVEST TECHNOLOGY | | 100 | 3 | 1.8 | 100 | 3 | 1.2 | 3 |
| | FP-5.1 P | PRACTICAL OF DAIRY TECHNOLOGY | 4 | 75 | 3 | 1.8 | 100 | 3 | 1.2 | 3 |
| | FP-5.2 P | ENTREPRENEURSHIP DEVELOPMENT | 43 | 100 | 3 | 1.8 | 100 | 3 | 1.2 | 3 |
| | FP-5.3 P | PROJECT | 4 | 75 | 3 | 1.8 | 100 | 3 | 1.2 | 3 |
| VI | FP-16 T | ANIMAL PRODUCT TECHNOLOGY | 47 | 55.32 | 2 | 1.2 | 100 | 3 | 1.2 | 2.4 |
| | FP-17 T | FOOD, SAFETY, HYGIENE AND SANITATION | 47 | 51.06 | 2 | 1.2 | 100 | 3 | 1.2 | 2.4 |
| | FP-18 T | PACKAGING TECHNOLOGY | 47 | 38.3 | 1 | 0.6 | 100 | 3 | 1.2 | 1.8 |
| | FP-6.1 P | ANIMAL PRODUCT TECHNOLOGY | 47 | 55.32 | 2 | 1.2 | 100 | 3 | 1.2 | 2.4 |
| | FP-6.2 P | PRACTICAL OF PACKAGING TECHNOLOGY | 47 | 12.77 | 1 | 0.6 | 100 | 3 | 1.2 | 1.8 |
| | FP-6.3 P | INTERNSHIP | 47 | 55.32 | 2 | 1.2 | 100 | 3 | 1.2 | 2.4 |
| | | Total | 423 | 818.09 | 28 | 16.8 | 1200 | 36 | 14.4 | 31.2 |
| | | Average | 35.25 | 68.17 | 2.33 | 1.4 | 100 | 3 | 1.2 | 2.6 |



| | Levels of End Semester Examination | | | | |
|-----------------------------------------------------------------|-------------------------------------------------------------|--|--|--|--|
| Level 1 | el 1 Below 40 % of students scoring more than average marks | | | | |
| Level 2 40-59.99 % of students scored more than average marks | | | | | |
| Level 3 60 % and above students scoring more than average marks | | | | | |
| | Levels of Continuous Internal Assessment | | | | |
| Level 1 Below 40 % of students scoring more than average marks | | | | | |
| Level 2 40-59.99 % of students scoring more than average marks | | | | | |
| Level 3 | 60 % and above students scoring more than average marks | | | | |

| Average Attainment by Direct Method | Average Attainment by Indirect Method | 70% of Average Attainment by direct method | 30 % of Average Attainment by indirect method | Average | Attainment Level |
|-------------------------------------------|---------------------------------------------|-----------------------------------------------------|-----------------------------------------------------|---------|------------------|
| 2.6 | 3 | 1.82 | 0.9 | 2.72 | 5 |

| Program Outcome Level | Target Attainment |
|--------------------------|----------------------|
| Level 1 | 0.5 - 1.0 |
| Level 2 | 1.0 - 1.5 |
| Level 3 | 1.5 - 2.0 |
| Level 4 | 2.0 - 2.5 |
| Level 5 | 2.5 - 3.0 |



Tuljaram Chaturchand College of Arts, Science & Commerce, Baramati (Autonomous)

Course and Program Outcome Attainment

Department of Journailism

Under Graduate Program : B.Voc. Journalism

Attainment of Course Outcomes (Direct Attainment) for Academic Year 2021 - 2022

| Sem | Course Code | Course Title | Total No.of Students | % of Students above 60 % in ESE | Level of Attainment ESE | Level in enditerm | % of Students above 60 % in CIA | Level of Attain ment CIA | 40 % Attainment Level in CIA | Attain ment of Course (I+II) |
|-----|----------------|---------------------------------------------------|-------------------------|---------------------------------------------|-------------------------------|-------------------|------------------------------------------|-----------------------------------|---------------------------------------|---------------------------------------|
| V | JR-501 T | NEW MEDIA | 30 | 90 | 3 | exam (I) 1.8 | 76.67 | 3 | exam (II) 1.2 | 3 |
| | JR-502 T | INTRODUCTION TO MEDIA RESEARCH | 30 | 20 | 1 | 0.6 | 3.33 | 1 | 0.4 | 1 |
| | JR-503 T | MASS COMMUNICATION THEORY | 30 | 76.67 | 3 | 1.8 | 30 | 1 | 0.4 | 2.2 |
| | JR-504 P | NEW MEDIA-V | 30 | 3.33 | 1 | 0.6 | NA | NA | NA | 0.6 |
| | JR-505 P | VIDEO PRODUCTION PROJECT (SHORT FILM/DOCUMENTARY) | 30 | 13.33 | 1 | 0.6 | 10 | 1 | 0.4 | 1 |
| | JR-506 P | INDUSTRY INTERNSHIP | 32 | 71.88 | 3 | 1.8 | NA | NA | NA | 1.8 |
| VI | JR-601 T | BASICS OF ADVERTISING | 32 | 34.38 | 1 | 0.6 | 56.25 | 2 | 0.8 | 1.4 |
| | JR-602 T | BASICS OF PUBLIC RELATIONS | 32 | 37.5 | 1 | 0.6 | 50 | 2 | 0.8 | 1.4 |
| | JR-603 T | MEDIA MANAGEMENT | 32 | 28.12 | 1 | 0.6 | 12.5 | 1 | 0.4 | 1 |
| | JR-604 P | ADVERTISING PRACTICES | 32 | 59.38 | 2 | 1.2 | 81.25 | 3 | 1.2 | 2.4 |
| | JR-605 P | DISSERTATION/IN-DEPTH REPORTING (IDR) | 32 | 9.38 | 1 | 0.6 | 71.88 | 3 | 1.2 | 1.8 |
| | JR-606 P | INTERNSHIP | 32 | 37.5 | 1 | 0.6 | NA | NA | NA | 0.6 |
| | | Total | 374 | 481.47 | 19 | 11.4 | 391.88 | 17 | 6.8 | 18.2 |
| | | Average | 31.17 | 40.12 | 1.58 | 0.95 | 32.66 | 1.42 | 0.57 | 1.52 |



| | Levels of End Semester Examination | | | | | | |
|---------|----------------------------------------------------------------|--|--|--|--|--|--|
| Level 1 | Below 40 % of students scoring more than average marks | | | | | | |
| Level 2 | 40-59.99 % of students scored more than average marks | | | | | | |
| Level 3 | el 3 60 % and above students scoring more than average marks | | | | | | |
| | Levels of Continuous Internal Assessment | | | | | | |
| Level 1 | Below 40 % of students scoring more than average marks | | | | | | |
| Level 2 | Level 2 40-59.99 % of students scoring more than average marks | | | | | | |
| Level 3 | 60 % and above students scoring more than average marks | | | | | | |

| Average Attainment by Direct Method | Average Attainment by Indirect Method | 70% of Average Attainment by direct method | 30 % of Average Attainment by indirect method | Average | Attainment Level |
|-------------------------------------------|---------------------------------------------|-----------------------------------------------------|-----------------------------------------------------|---------|------------------|
| 1.52 | 3 | 1.06 | 0.9 | 1.96 | 3 |

| Program Outcome Level | Target Attainment |
|--------------------------|----------------------|
| Level 1 | 0.5 - 1.0 |
| Level 2 | 1.0 - 1.5 |
| Level 3 | 1.5 - 2.0 |
| Level 4 | 2.0 - 2.5 |
| Level 5 | 2.5 - 3.0 |





Tuljaram Chaturchand College of Arts, Science & Commerce, Baramati (Autonomous)

Course and Program Outcome Attainment Department of Computer Science

Under Graduate Program : B.Sc.Computer Science

| Sem | Course Code | Course Title | Total No.of Students | % of Students above 60 % in ESE | Level of Attainment ESE | 60 % Attainment Level in enditerm exam (I) | % of Students above 60 % in CIA | Level of Attain ment CIA | 40 % Attainment Level in CIA exam (II) | Attain ment of Course (I+II) |
|-----|----------------|-------------------------------------------------------------|-------------------------|---------------------------------------------|-------------------------------|--------------------------------------------------------|------------------------------------------|-----------------------------------|----------------------------------------------------|---------------------------------------|
| V | CSCO3501 | SYSTEM PROGRAMMING & OPERATING SYSTEM | 143 | 95.8 | 3 | 1.8 | 88.81 | 3 | 1.2 | 3 |
| | CSCO3502 | THEORETICAL COMPUTER SCIENCE | 143 | 100 | 3 | 1.8 | 86.01 | 3 | 1.2 | 3 |
| | CSCO3503 | COMPUTER NETWORKS - I | 143 | 99.3 | 3 | 1.8 | 95.8 | 3 | 1.2 | 3 |
| | CSCO3504 | WEB DEVELOPMENT – I | 143 | 95.8 | 3 | 1.8 | 86.71 | 3 | 1.2 | 3 |
| | CSCO3505 | ADVANCED PROGRAMMING IN JAVA | 143 | 97.9 | 3 | 1.8 | 100 | 3 | 1.2 | 3 |
| | CSCO3506 | OBJECT ORIENTED SOFTWARE ENGINEERING | 143 | 100 | 3 | 1.8 | 100 | 3 | 1.2 | 3 |
| | CSCO3507 | LAB COURSE I: BASED ON CSCO3501 | 143 | 86.01 | 3 | 1.8 | 100 | 3 | 1.2 | 3 |
| | CSCO3508 | LAB COURSE II: BASED ON CSCO3505 | 143 | 46.15 | 2 | 1.2 | 100 | 3 | 1.2 | 2.4 |
| | CSCO3509 | LAB COURSE III: BASED ON CSCO3504 | 143 | 57.34 | 2 | 1.2 | 100 | 3 | 1.2 | 2.4 |
| VI | CSCO3601 | ADVANCED OPERATING SYSTEM | 146 | 21.23 | 1 | 0.6 | 76.71 | 3 | 1.2 | 1.8 |
| | CSCO3602 | COMPILER CONSTRUCTION | 146 | 9.59 | 1 | 0.6 | 58.22 | 2 | 0.8 | 1.4 |
| | CSCO3603 | COMPUTER NETWORKS - II | 146 | 6.85 | 1 | 0.6 | 93.15 | 3 | 1.2 | 1.8 |
| | CSCO3604 | WEB DEVELOPMENT-II | 146 | 12.33 | 1 | 0.6 | 83.56 | 3 | 1.2 | 1.8 |
| | CSCO3605 | ADVANCED JAVA TECHNOLOGIES – FRAMEWORKS | 146 | 13.7 | 1 | 0.6 | 97.95 | 3 | 1.2 | 1.8 |
| | CSCO3606 | SOFTWARE METRICS & PROJECT MANAGEMENT | 146 | 32.19 | 1 | 0.6 | 98.63 | 3 | 1.2 | 1.8 |
| | CSCO3607 | LAB COURSE I: BASED ON CSCO3601 | 146 | 75.34 | 3 | 1.8 | 92.47 | 3 | 1.2 | 3 |
| | CSCO3608 | LAB COURSE II: BASED ON CSCO3605 & MINI PROJECT USING JAVA | 146 | 66.44 | 3 | 1.8 | 79.45 | 3 | 1.2 | 3 |
| | CSCO3609 | LAB COURSE III: BASED ON CSCO3604 & MINI PROJECT USING PHP. | 146 | 54.79 | 2 | 1.2 | 76.03 | 3 | 1.2 | 2.4 |
| | | | | | | | | | | |

| | Total | 2601 | 1070.76 | 39 | 23.4 | 1613.5 | 53 | 21.2 | 44.6 |
|--|---------|-------|---------|------|------|--------|------|------|------|
| | Average | 144.5 | 59.49 | 2.17 | 1.3 | 89.64 | 2.94 | 1.18 | 2.48 |



| | Levels of End Semester Examination | | | | | |
|---------|---------------------------------------------------------|--|--|--|--|--|
| Level 1 | Below 40 % of students scoring more than average marks | | | | | |
| Level 2 | 40-59.99 % of students scored more than average marks | | | | | |
| Level 3 | 60 % and above students scoring more than average marks | | | | | |
| | Levels of Continuous Internal Assessment | | | | | |
| Level 1 | Below 40 % of students scoring more than average marks | | | | | |
| Level 2 | 40-59.99 % of students scoring more than average marks | | | | | |
| Level 3 | 60 % and above students scoring more than average marks | | | | | |

| Average Attainment by Direct Method | Average Attainment by Indirect Method | 70% of Average Attainment by direct method | 30 % of Average Attainment by indirect method | Average | Attainment Level |
|-------------------------------------------|---------------------------------------------|-----------------------------------------------------|-----------------------------------------------------|---------|------------------|
| 2.48 | 3 | 1.74 | 0.9 | 2.64 | 5 |

| Program Outcome Level | Target Attainment |
|--------------------------|----------------------|
| Level 1 | 0.5 - 1.0 |
| Level 2 | 1.0 - 1.5 |
| Level 3 | 1.5 - 2.0 |
| Level 4 | 2.0 - 2.5 |
| Level 5 | 2.5 - 3.0 |





Tuljaram Chaturchand College of Arts, Science & Commerce, Baramati (Autonomous) Course and Program Outcome Attainment

Department of Statistics

Under Graduate Program: B.Sc.Statistics

| Sem | Course Code | Course Title | Total No.of Students | % of Students above 60 % in ESE | Level of Attainment ESE | 60 % Attainment Level in end∄term exam (I) | % of Students above 60 % in CIA | Level of Attain ment CIA | 40 % Attainment Level in CIA exam (II) | Attain ment of Course (I+II) |
|-----|----------------|---------------------------------------------|-------------------------|---------------------------------------------|-------------------------------|--------------------------------------------------------|------------------------------------------|-----------------------------------|----------------------------------------------------|---------------------------------------|
| V | STAT3501 | DISTRIBUTION THEORY | 48 | 95.83 | 3 | 1.8 | 93.75 | 3 | 1.2 | 3 |
| | STAT3502 | STATISTICAL INFERENCE- I | 48 | 95.83 | 3 | 1.8 | 91.67 | 3 | 1.2 | 3 |
| | STAT3503 | SAMPLING METHODS | 48 | 97.92 | 3 | 1.8 | 83.33 | 3 | 1.2 | 3 |
| | STAT3504 | DESIGN OF EXPERIMENTS | 48 | 100 | 3 | 1.8 | 95.83 | 3 | 1.2 | 3 |
| | STAT3505 | C- PROGRAMMING | 48 | 100 | 3 | 1.8 | 97.92 | 3 | 1.2 | 3 |
| | STAT3506(A) | INTRODUCTION TO STOCHASTIC PROCESSES | 48 | 89.58 | 3 | 1.8 | 77.08 | 3 | 1.2 | 3 |
| | STAT3507 | STATISTICS PRACTICAL- V | 48 | 93.75 | 3 | 1.8 | 89.58 | 3 | 1.2 | 3 |
| | STAT3508 | STATISTICS PRACTICAL- VI | 48 | 97.92 | 3 | 1.8 | 97.92 | 3 | 1.2 | 3 |
| | STAT3509 | STATISTICS PRACTICAL- VII | 48 | 83.33 | 3 | 1.8 | 97.92 | 3 | 1.2 | 3 |
| VI | STAT3601 | INTRODUCTION TO REGRESSION ANALYSIS | 48 | 47.92 | 2 | 1.2 | 97.92 | 3 | 1.2 | 2.4 |
| | STAT3602 | STATISTICAL INFERENCE- II | 48 | 64.58 | 3 | 1.8 | 91.67 | 3 | 1.2 | 3 |
| | STAT3603 | STATISTICAL QUALITY CONTROL AND RELIABILITY | 48 | 16.67 | 1 | 0.6 | 89.58 | 3 | 1.2 | 1.8 |
| | STAT3604 | OPERATIONS RESEARCH | 48 | 68.75 | 3 | 1.8 | 91.67 | 3 | 1.2 | 3 |
| | STAT3605 | STATISTICAL COMPUTING USING R- SOFTWARE | 48 | 50 | 2 | 1.2 | 97.92 | 3 | 1.2 | 2.4 |
| | STAT3606(B) | ACTURIAL STATISTICS | 48 | 39.58 | 1 | 0.6 | 45.83 | 2 | 0.8 | 1.4 |
| | STAT3607 | STATISTICS PRACTICAL- VIII | 48 | 95.83 | 3 | 1.8 | 97.92 | 3 | 1.2 | 3 |
| | STAT3608 | STATISTICS PRACTICAL- IX | 48 | 77.08 | 3 | 1.8 | 95.83 | 3 | 1.2 | 3 |
| | STAT3609 | PROJECT | 48 | 97.92 | 3 | 1.8 | 97.92 | 3 | 1.2 | 3 |
| | | | | | | | | | | |


| | Total | 864 | 1412.49 | 48 | 28.8 | 1631.26 | 53 | 21.2 | 50 |
|--|---------|-----|---------|------|------|---------|------|------|------|
| | Average | 48 | 78.47 | 2.67 | 1.6 | 90.63 | 2.94 | 1.18 | 2.78 |



| | Levels of End Semester Examination | | | | | |
|---------|---------------------------------------------------------|--|--|--|--|--|
| Level 1 | Below 40 % of students scoring more than average marks | | | | | |
| Level 2 | 40-59.99 % of students scored more than average marks | | | | | |
| Level 3 | 60 % and above students scoring more than average marks | | | | | |
| | Levels of Continuous Internal Assessment | | | | | |
| Level 1 | Below 40 % of students scoring more than average marks | | | | | |
| Level 2 | 40-59.99 % of students scoring more than average marks | | | | | |
| Level 3 | 60 % and above students scoring more than average marks | | | | | |

| Average Attainment by Direct Method | Average Attainment by Indirect Method | 70% of Average Attainment by direct method | 30 % of Average Attainment by indirect method | Average | Attainment Level |
|-------------------------------------------|---------------------------------------------|-----------------------------------------------------|-----------------------------------------------------|---------|------------------|
| 2.78 | 3 | 1.95 | 0.9 | 2.85 | 5 |

| Program Outcome Level | Target Attainment |
|--------------------------|----------------------|
| Level 1 | 0.5 - 1.0 |
| Level 2 | 1.0 - 1.5 |
| Level 3 | 1.5 - 2.0 |
| Level 4 | 2.0 - 2.5 |
| Level 5 | 2.5 - 3.0 |





Tuljaram Chaturchand College of Arts, Science & Commerce, Baramati (Autonomous) Course and Program Outcome Attainment

Department of Zoology

Under Graduate Program: B.Sc.Zoology

| Sem | Course Code | Course Title | Total No.of Students | % of Students above 60 % in ESE | Level of Attainment ESE | 60 % Attainment Level in end∄term exam (I) | % of Students above 60 % in CIA | Level of Attain ment CIA | 40 % Attainment Level in CIA exam (II) | Attain ment of Course (I+II) |
|-----|----------------|--------------------------------------|-------------------------|---------------------------------------------|-------------------------------|--------------------------------------------------------|------------------------------------------|-----------------------------------|----------------------------------------------------|---------------------------------------|
| V | ZOO3501 | ANIMAL SYSTEMATICS & DIVERSITY-V | 18 | 94.44 | 3 | 1.8 | 83.33 | 3 | 1.2 | 3 |
| | ZOO3502 | MAMMALIAN HISTOLOGY | 18 | 88.89 | 3 | 1.8 | 88.89 | 3 | 1.2 | 3 |
| | ZOO3503 | BIOCHEMISTRY | 18 | 100 | 3 | 1.8 | 66.67 | 3 | 1.2 | 3 |
| | ZOO3504 | ENVIRONMENTAL BIOLOGY & TOXICOLOGY | 18 | 94.44 | 3 | 1.8 | 77.78 | 3 | 1.2 | 3 |
| | ZOO3505 | PARASITOLOGY | 18 | 83.33 | 3 | 1.8 | 94.44 | 3 | 1.2 | 3 |
| | ZOO3506 | CELL BIOLOGY | 18 | 100 | 3 | 1.8 | 83.33 | 3 | 1.2 | 3 |
| | ZOO3507 | ZOOLOGY PRACTICAL-V | 18 | 94.44 | 3 | 1.8 | 100 | 3 | 1.2 | 3 |
| | ZOO3508 | ZOOLOGY PRACTICAL-VI | 18 | 55.56 | 2 | 1.2 | 66.67 | 3 | 1.2 | 2.4 |
| | ZOO3509 | ZOOLOGY PRACTICAL-VII | 18 | 94.44 | 3 | 1.8 | 66.67 | 3 | 1.2 | 3 |
| VI | ZOO3601 | BIOLOGICAL TECHNIQUES | 18 | 38.89 | 1 | 0.6 | 100 | 3 | 1.2 | 1.8 |
| | ZOO3602 | MAMMALIAN PHYSIOLOGY & ENDOCRINOLOGY | 18 | 16.67 | 1 | 0.6 | 100 | 3 | 1.2 | 1.8 |
| | ZOO3603 | GENETICS & MOLECULAR BIOLOGY | 18 | 44.44 | 2 | 1.2 | 100 | 3 | 1.2 | 2.4 |
| | ZOO3604 | ORGANIC EVOLUTION | 18 | 33.33 | 1 | 0.6 | 100 | 3 | 1.2 | 1.8 |
| | ZOO3605 | GENERAL EMBRYOLOGY | 18 | 50 | 2 | 1.2 | 100 | 3 | 1.2 | 2.4 |
| | ZOO3606 | MEDICAL ENTOMOLOGY | 18 | 66.67 | 3 | 1.8 | 100 | 3 | 1.2 | 3 |
| | ZOO3607 | ZOOLOGY PRACTICAL-VIII | 18 | 94.44 | 3 | 1.8 | 94.44 | 3 | 1.2 | 3 |
| | ZOO3608 | ZOOLOGY PRACTICAL-IX | 18 | 94.44 | 3 | 1.8 | 94.44 | 3 | 1.2 | 3 |
| | ZOO3609 | PROJECT | 18 | 88.89 | 3 | 1.8 | 100 | 3 | 1.2 | 3 |
| | | | | | | | | | | |

| Total | 324 | 1333.31 | 45 | 27 | 1616.66 | 54 | 21.6 | 48.6 |
|---------|-----|---------|-----|-----|---------|----|------|------|
| Average | 18 | 74.07 | 2.5 | 1.5 | 89.81 | 3 | 1.2 | 2.7 |



| | Levels of End Semester Examination | | | | | |
|---------|---------------------------------------------------------|--|--|--|--|--|
| Level 1 | Below 40 % of students scoring more than average marks | | | | | |
| Level 2 | 40-59.99 % of students scored more than average marks | | | | | |
| Level 3 | 60 % and above students scoring more than average marks | | | | | |
| | Levels of Continuous Internal Assessment | | | | | |
| Level 1 | Below 40 % of students scoring more than average marks | | | | | |
| Level 2 | 40-59.99 % of students scoring more than average marks | | | | | |
| Level 3 | 60 % and above students scoring more than average marks | | | | | |

| Average Attainment by Direct Method | Average Attainment by Indirect Method | 70% of Average Attainment by direct method | 30 % of Average Attainment by indirect method | Average | Attainment Level |
|-------------------------------------------|---------------------------------------------|-----------------------------------------------------|-----------------------------------------------------|---------|------------------|
| 2.7 | 3 | 1.89 | 0.9 | 2.79 | 5 |

| Program Outcome Level | Target Attainment |
|--------------------------|----------------------|
| Level 1 | 0.5 - 1.0 |
| Level 2 | 1.0 - 1.5 |
| Level 3 | 1.5 - 2.0 |
| Level 4 | 2.0 - 2.5 |
| Level 5 | 2.5 - 3.0 |





Tuljaram Chaturchand College of Arts, Science & Commerce, Baramati (Autonomous) Course and Program Outcome Attainment

Department of Botany

Under Graduate Program: B.Sc.Botany

| Sem | Course Code | Course Title Tot | | % of Students above 60 % in ESE | Level of Attainment ESE | 60 % Attainment Level in enditerm exam (I) | % of Students above 60 % in CIA | Level of Attain ment CIA | 40 % Attainment Level in CIA exam (II) | Attain ment of Course (I+II) |
|-----|----------------|---------------------------------------------------------------|----|---------------------------------------------|-------------------------------|--------------------------------------------------------|------------------------------------------|-----------------------------------|----------------------------------------------------|---------------------------------------|
| V | BOT3501 | CRYPTOGAMIC BOTANY (ALGAE, FUNGI, BRYOPHYTES & PTERIDOPHYTES) | 24 | 95.83 | 3 | 1.8 | 100 | 3 | 1.2 | 3 |
| | BOT3502 | SPERMATOPHYTA AND PALAEOBOTANY | 24 | 91.67 | 3 | 1.8 | 70.83 | 3 | 1.2 | 3 |
| | BOT3503 | CELL AND MOLECULAR BIOLOGY | 24 | 100 | 3 | 1.8 | 100 | 3 | 1.2 | 3 |
| | BOT3504 | INDUSTRIAL BOTANY | 24 | 58.33 | 2 | 1.2 | 91.67 | 3 | 1.2 | 2.4 |
| | BOT3505 | BIOSTATISTICS | 24 | 91.67 | 3 | 1.8 | 95.83 | 3 | 1.2 | 3 |
| | BOT3506 | RESEARCH METHODOLOGY | 24 | 87.5 | 3 | 1.8 | 95.83 | 3 | 1.2 | 3 |
| | BOT3507 | BOTANY PRACTICAL - I | 24 | 91.67 | 3 | 1.8 | 100 | 3 | 1.2 | 3 |
| | BOT3508 | BOTANY PRACTICAL - II | 24 | 95.83 | 3 | 1.8 | 100 | 3 | 1.2 | 3 |
| | BOT3509 | BOTANY PRACTICAL - III | 24 | 66.67 | 3 | 1.8 | 79.17 | 3 | 1.2 | 3 |
| VI | BOT3601 | PLANT PHYSIOLOGY AND BIOCHEMISTRY | 24 | 50 | 2 | 1.2 | 100 | 3 | 1.2 | 2.4 |
| | BOT3602 | PLANT BIOTECHNOLOGY | 24 | 29.17 | 1 | 0.6 | 100 | 3 | 1.2 | 1.8 |
| | BOT3603 | GENETICS AND PLANT BREEDING | 24 | 41.67 | 2 | 1.2 | 100 | 3 | 1.2 | 2.4 |
| | BOT3604 | PLANT PATHOLOGY | 24 | 62.5 | 3 | 1.8 | 100 | 3 | 1.2 | 3 |
| | BOT3605 | PHARMACOGNOSY | 24 | 66.67 | 3 | 1.8 | 95.83 | 3 | 1.2 | 3 |
| | BOT3606 | BOTANICAL TECHNIQUES | 24 | 8.33 | 1 | 0.6 | 100 | 3 | 1.2 | 1.8 |
| | BOT3607 | BOTANY PRACTICAL - I | 24 | 100 | 3 | 1.8 | 75 | 3 | 1.2 | 3 |
| | BOT3608 | BOTANY PRACTICAL - II | 24 | 95.83 | 3 | 1.8 | 58.33 | 2 | 0.8 | 2.6 |
| | BOT3609 | PROJECT | 24 | 95.83 | 3 | 1.8 | 29.17 | 1 | 0.4 | 2.2 |
| | | | | | | | | | | |

| | Total | 432 | 1329.17 | 47 | 28.2 | 1591.66 | 51 | 20.4 | 48.6 |
|--|---------|-----|---------|------|------|---------|------|------|------|
| | Average | 24 | 73.84 | 2.61 | 1.57 | 88.43 | 2.83 | 1.13 | 2.7 |



| | Levels of End Semester Examination | | | | | | |
|---------|---------------------------------------------------------|--|--|--|--|--|--|
| Level 1 | Below 40 % of students scoring more than average marks | | | | | | |
| Level 2 | 40-59.99 % of students scored more than average marks | | | | | | |
| Level 3 | 60 % and above students scoring more than average marks | | | | | | |
| | Levels of Continuous Internal Assessment | | | | | | |
| Level 1 | Below 40 % of students scoring more than average marks | | | | | | |
| Level 2 | 40-59.99 % of students scoring more than average marks | | | | | | |
| Level 3 | 60 % and above students scoring more than average marks | | | | | | |

| Average Attainment by Direct Method | Average Attainment by Indirect Method | 70% of Average Attainment by direct method | 30 % of Average Attainment by indirect method | Average | Attainment Level |
|-------------------------------------------|---------------------------------------------|-----------------------------------------------------|-----------------------------------------------------|---------|------------------|
| 2.7 | 3 | 1.89 | 0.9 | 2.79 | 5 |

| Program Outcome Level | Target Attainment |
|--------------------------|----------------------|
| Level 1 | 0.5 - 1.0 |
| Level 2 | 1.0 - 1.5 |
| Level 3 | 1.5 - 2.0 |
| Level 4 | 2.0 - 2.5 |
| Level 5 | 2.5 - 3.0 |





Tuljaram Chaturchand College of Arts, Science & Commerce, Baramati (Autonomous) Course and Program Outcome Attainment

Department of Chemistry

Under Graduate Program : B.Sc.Chemistry

| Sem | Course Code | Course Title | Total No.of Students | % of Students above 60 % in ESE | Level of Attainment ESE | 60 % Attainment Level in end⊪term exam (I) | % of Students above 60 % in CIA | Level of Attain ment CIA | 40 % Attainment Level in CIA exam (II) | Attain ment of Course (I+II) |
|-----|----------------|------------------------------------------------------------------|-------------------------|---------------------------------------------|-------------------------------|--------------------------------------------------------|------------------------------------------|-----------------------------------|----------------------------------------------------|---------------------------------------|
| V | CHEM3501 | PHYSICAL CHEMISTRY- I | 94 | 97.87 | 3 | 1.8 | 67.02 | 3 | 1.2 | 3 |
| | CHEM3502 | INORGANIC CHEMISTRY-I | 94 | 97.87 | 3 | 1.8 | 90.43 | 3 | 1.2 | 3 |
| | CHEM3503 | ORGANIC CHEMISTRY-I | 94 | 92.55 | 3 | 1.8 | 95.74 | 3 | 1.2 | 3 |
| | CHEM3504 | ANALYTICAL CHEMISTRY-I | 94 | 92.55 | 3 | 1.8 | 67.02 | 3 | 1.2 | 3 |
| | CHEM3505 | INDUSTRIAL CHEMISTRY-I | 94 | 97.87 | 3 | 1.8 | 72.34 | 3 | 1.2 | 3 |
| | CHEM3506(D) | ENVIRONMENTAL AND GREEN CHEMISTRY-I | 94 | 97.87 | 3 | 1.8 | 53.19 | 2 | 0.8 | 2.6 |
| | CHEM3507 | PHYSICAL CHEMISTRY PRACTICAL-I | 94 | 87.23 | 3 | 1.8 | 97.87 | 3 | 1.2 | 3 |
| | CHEM3508 | INORGANIC CHEMISTRY PRACTICAL- I | 94 | 96.81 | 3 | 1.8 | 87.23 | 3 | 1.2 | 3 |
| | CHEM3509 | ORGANIC CHEMISTRY PRACTICAL - I | 94 | 93.62 | 3 | 1.8 | 95.74 | 3 | 1.2 | 3 |
| VI | CHEM3601 | PHYSICAL CHEMISTRY- II | 94 | 15.96 | 1 | 0.6 | 92.55 | 3 | 1.2 | 1.8 |
| | CHEM3602 | INORGANIC CHEMISTRY-II | 94 | 34.04 | 1 | 0.6 | 88.3 | 3 | 1.2 | 1.8 |
| | CHEM3603 | ORGANIC CHEMISTRY-II | 94 | 6.38 | 1 | 0.6 | 90.43 | 3 | 1.2 | 1.8 |
| | CHEM3604 | ANALYTICAL CHEMISTRY-II | 94 | 19.15 | 1 | 0.6 | 82.98 | 3 | 1.2 | 1.8 |
| | CHEM3605 | INDUSTRIAL CHEMISTRY-II | 94 | 19.15 | 1 | 0.6 | 74.47 | 3 | 1.2 | 1.8 |
| | CHEM3606(D) | ENVIRONMENTAL AND GREEN CHEMISTRY-II | 94 | 4.26 | 1 | 0.6 | 59.57 | 2 | 0.8 | 1.4 |
| | CHEM3607 | PHYSICAL CHEMISTRY PRACTICAL-II OR PHYSICAL CHEMISTRY PROJECT | 94 | 80.85 | 3 | 1.8 | 97.87 | 3 | 1.2 | 3 |
| | CHEM3608 | INORGANIC CHEMISTRY PRACTICAL- II OR INORGANIC CHEMISTRY PROJECT | 94 | 78.72 | 3 | 1.8 | 90.43 | 3 | 1.2 | 3 |
| | CHEM3609 | ORGANIC CHEMISTRY PRACTICAL – II OR ORGANIC CHEMISTRY PROJECT | 94 | 69.15 | 3 | 1.8 | 96.81 | 3 | 1.2 | 3 |
| | | | | | | | | | | |

| Total | 1692 | 1181.9 | 42 | 25.2 | 499.99 | 52 | 20.8 | 46 |
|---------|------|--------|------|------|--------|------|------|------|
| Average | 94 | 65.66 | 2.33 | 1.4 | 83.33 | 2.89 | 1.16 | 2.56 |

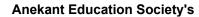


| | Levels of End Semester Examination | | | | | | |
|---------|---------------------------------------------------------|--|--|--|--|--|--|
| Level 1 | Below 40 % of students scoring more than average marks | | | | | | |
| Level 2 | 40-59.99 % of students scored more than average marks | | | | | | |
| Level 3 | 60 % and above students scoring more than average marks | | | | | | |
| | Levels of Continuous Internal Assessment | | | | | | |
| Level 1 | Below 40 % of students scoring more than average marks | | | | | | |
| Level 2 | 40-59.99 % of students scoring more than average marks | | | | | | |
| Level 3 | 60 % and above students scoring more than average marks | | | | | | |

| Average Attainment by Direct Method | Average Attainment by Indirect Method | 70% of Average Attainment by direct method | 30 % of Average Attainment by indirect method | Average | Attainment Level |
|-------------------------------------------|---------------------------------------------|-----------------------------------------------------|-----------------------------------------------------|---------|------------------|
| 2.56 | 3 | 1.79 | 0.9 | 2.69 | 5 |

| Program Outcome Level | Target Attainment |
|--------------------------|----------------------|
| Level 1 | 0.5 - 1.0 |
| Level 2 | 1.0 - 1.5 |
| Level 3 | 1.5 - 2.0 |
| Level 4 | 2.0 - 2.5 |
| Level 5 | 2.5 - 3.0 |







Tuljaram Chaturchand College of Arts, Science & Commerce, Baramati (Autonomous)

Course and Program Outcome Attainment

Department of Commerce

Under Graduate Program : B.Com.Commerce

| Sem | Course Code | Course Title | Total No.of Students | % of Students above 60 % in ESE | Level of Attainment ESE | 60 % Attainment Level in end⊪term exam (I) | % of Students above 60 % in CIA | Level of Attain ment CIA | 40 % Attainment Level in CIA exam (II) | Attain ment of Course (I+II) |
|-----|----------------|----------------------------------|-------------------------|---------------------------------------------|-------------------------------|--------------------------------------------------------|------------------------------------------|-----------------------------------|----------------------------------------------------|---------------------------------------|
| V | COMBRF3501 | BUSINESS REGULATORY FRAMEWORK-I | 422 | 86.97 | 3 | 1.8 | 65.4 | 3 | 1.2 | 3 |
| | COMAA3502 | ADVANCED ACCOUNTING - I | 422 | 96.21 | 3 | 1.8 | 88.15 | 3 | 1.2 | 3 |
| | COMIE3503 | INTERNATIONAL ECONOMICS - I | 422 | 93.84 | 3 | 1.8 | 92.42 | 3 | 1.2 | 3 |
| | COMA3504 | AUDITING | 422 | 75.59 | 3 | 1.8 | 63.03 | 3 | 1.2 | 3 |
| | COMMM3505A | MARKETING MANAGEMENT - III | 135 | 46.67 | 2 | 1.2 | 84.44 | 3 | 1.2 | 2.4 |
| | COMCWA3505 | COST AND WORKS ACCOUNTING - III | 144 | 97.22 | 3 | 1.8 | 85.42 | 3 | 1.2 | 3 |
| | COMBF3505C | BANKING AND FINANCE - III | 119 | 90.76 | 3 | 1.8 | 67.23 | 3 | 1.2 | 3 |
| | COMBS3505D | BUSINESS STATISTICS - III | 24 | 29.17 | 1 | 0.6 | 8.33 | 1 | 0.4 | 1 |
| | COMMM3506A | MARKETING MANAGEMENT - IV | 135 | 91.85 | 3 | 1.8 | 87.41 | 3 | 1.2 | 3 |
| | COMCWA3506 | COST AND WORKS ACCOUNTING - IV | 144 | 95.14 | 3 | 1.8 | 93.75 | 3 | 1.2 | 3 |
| | COMBF3506C | BANKING AND FINANCE - IV | 119 | 83.19 | 3 | 1.8 | 45.38 | 2 | 0.8 | 2.6 |
| | COMBS3506D | BUSINESS STATISTICS - IV | 24 | 45.83 | 2 | 1.2 | 33.33 | 1 | 0.4 | 1.6 |
| VI | COMAA3602 | ADVANCED ACCOUNTING - II | 422 | 10.9 | 1 | 0.6 | 91.71 | 3 | 1.2 | 1.8 |
| | COMBRF3601 | BUSINESS REGULATORY FRAMEWORK-II | 422 | 20.85 | 1 | 0.6 | 93.6 | 3 | 1.2 | 1.8 |
| | COMBRF3601 | BUSINESS REGULATORY FRAMEWORK-II | 422 | 20.85 | 1 | 0.6 | 93.6 | 3 | 1.2 | 1.8 |
| | COMAA3602 | ADVANCED ACCOUNTING - II | 422 | 10.9 | 1 | 0.6 | 91.71 | 3 | 1.2 | 1.8 |
| | COMIE3603 | INTERNATIONAL ECONOMICS - II | 422 | 28.44 | 1 | 0.6 | 90.28 | 3 | 1.2 | 1.8 |
| | COMT3604 | TAXATION | 422 | 17.54 | 1 | 0.6 | 93.13 | 3 | 1.2 | 1.8 |
| | COMMM3605A | MARKETING MANAGEMENT - V | 135 | 20 | 1 | 0.6 | 94.81 | 3 | 1.2 | 1.8 |
| | | | | | | | | | | |

| VI | COMCWA3605 | COST AND WORKS ACCOUNTING - V | 144 | 18.75 | 1 | 0.6 | 97.22 | 3 | 1.2 | 1.8 |
|----|------------|-------------------------------|--------|---------|------|------|---------|------|------|------|
| | COMBF3605C | BANKING AND FINANCE - V | 119 | 22.69 | 1 | 0.6 | 87.39 | 3 | 1.2 | 1.8 |
| | COMBS3605D | BUSINESS STATISTICS - V | 24 | 4.17 | 1 | 0.6 | 91.67 | 3 | 1.2 | 1.8 |
| | COMMM3606A | MARKETING MANAGEMENT - VI | 135 | 8.15 | 1 | 0.6 | 86.67 | 3 | 1.2 | 1.8 |
| | COMCWA3606 | COST AND WORKS ACCOUNTING- VI | 144 | 36.81 | 1 | 0.6 | 84.03 | 3 | 1.2 | 1.8 |
| | COMBF3606C | BANKING AND FINANCE – VI | 119 | 25.21 | 1 | 0.6 | 88.24 | 3 | 1.2 | 1.8 |
| | COMBS3606D | BUSINESS STATISTICS - VI | 24 | 20.83 | 1 | 0.6 | 100 | 3 | 1.2 | 1.8 |
| | • | Total | 5908 | 1198.53 | 46 | 27.6 | 2098.35 | 73 | 29.2 | 56.8 |
| | | Average | 227.23 | 46.1 | 1.77 | 1.06 | 80.71 | 2.81 | 1.12 | 2.18 |






| | Levels of End Semester Examination | | | | | | |
|---------|---------------------------------------------------------|--|--|--|--|--|--|
| Level 1 | Below 40 % of students scoring more than average marks | | | | | | |
| Level 2 | 40-59.99 % of students scored more than average marks | | | | | | |
| Level 3 | 60 % and above students scoring more than average marks | | | | | | |
| | Levels of Continuous Internal Assessment | | | | | | |
| Level 1 | Below 40 % of students scoring more than average marks | | | | | | |
| Level 2 | 40-59.99 % of students scoring more than average marks | | | | | | |
| Level 3 | 60 % and above students scoring more than average marks | | | | | | |

| Average Attainment by Direct Method | Average Attainment by Indirect Method | 70% of Average Attainment by direct method | 30 % of Average Attainment by indirect method | Average | Attainment Level |
|-------------------------------------------|---------------------------------------------|-----------------------------------------------------|-----------------------------------------------------|---------|------------------|
| 2.18 | 3 | 1.53 | 0.9 | 2.43 | 4 |

| Program Outcome Level | Target Attainment |
|--------------------------|----------------------|
| Level 1 | 0.5 - 1.0 |
| Level 2 | 1.0 - 1.5 |
| Level 3 | 1.5 - 2.0 |
| Level 4 | 2.0 - 2.5 |
| Level 5 | 2.5 - 3.0 |



Tuljaram Chaturchand College of Arts, Science & Commerce, Baramati (Autonomous)

Course and Program Outcome Attainment

Department of Economics

Under Graduate Program : B.A. Economics

| Sem | Course Code | Course Title | | % of Students above 60 % in ESE | Level of Attainment ESE | | % of Students above 60 % in CIA | | 40 % Attainment Level in CIA exam (II) | Attain ment of Course (I+II) |
|-----|----------------|--------------------------------------|-------|---------------------------------------------|-------------------------------|-----|------------------------------------------|----|----------------------------------------------------|---------------------------------------|
| V | ECOGEN3501 | ECONOMIC DEVELOPMENT AND PLANNING-I | 71 | 100 | 3 | 1.8 | 94.37 | 3 | 1.2 | 3 |
| ECC | SPL3502 | INTERNATIONAL ECONOMICS-I | 37 | 100 | 3 | 1.8 | 89.19 | 3 | 1.2 | 3 |
| ECC | SPL3503 | ELEMENTARY QUANTITATIVE TECHNIQUE-I | 37 | 100 | 3 | 1.8 | 97.3 | 3 | 1.2 | 3 |
| VI | ECOGEN3601 | ECONOMIC DEVELOPMENT AND PLANNING-II | 71 | 15.49 | 1 | 0.6 | 91.55 | 3 | 1.2 | 1.8 |
| ECC | SPL3602 | INTERNATIONAL ECONOMICS-II | 37 | 40.54 | 2 | 1.2 | 91.89 | 3 | 1.2 | 2.4 |
| ECC | SPL3603 | ELEMENTARY QUANTITATIVE TECHNIQUE-II | 37 | 35.14 | 1 | 0.6 | 67.57 | 3 | 1.2 | 1.8 |
| | | Total | 290 | 291.17 | 10 | 6 | 531.87 | 18 | 7.2 | 13.2 |
| | | Average | 48.33 | 48.53 | 1.67 | 1 | 88.64 | 3 | 1.2 | 2.2 |



| Levels of End Semester Examination | | | | | | | |
|------------------------------------|---------------------------------------------------------------|--|--|--|--|--|--|
| Level 1 | evel 1 Below 40 % of students scoring more than average marks | | | | | | |
| Level 2 | 40-59.99 % of students scored more than average marks | | | | | | |
| Level 3 | 60 % and above students scoring more than average marks | | | | | | |
| | Levels of Continuous Internal Assessment | | | | | | |
| Level 1 | Below 40 % of students scoring more than average marks | | | | | | |
| Level 2 | 40-59.99 % of students scoring more than average marks | | | | | | |
| Level 3 | 60 % and above students scoring more than average marks | | | | | | |

| Average Attainment by Direct Method | Average Attainment by Indirect Method | 70% of Average Attainment by direct method | 30 % of Average Attainment by indirect method | Average | Attainment Level |
|-------------------------------------------|---------------------------------------------|-----------------------------------------------------|-----------------------------------------------------|---------|------------------|
| 2.2 | 3 | 1.54 | 0.9 | 2.44 | 4 |

| Program Outcome Level | Target Attainment |
|--------------------------|----------------------|
| Level 1 | 0.5 - 1.0 |
| Level 2 | 1.0 - 1.5 |
| Level 3 | 1.5 - 2.0 |
| Level 4 | 2.0 - 2.5 |
| Level 5 | 2.5 - 3.0 |





Tuljaram Chaturchand College of Arts, Science & Commerce, Baramati (Autonomous)

Course and Program Outcome Attainment Department of Electronics

Under Graduate Program : B.Sc.Electronics

| Sem | Course Code | Course Title | Total No.of Students | % of Students above 60 % in ESE | Level of Attainment ESE | 60 % Attainment Level in end⊪term exam (I) | % of Students above 60 % in CIA | Level of Attain ment CIA | 40 % Attainment Level in CIA exam (II) | Attain ment of Course (I+II) |
|-----|----------------|----------------------------------------------------------|-------------------------|---------------------------------------------|-------------------------------|--------------------------------------------------------|------------------------------------------|-----------------------------------|----------------------------------------------------|---------------------------------------|
| V | ELE3501 | ADVANCED DIGITAL SYSTEM DESIGN USING VERILOG | 13 | 92.31 | 3 | 1.8 | 100 | 3 | 1.2 | 3 |
| | ELE3502 | 8051 MICROCONTROLLER | 13 | 92.31 | 3 | 1.8 | 100 | 3 | 1.2 | 3 |
| | ELE3503 | ANALOG CIRCUIT DESIGN AND APPLICATIONS OF LINEAR ICS | 13 | 100 | 3 | 1.8 | 92.31 | 3 | 1.2 | 3 |
| | ELE3504 | PRINCIPLES OF SEMICONDUCTOR DEVICES | 13 | 100 | 3 | 1.8 | 100 | 3 | 1.2 | 3 |
| | ELE3505 | FUNDAMENTALS OF 'C' PROGRAMMING | 13 | 100 | 3 | 1.8 | 100 | 3 | 1.2 | 3 |
| | ELE3506 | OPTICAL FIBER COMMUNICATION | 13 | 100 | 3 | 1.8 | 100 | 3 | 1.2 | 3 |
| | ELE3507 | ELECTRONICS PRACTICAL - I | 13 | 100 | 3 | 1.8 | 92.31 | 3 | 1.2 | 3 |
| | ELE3508 | ELECTRONICS PRACTICAL – II | 13 | 100 | 3 | 1.8 | 100 | 3 | 1.2 | 3 |
| | ELE3509 | ELECTRONICS PRACTICAL – III (PROJECT) | 13 | 100 | 3 | 1.8 | 100 | 3 | 1.2 | 3 |
| VI | ELE3601 | ADVANCED COMMUNICATION SYSTEMS | 13 | 7.69 | 1 | 0.6 | 100 | 3 | 1.2 | 1.8 |
| | ELE3602 | 8051 'C' PROGRAMMING AND EMBEDDED SYSTEMS | 13 | 7.69 | 1 | 0.6 | 100 | 3 | 1.2 | 1.8 |
| | ELE3603 | POWER DEVICES AND CIRCUITS | 13 | 7.69 | 1 | 0.6 | 100 | 3 | 1.2 | 1.8 |
| | ELE3604 | FOUNDATION OF NANO ELECTRONICS | 13 | 23.08 | 1 | 0.6 | 100 | 3 | 1.2 | 1.8 |
| | ELE3605 | MATHEMATICAL METHODS AND CIRCUIT SIMULATION USING MATLAB | 13 | 7.69 | 1 | 0.6 | 100 | 3 | 1.2 | 1.8 |
| | ELE3606 | INDUSTRIAL AUTOMATION | 13 | 7.69 | 1 | 0.6 | 100 | 3 | 1.2 | 1.8 |
| | ELE3607 | ELECTRONICS PRACTICAL - I | 13 | 92.31 | 3 | 1.8 | 100 | 3 | 1.2 | 3 |
| | ELE3608 | ELECTRONICS PRACTICAL – II | 13 | 92.31 | 3 | 1.8 | 100 | 3 | 1.2 | 3 |
| | ELE3609 | ELECTRONICS PRACTICAL – III (PROJECT) | 13 | 92.31 | 3 | 1.8 | 100 | 3 | 1.2 | 3 |
| | | | | | | | | | | |


| Total | 234 | 1223.08 | 42 | 25.2 | 784.62 | 54 | 21.6 | 46.8 |
|---------|-----|---------|------|------|--------|----|------|------|
| Average | 13 | 67.95 | 2.33 | 1.4 | 99.15 | 3 | 1.2 | 2.6 |



| Levels of End Semester Examination | | | | | | | |
|------------------------------------|---------------------------------------------------------------|--|--|--|--|--|--|
| Level 1 | evel 1 Below 40 % of students scoring more than average marks | | | | | | |
| Level 2 | 40-59.99 % of students scored more than average marks | | | | | | |
| Level 3 | 60 % and above students scoring more than average marks | | | | | | |
| | Levels of Continuous Internal Assessment | | | | | | |
| Level 1 | Below 40 % of students scoring more than average marks | | | | | | |
| Level 2 | 40-59.99 % of students scoring more than average marks | | | | | | |
| Level 3 | 60 % and above students scoring more than average marks | | | | | | |

| Average Attainment by Direct Method | Average Attainment by Indirect Method | 70% of Average Attainment by direct method | 30 % of Average Attainment by indirect method | Average | Attainment Level |
|-------------------------------------------|---------------------------------------------|-----------------------------------------------------|-----------------------------------------------------|---------|------------------|
| 2.6 | 3 | 1.82 | 0.9 | 2.72 | 5 |

| Program Outcome Level | Target Attainment |
|--------------------------|----------------------|
| Level 1 | 0.5 - 1.0 |
| Level 2 | 1.0 - 1.5 |
| Level 3 | 1.5 - 2.0 |
| Level 4 | 2.0 - 2.5 |
| Level 5 | 2.5 - 3.0 |



Tuljaram Chaturchand College of Arts, Science & Commerce, Baramati (Autonomous)

Course and Program Outcome Attainment Department of English

Under Graduate Program : B.Sc.English

| Sem | Course Code | Course Title | Total No.of Students | % of Students above 60 % in ESE | Level of Attainment ESE | 60 % Attainment Level in enditerm exam (I) | % of Students above 60 % in CIA | Level of Attain ment CIA | 40 % Attainment Level in CIA exam (II) | Attain ment of Course (I+II) |
|-----|----------------|------------------------------------------------------------------------------------------------------|-------------------------|---------------------------------------------|-------------------------------|--------------------------------------------------------|------------------------------------------|-----------------------------------|----------------------------------------------------|---------------------------------------|
| ٧ | ENGCO3501 | COMPULSORY ENGLISH | 188 | 83.51 | 3 | 1.8 | 61.17 | 3 | 1.2 | 3 |
| | ENGGEN3502 | ADVANCED STUDY OF ENGLISH LANGUAGE AND LITERATURE | 14 | 85.71 | 3 | 1.8 | 71.43 | 3 | 1.2 | 3 |
| | ENGSPL3503 | APPRECIATING NOVEL | 11 | 100 | 3 | 1.8 | 90.91 | 3 | 1.2 | 3 |
| | ENGSPL3504 | INTRODUCTION TO LITERARY CRITICISM | 11 | 54.55 | 2 | 1.2 | 54.55 | 2 | 0.8 | 2 |
| | ENGFE3505 | INTRODUCTION TO PRINT MEDIA AND WRITING FOR MASS MEDIA & KEY | 5 | 80 | 3 | 1.8 | 80 | 3 | 1.2 | 3 |
| | ENGFE3506 | COMPETENCY MODULES ENTREPRENEURSHIP DEVELOPMENT, PROJECT REPORT AND ORAL COMMUNICATION IN ENGLISH. | 5 | 80 | 3 | 1.8 | NA | NA | NA | 1.8 |
| VI | ENGCO3601 | COMPULSORY ENGLISH | 190 | 10 | 1 | 0.6 | 80.53 | 3 | 1.2 | 1.8 |
| | ENGGE3602 | ADVANCED STUDY OF ENGLISHLANGUAGE AND LITERATURE | 16 | 25 | 1 | 0.6 | 81.25 | 3 | 1.2 | 1.8 |
| | ENGSPL3603 | APPRECIATING NOVEL | 11 | 54.55 | 2 | 1.2 | 63.64 | 3 | 1.2 | 2.4 |
| | ENGSPL3604 | INTRODUCTION TO LITERARY CRITICISM | 11 | 45.45 | 2 | 1.2 | 81.82 | 3 | 1.2 | 2.4 |
| | ENGFE3605 | INTRODUCTION TO PRINT MEDIA AND WRITING FOR MASS MEDIA & KEY | 5 | 80 | 3 | 1.8 | 100 | 3 | 1.2 | 3 |
| | ENGFE3606 | COMPETENCY MODULES ENTREPRENEURSHIP DEVELOPMENT, PROJECT REPORT AND ORAL COMMUNICATION IN | 5 | 100 | 3 | 1.8 | 60 | 3 | 1.2 | 3 |
| | I | Total | 472 | 798.77 | 29 | 17.4 | 825.3 | 32 | 12.8 | 30.2 |
| | | Average | 39.33 | 66.56 | 2.42 | 1.45 | 68.77 | 2.67 | 1.07 | 2.52 |

| | Levels of End Semester Examination | | | | |
|---------|----------------------------------------------------------------|--|--|--|--|
| Level 1 | _evel 1 Below 40 % of students scoring more than average marks | | | | |
| Level 2 | 40-59.99 % of students scored more than average marks | | | | |
| Level 3 | 60 % and above students scoring more than average marks | | | | |
| | Levels of Continuous Internal Assessment | | | | |
| Level 1 | Below 40 % of students scoring more than average marks | | | | |
| Level 2 | 40-59.99 % of students scoring more than average marks | | | | |
| Level 3 | 60 % and above students scoring more than average marks | | | | |

| Average Attainment by Direct Method | Average Attainment by Indirect Method | 70% of Average Attainment by direct method | 30 % of Average Attainment by indirect method | Average | Attainment Level |
|-------------------------------------------|---------------------------------------------|-----------------------------------------------------|-----------------------------------------------------|---------|------------------|
| 2.52 | 3 | 1.76 | 0.9 | 2.66 | 5 |

| Program Outcome Level | Target Attainment |
|--------------------------|----------------------|
| Level 1 | 0.5 - 1.0 |
| Level 2 | 1.0 - 1.5 |
| Level 3 | 1.5 - 2.0 |
| Level 4 | 2.0 - 2.5 |
| Level 5 | 2.5 - 3.0 |



Tuljaram Chaturchand College of Arts, Science & Commerce, Baramati (Autonomous)

Course and Program Outcome Attainment

Department of Geography

Under Graduate Program: B.A.Geography

Attainment of Course Outcomes (Direct Attainment) for Academic Year 2021 - 2022

| Sem | Course Code | Course Title | Total No.of Students | % of Students above 60 % in ESE | Level of Attainment ESE | 60 % Attainment Level in enditerm exam (I) | % of Students above 60 % in CIA | Level of Attain ment CIA | 40 % Attainment Level in CIA exam (II) | Attain ment of Course (I+II) |
|-----|----------------|-----------------------------------------|-------------------------|---------------------------------------------|-------------------------------|--------------------------------------------------------|------------------------------------------|-----------------------------------|----------------------------------------------------|---------------------------------------|
| V | GEOGEN3501 | GEOGRAPHY OF TOURISM-I | 64 | 75 | 3 | 1.8 | 67.19 | 3 | 1.2 | 3 |
| | GEOSPL3502 | PHYSICAL GEOGRAPHY OF INDIA | 24 | 41.67 | 2 | 1.2 | 58.33 | 2 | 0.8 | 2 |
| | GEOSPL3503 | PRACTICAL IN MAP READING AND MAP MAKING | 24 | 54.17 | 2 | 1.2 | 45.83 | 2 | 0.8 | 2 |
| VI | GEOGEN3601 | GEOGRAPHY OF TOURISM-II | 65 | 63.08 | 3 | 1.8 | 76.92 | 3 | 1.2 | 3 |
| | GEOSPL3602 | HUMAN GEOGRAPHY OF INDIA | 25 | 64 | 3 | 1.8 | 72 | 3 | 1.2 | 3 |
| | GEOSPL3603 | PRACTICAL IN STATISTICAL TECHNIQUES | 25 | 36 | 1 | 0.6 | 64 | 3 | 1.2 | 1.8 |
| | | Total | 227 | 333.92 | 14 | 8.4 | 384.27 | 16 | 6.4 | 14.8 |
| | | Average | 37.83 | 55.65 | 2.33 | 1.4 | 64.04 | 2.67 | 1.07 | 2.47 |



| | Levels of End Semester Examination | | | | |
|---------|--------------------------------------------------------------|--|--|--|--|
| Level 1 | vel 1 Below 40 % of students scoring more than average marks | | | | |
| Level 2 | 40-59.99 % of students scored more than average marks | | | | |
| Level 3 | 60 % and above students scoring more than average marks | | | | |
| | Levels of Continuous Internal Assessment | | | | |
| Level 1 | Below 40 % of students scoring more than average marks | | | | |
| Level 2 | 40-59.99 % of students scoring more than average marks | | | | |
| Level 3 | 60 % and above students scoring more than average marks | | | | |

| Average Attainment by Direct Method | Average Attainment by Indirect Method | 70% of Average Attainment by direct method | 30 % of Average Attainment by indirect method | Average | Attainment Level |
|-------------------------------------------|---------------------------------------------|-----------------------------------------------------|-----------------------------------------------------|---------|------------------|
| 2.47 | 3 | 1.73 | 0.9 | 2.63 | 5 |

| Program Outcome Level | Target Attainment |
|--------------------------|----------------------|
| Level 1 | 0.5 - 1.0 |
| Level 2 | 1.0 - 1.5 |
| Level 3 | 1.5 - 2.0 |
| Level 4 | 2.0 - 2.5 |
| Level 5 | 2.5 - 3.0 |



Tuljaram Chaturchand College of Arts, Science & Commerce, Baramati (Autonomous)

Course and Program Outcome Attainment

Department of Hindi

Under Graduate Program : B.A.Hindi

Attainment of Course Outcomes (Direct Attainment) for Academic Year 2021 - 2022

| Sem | Course Code | Course Title | Total No.of Students | % of Students above 60 % in ESE | Level of Attainment ESE | | % of Students above 60 % in CIA | | 40 % Attainment Level in CIA exam (II) | Attain ment of Course (I+II) |
|------|----------------|-------------------------|-------------------------|---------------------------------------------|-------------------------------|-----|------------------------------------------|----|----------------------------------------------------|---------------------------------------|
| ٧ | HINGEN3501 | HINDI SAMANYA | 28 | 75 | 3 | 1.8 | 96.43 | 3 | 1.2 | 3 |
| | HINSPL3502 | HINDI SAHITYA KA ITIHAS | 8 | 62.5 | 3 | 1.8 | 100 | 3 | 1.2 | 3 |
| | HINSPL3503 | HINDI BHASHA KA VIKAS | 8 | 87.5 | 3 | 1.8 | 100 | 3 | 1.2 | 3 |
| VI | HINGEN3601 | HINDI SAMANYA | 28 | 25 | 1 | 0.6 | 78.57 | 3 | 1.2 | 1.8 |
| HINS | SPL3602 | HINDI SAHITYA KA ITIHAS | 8 | 78.5 | 3 | 1.8 | 100 | 3 | 1.2 | 3 |
| HINS | SPL3603 | HINDI BHASHA KA VIKAS | 8 | 37.5 | 1 | 0.6 | 87.5 | 3 | 1.2 | 1.8 |
| | | Total | 88 | 287.5 | 11 | 6.6 | 562.5 | 18 | 7.2 | 13.8 |
| | | Average | 14.67 | 47.92 | 1.83 | 1.1 | 93.75 | 3 | 1.2 | 2.3 |



| | Levels of End Semester Examination | | | | |
|---------|--------------------------------------------------------------|--|--|--|--|
| Level 1 | vel 1 Below 40 % of students scoring more than average marks | | | | |
| Level 2 | 40-59.99 % of students scored more than average marks | | | | |
| Level 3 | 60 % and above students scoring more than average marks | | | | |
| | Levels of Continuous Internal Assessment | | | | |
| Level 1 | Below 40 % of students scoring more than average marks | | | | |
| Level 2 | 40-59.99 % of students scoring more than average marks | | | | |
| Level 3 | 60 % and above students scoring more than average marks | | | | |

| Average Attainment by Direct Method | Average Attainment by Indirect Method | 70% of Average Attainment by direct method | 30 % of Average Attainment by indirect method | Average | Attainment Level |
|-------------------------------------------|---------------------------------------------|-----------------------------------------------------|-----------------------------------------------------|---------|------------------|
| 2.3 | 3 | 1.61 | 0.9 | 2.51 | 5 |

| Program Outcome Level | Target Attainment |
|--------------------------|----------------------|
| Level 1 | 0.5 - 1.0 |
| Level 2 | 1.0 - 1.5 |
| Level 3 | 1.5 - 2.0 |
| Level 4 | 2.0 - 2.5 |
| Level 5 | 2.5 - 3.0 |



Tuljaram Chaturchand College of Arts, Science & Commerce, Baramati (Autonomous)

Course and Program Outcome Attainment

Department of History

Under Graduate Program : B.A. History

Attainment of Course Outcomes (Direct Attainment) for Academic Year 2021 - 2022

| Sem | Course Code | Course Title | Total No.of Students | % of Students above 60 % in ESE | Level of Attainment ESE | | % of Students above 60 % in CIA | ment | 40 % Attainment Level in CIA exam (II) | Attain ment of Course (I+II) |
|-----|----------------|----------------------------------------------------------|-------------------------|---------------------------------------------|-------------------------------|-----|------------------------------------------|------|----------------------------------------------------|---------------------------------------|
| ٧ | HISGEN3501 | HISTORY OF THE WORLD IN 20TH CENTURY (1914-1992) PART I | 54 | 85.19 | 3 | 1.8 | 85.19 | 3 | 1.2 | 3 |
| | HISSPL3502 | INTRODUCTION TO HISTORY PART I | 14 | 35.71 | 1 | 0.6 | 71.43 | 3 | 1.2 | 1.8 |
| | HISSPL3503 | HISTORY OF ASIA IN 20TH CENTURY (1914-1992) PART I | 14 | 78.57 | 3 | 1.8 | 78.57 | 3 | 1.2 | 3 |
| VI | HISGEN3601 | HISTORY OF THE WORLD IN 20TH CENTURY (1914-1992) PART II | 54 | 24.07 | 1 | 0.6 | 81.48 | 3 | 1.2 | 1.8 |
| | HISSPL3602 | INTRODUCTION TO HISTORY PART II | 14 | 21.43 | 1 | 0.6 | 64.29 | 3 | 1.2 | 1.8 |
| | HISSPL3603 | HISTORY OF ASIA IN 20TH CENTURY (1914-1992) PART II | 14 | 28.57 | 1 | 0.6 | 71.43 | 3 | 1.2 | 1.8 |
| | | Total | 164 | 273.54 | 10 | 6 | 452.39 | 18 | 7.2 | 13.2 |
| | | Average | 27.33 | 45.59 | 1.67 | 1 | 75.4 | 3 | 1.2 | 2.2 |



| Levels of End Semester Examination | | | | |
|-----------------------------------------------------------------|---------------------------------------------------------|--|--|--|
| Level 1 | Below 40 % of students scoring more than average marks | | | |
| Level 2 | 40-59.99 % of students scored more than average marks | | | |
| Level 3 | 60 % and above students scoring more than average marks | | | |
| | Levels of Continuous Internal Assessment | | | |
| Level 1 | Below 40 % of students scoring more than average marks | | | |
| Level 2 40-59.99 % of students scoring more than average marks | | | | |
| Level 3 60 % and above students scoring more than average marks | | | | |

| Average Attainment by Direct Method | Average Attainment by Indirect Method | 70% of Average Attainment by direct method | 30 % of Average Attainment by indirect method | Average | Attainment Level |
|-------------------------------------------|---------------------------------------------|-----------------------------------------------------|-----------------------------------------------------|---------|------------------|
| 2.2 | 3 | 1.54 | 0.9 | 2.44 | 4 |

| Program Outcome Level | Target Attainment |
|--------------------------|----------------------|
| Level 1 | 0.5 - 1.0 |
| Level 2 | 1.0 - 1.5 |
| Level 3 | 1.5 - 2.0 |
| Level 4 | 2.0 - 2.5 |
| Level 5 | 2.5 - 3.0 |



Tuljaram Chaturchand College of Arts, Science & Commerce, Baramati (Autonomous)

Course and Program Outcome Attainment

Department of Logic

Under Graduate Program: B.A.Logic

Attainment of Course Outcomes (Direct Attainment) for Academic Year 2021 - 2022

| Sem | Course Code | Course Title | ı Stuuciilə | % of Students above 60 % in ESE | Level of Attainment ESE | Level in | % of Students above 60 % in CIA | ment | 40 % Attainment Level in CIA exam (II) | Attain ment of Course (I+II) |
|-----|----------------|--------------------------------------|-------------|---------------------------------------------|-------------------------------|----------|------------------------------------------|------|----------------------------------------------------|---------------------------------------|
| V | LOGGEN3501 | LOGIC: METHODOLOGY OF SOCIAL SCIENCE | 25 | 80 | 3 | 1.8 | 80 | 3 | 1.2 | 3 |
| VI | LOGGEN3601 | LOGIC: METHODOLOGY OF SOCIAL SCIENCE | 25 | 40 | 2 | 1.2 | 96 | 3 | 1.2 | 2.4 |
| | | Total | 50 | 120 | 5 | 3 | 176 | 6 | 2.4 | 5.4 |
| | | Average | 25 | 60 | 2.5 | 1.5 | 88 | 3 | 1.2 | 2.7 |



| | Levels of End Semester Examination | | | | |
|---------|---------------------------------------------------------|--|--|--|--|
| Level 1 | Below 40 % of students scoring more than average marks | | | | |
| Level 2 | 40-59.99 % of students scored more than average marks | | | | |
| Level 3 | 60 % and above students scoring more than average marks | | | | |
| | Levels of Continuous Internal Assessment | | | | |
| Level 1 | Below 40 % of students scoring more than average marks | | | | |
| Level 2 | 40-59.99 % of students scoring more than average marks | | | | |
| Level 3 | 60 % and above students scoring more than average marks | | | | |

| Average Attainment by Direct Method | Average Attainment by Indirect Method | 70% of Average Attainment by direct method | 30 % of Average Attainment by indirect method | Average | Attainment Level |
|-------------------------------------------|---------------------------------------------|-----------------------------------------------------|-----------------------------------------------------|---------|------------------|
| 2.7 | 3 | 1.89 | 0.9 | 2.79 | 5 |

| Program Outcome Level | Target Attainment |
|--------------------------|----------------------|
| Level 1 | 0.5 - 1.0 |
| Level 2 | 1.0 - 1.5 |
| Level 3 | 1.5 - 2.0 |
| Level 4 | 2.0 - 2.5 |
| Level 5 | 2.5 - 3.0 |



Tuljaram Chaturchand College of Arts, Science & Commerce, Baramati (Autonomous)

Course and Program Outcome Attainment

Department of Marathi

Under Graduate Program: B.A.Marathi

Attainment of Course Outcomes (Direct Attainment) for Academic Year 2021 - 2022

| Sem | Course Code | Course Title | Total No.of Students | % of Students above 60 % in ESE | Level of Attainment ESE | Level in | % of Students above 60 % in CIA | ment | 40 % Attainment Level in CIA exam (II) | Attain ment of Course (I+II) |
|-----|----------------|--------------------------------------------|-------------------------|---------------------------------------------|-------------------------------|----------|------------------------------------------|------|----------------------------------------------------|---------------------------------------|
| V | MARGEN3501 | ADHUNIK MARATHI SAHITYA PRAKARANCHA ABHYAS | 58 | 70.69 | 3 | 1.8 | 43.1 | 2 | 0.8 | 2.6 |
| | MARSPL3502 | SAHITYAVICHAR | 7 | 42.86 | 2 | 1.2 | 85.71 | 3 | 1.2 | 2.4 |
| | MARSPL3503 | MARATHICHA BHASHIK ABHYAS (ETIHASIK) | 7 | | | | 85.71 | 3 | 1.2 | 1.2 |
| VI | MARGEN3601 | ADHUNIK MARATHI SAHITYA PRAKARANCHA ABHYAS | 58 | 25.86 | 1 | 0.6 | 89.66 | 3 | 1.2 | 1.8 |
| | MARSPL3602 | SAHITYAVICHAR | 7 | 28.57 | 1 | 0.6 | 71.43 | 3 | 1.2 | 1.8 |
| | MARSPL3603 | MARATHICHA BHASHIK ABHYAS (ETIHASIK) | 7 | 28.57 | 1 | 0.6 | 28.57 | 1 | 0.4 | 1 |
| | | Total | 144 | 196.55 | 8 | 4.8 | 404.18 | 15 | 6 | 10.8 |
| | | Average | 24 | 32.76 | 1.33 | 0.8 | 67.36 | 2.5 | 1 | 1.8 |



| | Levels of End Semester Examination | | | | |
|---------|----------------------------------------------------------|--|--|--|--|
| Level 1 | 1 Below 40 % of students scoring more than average marks | | | | |
| Level 2 | 40-59.99 % of students scored more than average marks | | | | |
| Level 3 | 60 % and above students scoring more than average marks | | | | |
| | Levels of Continuous Internal Assessment | | | | |
| Level 1 | Below 40 % of students scoring more than average marks | | | | |
| Level 2 | 40-59.99 % of students scoring more than average marks | | | | |
| Level 3 | 60 % and above students scoring more than average marks | | | | |

| Average Attainment by Direct Method | Average Attainment by Indirect Method | 70% of Average Attainment by direct method | 30 % of Average Attainment by indirect method | Average | Attainment Level |
|-------------------------------------------|---------------------------------------------|-----------------------------------------------------|-----------------------------------------------------|---------|------------------|
| 1.8 | 3 | 1.26 | 0.9 | 2.16 | 4 |

| Program Outcome Level | Target Attainment |
|--------------------------|----------------------|
| Level 1 | 0.5 - 1.0 |
| Level 2 | 1.0 - 1.5 |
| Level 3 | 1.5 - 2.0 |
| Level 4 | 2.0 - 2.5 |
| Level 5 | 2.5 - 3.0 |





Tuljaram Chaturchand College of Arts, Science & Commerce, Baramati (Autonomous) Course and Program Outcome Attainment

Department of Mathematics

Under Graduate Program : B.Sc.Mathematics

| Sem | Course Code | Course Title | Total No.of Students | % of Students above 60 % in ESE | Level of Attainment ESE | 60 % Attainment Level in end⊡term exam (I) | % of Students above 60 % in CIA | Level of Attain ment CIA | 40 % Attainment Level in CIA exam (II) | Attain ment of Course (I+II) |
|-----|----------------|--------------------------------|-------------------------|---------------------------------------------|-------------------------------|--------------------------------------------------------|------------------------------------------|-----------------------------------|----------------------------------------------------|---------------------------------------|
| ٧ | MAT3501 | METRIC SPACES | 15 | 40 | 2 | 1.2 | 33.33 | 1 | 0.4 | 1.6 |
| | MAT3502 | REAL ANALYSIS I | 15 | 66.67 | 3 | 1.8 | 100 | 3 | 1.2 | 3 |
| | MAT3503 | GROUP THEORY | 15 | 46.67 | 2 | 1.2 | 100 | 3 | 1.2 | 2.4 |
| | MAT3504 | ORDINARY DIFFERENTIAL EQUATION | 15 | 66.67 | 3 | 1.8 | 100 | 3 | 1.2 | 3 |
| | MAT3505 | OPERATION RESEARCH | 15 | 100 | 3 | 1.8 | 100 | 3 | 1.2 | 3 |
| | MAT3506 | NUMBER THEORY | 15 | 53.33 | 2 | 1.2 | 46.67 | 2 | 0.8 | 2 |
| | MAT3507 | MATHEMATICS PRACTICAL - I | 15 | 100 | 3 | 1.8 | 66.67 | 3 | 1.2 | 3 |
| | MAT3508 | MATHEMATICS PRACTICAL – II | 15 | 80 | 3 | 1.8 | 40 | 2 | 0.8 | 2.6 |
| | MAT3509 | MATHEMATICS PRACTICAL - III | 15 | 100 | 3 | 1.8 | 100 | 3 | 1.2 | 3 |
| VI | MAT3601 | COMPLEX ANALYSIS | 15 | 46.67 | 2 | 1.2 | 100 | 3 | 1.2 | 2.4 |
| | MAT3602 | REAL ANALYSIS II | 15 | 20 | 1 | 0.6 | 100 | 3 | 1.2 | 1.8 |
| | MAT3603 | RING THEORY | 15 | 20 | 1 | 0.6 | 93.33 | 3 | 1.2 | 1.8 |
| | MAT3604 | PARTIAL DIFFERENTIAL EQUATION | 15 | 40 | 2 | 1.2 | 86.67 | 3 | 1.2 | 2.4 |
| | MAT3605 | OPTIMIZATION TECHNIQUES | 15 | 33.33 | 1 | 0.6 | 100 | 3 | 1.2 | 1.8 |
| | MAT3606 | LEBESGUE INTEGRATION | 15 | 33.33 | 1 | 0.6 | 100 | 3 | 1.2 | 1.8 |
| | MAT3607 | MATHEMATICS PRACTICAL - I | 15 | 53.33 | 2 | 1.2 | 100 | 3 | 1.2 | 2.4 |
| | MAT3608 | MATHEMATICS PRACTICAL – II | 15 | 73.33 | 3 | 1.8 | 93.33 | 3 | 1.2 | 3 |
| | MAT3609 | PROJECT | 15 | 100 | 3 | 1.8 | 100 | 3 | 1.2 | 3 |
| | | | | | | | | | | |

| Total | 270 | 1073.33 | 40 | 24 | 1560 | 50 | 20 | 44 |
|---------|-----|---------|------|------|-------|------|------|------|
| Average | 15 | 59.63 | 2.22 | 1.33 | 86.67 | 2.78 | 1.11 | 2.44 |



| | Levels of End Semester Examination |
|---------|---------------------------------------------------------|
| Level 1 | Below 40 % of students scoring more than average marks |
| Level 2 | 40-59.99 % of students scored more than average marks |
| Level 3 | 60 % and above students scoring more than average marks |
| | Levels of Continuous Internal Assessment |
| Level 1 | Below 40 % of students scoring more than average marks |
| Level 2 | 40-59.99 % of students scoring more than average marks |
| Level 3 | 60 % and above students scoring more than average marks |

| Average Attainment by Direct Method | Average Attainment by Indirect Method | 70% of Average Attainment by direct method | 30 % of Average Attainment by indirect method | Average | Attainment Level |
|-------------------------------------------|---------------------------------------------|-----------------------------------------------------|-----------------------------------------------------|---------|------------------|
| 2.44 | 3 | 1.71 | 0.9 | 2.61 | 5 |

| Program Outcome Level | Target Attainment |
|--------------------------|----------------------|
| Level 1 | 0.5 - 1.0 |
| Level 2 | 1.0 - 1.5 |
| Level 3 | 1.5 - 2.0 |
| Level 4 | 2.0 - 2.5 |
| Level 5 | 2.5 - 3.0 |







Tuljaram Chaturchand College of Arts, Science & Commerce, Baramati (Autonomous)

Course and Program Outcome Attainment Department of Microbiology

Under Graduate Program : B.Sc.Microbiology

| Sem | Course Code | Course Title | Total No.of Students | % of Students above 60 % in ESE | Level of Attainment ESE | 60 % Attainment Level in end⊪term exam (I) | % of Students above 60 % in CIA | Level of Attain ment CIA | 40 % Attainment Level in CIA exam (II) | Attain ment of Course (I+II) |
|-----|----------------|---------------------------------------------|-------------------------|---------------------------------------------|-------------------------------|--------------------------------------------------------|------------------------------------------|-----------------------------------|----------------------------------------------------|---------------------------------------|
| V | MICRO3501 | MEDICAL MICROBIOLOGY-I | 43 | 100 | 3 | 1.8 | 100 | 3 | 1.2 | 3 |
| | MICRO3502 | GENETICS AND MOLECULAR BIOLOGY- I | 43 | 72.09 | 3 | 1.8 | 100 | 3 | 1.2 | 3 |
| | MICRO3503 | ENZYMOLOGY | 43 | 100 | 3 | 1.8 | 100 | 3 | 1.2 | 3 |
| | MICRO3504 | IMMUNOLOGY – I | 43 | 100 | 3 | 1.8 | 93.02 | 3 | 1.2 | 3 |
| | MICRO3505 | FERMENTATION TECHNOLOGY-I | 43 | 88.37 | 3 | 1.8 | 100 | 3 | 1.2 | 3 |
| | MICRO3506 | FOOD AND DAIRY MICROBIOLOGY | 43 | 100 | 3 | 1.8 | 100 | 3 | 1.2 | 3 |
| | MICRO3507 | MICROBIOLOGY PRACTICAL - I | 43 | 32.56 | 1 | 0.6 | 100 | 3 | 1.2 | 1.8 |
| | MICRO3508 | MICROBIOLOGY PRACTICAL - II | 43 | 39.53 | 1 | 0.6 | 100 | 3 | 1.2 | 1.8 |
| | MICRO3509 | MICROBIOLOGY PRACTICAL - III | 43 | 41.86 | 2 | 1.2 | 100 | 3 | 1.2 | 2.4 |
| VI | MICRO3601 | MEDICAL MICROBIOLOGY-II | 43 | 55.81 | 2 | 1.2 | 100 | 3 | 1.2 | 2.4 |
| | MICRO3602 | GENETICS AND MOLECULAR BIOLOGY- II | 43 | 67.44 | 3 | 1.8 | 100 | 3 | 1.2 | 3 |
| | MICRO3603 | METABOLISM | 43 | 37.21 | 1 | 0.6 | 100 | 3 | 1.2 | 1.8 |
| | MICRO3604 | IMMUNOLOGY – II | 43 | 9.3 | 1 | 0.6 | 100 | 3 | 1.2 | 1.8 |
| | MICRO3605 | FERMENTATION TECHNOLOGY-II | 43 | 30.23 | 1 | 0.6 | 100 | 3 | 1.2 | 1.8 |
| | MICRO3606 | AGRICULTURAL AND ENVIRONMENTAL MICROBIOLOGY | 43 | 30.23 | 1 | 0.6 | 62.79 | 3 | 1.2 | 1.8 |
| | MICRO3607 | MICROBIOLOGY PRACTICAL - IV | 43 | 100 | 3 | 1.8 | 100 | 3 | 1.2 | 3 |
| | MICRO3608 | MICROBIOLOGY PRACTICAL - V | 43 | 100 | 3 | 1.8 | 100 | 3 | 1.2 | 3 |
| | MICRO3609 | PROJECT | 43 | 100 | 3 | 1.8 | 100 | 3 | 1.2 | 3 |
| | | | | | | | | | | |

| Total | 774 | 1204.63 | 40 | 24 | 1755.81 | 54 | 21.6 | 45.6 |
|---------|-----|---------|------|------|---------|----|------|------|
| Average | 43 | 66.92 | 2.22 | 1.33 | 97.54 | 3 | 1.2 | 2.53 |



| | Levels of End Semester Examination | | | | | | |
|---------|---------------------------------------------------------|--|--|--|--|--|--|
| Level 1 | Below 40 % of students scoring more than average marks | | | | | | |
| Level 2 | 40-59.99 % of students scored more than average marks | | | | | | |
| Level 3 | 60 % and above students scoring more than average marks | | | | | | |
| | Levels of Continuous Internal Assessment | | | | | | |
| Level 1 | Below 40 % of students scoring more than average marks | | | | | | |
| Level 2 | 40-59.99 % of students scoring more than average marks | | | | | | |
| Level 3 | 60 % and above students scoring more than average marks | | | | | | |

| Average Attainment by Direct Method | Average Attainment by Indirect Method | 70% of Average Attainment by direct method | 30 % of Average Attainment by indirect method | Average | Attainment Level |
|-------------------------------------------|---------------------------------------------|-----------------------------------------------------|-----------------------------------------------------|---------|------------------|
| 2.53 | 3 | 1.77 | 0.9 | 2.67 | 5 |

| Program Outcome Level | Target Attainment |
|--------------------------|----------------------|
| Level 1 | 0.5 - 1.0 |
| Level 2 | 1.0 - 1.5 |
| Level 3 | 1.5 - 2.0 |
| Level 4 | 2.0 - 2.5 |
| Level 5 | 2.5 - 3.0 |





Tuljaram Chaturchand College of Arts, Science & Commerce, Baramati (Autonomous) Course and Program Outcome Attainment

Department of Physics

Under Graduate Program : B.Sc.Physics

| Sem | Course Code | Course Title | Total No.of Students | % of Students above 60 % in ESE | Level of Attainment ESE | 60 % Attainment Level in end⊓term exam (I) | % of Students above 60 % in CIA | Level of Attain ment CIA | 40 % Attainment Level in CIA exam (II) | Attain ment of Course (I+II) |
|-----|----------------|------------------------------------|-------------------------|---------------------------------------------|-------------------------------|--------------------------------------------------------|------------------------------------------|-----------------------------------|----------------------------------------------------|---------------------------------------|
| V | PHY3501 | MATHEMATICAL METHODS OF PHYSICS-II | 22 | 100 | 3 | 1.8 | 95.45 | 3 | 1.2 | 3 |
| | PHY3502 | CLASSICAL MECHANICS | 22 | 95.45 | 3 | 1.8 | 90.91 | 3 | 1.2 | 3 |
| | PHY3503 | OPTICS | 22 | 95.45 | 3 | 1.8 | 100 | 3 | 1.2 | 3 |
| | PHY3504 | SOLID STATE PHYSICS | 22 | 95.45 | 3 | 1.8 | 95.45 | 3 | 1.2 | 3 |
| | PHY3505 | ATOMIC AND MOLECULAR PHYSICS | 22 | 100 | 3 | 1.8 | 100 | 3 | 1.2 | 3 |
| | PHY3507 | PHYSICS PRACTICAL -I | 22 | 100 | 3 | 1.8 | 100 | 3 | 1.2 | 3 |
| | PHY3508 | PHYSICS PRACTICAL -II | 22 | 95.45 | 3 | 1.8 | 100 | 3 | 1.2 | 3 |
| | PHY3509 | PHYSICS PROJECT -I | 22 | 100 | 3 | 1.8 | 100 | 3 | 1.2 | 3 |
| VI | PHY3601 | ELECTRODYNAMICS | 22 | 50 | 2 | 1.2 | 95.45 | 3 | 1.2 | 2.4 |
| | PHY3602 | QUANTUM MECHANICS | 22 | 36.36 | 1 | 0.6 | 95.45 | 3 | 1.2 | 1.8 |
| | PHY3603 | STATISTICAL PHYSICS | 22 | 40.91 | 2 | 1.2 | 81.82 | 3 | 1.2 | 2.4 |
| | PHY3604 | NUCLEAR PHYSICS | 22 | 45.45 | 2 | 1.2 | 63.64 | 3 | 1.2 | 2.4 |
| | PHY3605(A) | ELECTRONICS II | 15 | 46.67 | 2 | 1.2 | 60 | 3 | 1.2 | 2.4 |
| | PHY3605(B) | ADVANCED ELECTRONICS | 7 | 28.57 | 1 | 0.6 | 57.14 | 2 | 0.8 | 1.4 |
| | PHY3606 | PHYSICS OF NANOMATERIALS | 22 | 36.36 | 1 | 0.6 | 77.27 | 3 | 1.2 | 1.8 |
| | PHY3607 | PHYSICS PRACTICAL -III | 22 | 100 | 3 | 1.8 | 100 | 3 | 1.2 | 3 |
| | PHY3608 | PHYSICS PRACTICAL -IV | 22 | 59.09 | 2 | 1.2 | 40.91 | 2 | 0.8 | 2 |
| | PHY3609 | PHYSICS PROJECT - II | 22 | 90.91 | 3 | 1.8 | 95.45 | 3 | 1.2 | 3 |
| | | | | | | | | | | |

| Total | 374 | 1316.12 | 43 | 25.8 | 548.94 | 52 | 20.8 | 46.6 |
|---------|-------|---------|------|------|--------|------|------|------|
| Average | 20.78 | 73.12 | 2.39 | 1.43 | 86.05 | 2.89 | 1.16 | 2.59 |



| Levels of End Semester Examination | | | | |
|------------------------------------------|---------------------------------------------------------|--|--|--|
| Level 1 | Below 40 % of students scoring more than average marks | | | |
| Level 2 | 40-59.99 % of students scored more than average marks | | | |
| Level 3 | 60 % and above students scoring more than average marks | | | |
| Levels of Continuous Internal Assessment | | | | |
| Level 1 | Below 40 % of students scoring more than average marks | | | |
| Level 2 | 40-59.99 % of students scoring more than average marks | | | |
| Level 3 | 60 % and above students scoring more than average marks | | | |

| Average Attainment by Direct Method | Average Attainment by Indirect Method | 70% of Average Attainment by direct method | 30 % of Average Attainment by indirect method | Average | Attainment Level |
|-------------------------------------------|---------------------------------------------|-----------------------------------------------------|-----------------------------------------------------|---------|------------------|
| 2.59 | 3 | 1.81 | 0.9 | 2.71 | 5 |

| Program Outcome Level | Target Attainment |
|--------------------------|----------------------|
| Level 1 | 0.5 - 1.0 |
| Level 2 | 1.0 - 1.5 |
| Level 3 | 1.5 - 2.0 |
| Level 4 | 2.0 - 2.5 |
| Level 5 | 2.5 - 3.0 |



Tuljaram Chaturchand College of Arts, Science & Commerce, Baramati (Autonomous)

Course and Program Outcome Attainment

Department of Politics

Under Graduate Program: B.A.Politics

Attainment of Course Outcomes (Direct Attainment) for Academic Year 2021 - 2022

| Sem | Course Code | Course Title | Total No.of Students | % of Students above 60 % in ESE | Level of Attainment ESE | 60 % Attainment Level in enditerm exam (I) | % of Students above 60 % in CIA | Level of Attain ment CIA | 40 % Attainment Level in CIA exam (II) | Attain ment of Course (I+II) |
|-----|----------------|------------------------|-------------------------|---------------------------------------------|-------------------------------|--------------------------------------------------------|------------------------------------------|-----------------------------------|----------------------------------------------------|---------------------------------------|
| V | POLGEN3501 | POLITICAL IDEOLOGIES | 90 | 76.67 | 3 | 1.8 | 57.78 | 2 | 0.8 | 2.6 |
| | POLSPL3502 | PUBLIC ADMINISTRATION | 41 | 75.61 | 3 | 1.8 | 51.22 | 2 | 0.8 | 2.6 |
| | POLSPL3503 | INTERNATIONAL POLITICS | 41 | 53.66 | 2 | 1.2 | 34.15 | 1 | 0.4 | 1.6 |
| VI | POLGEN 3601 | POLITICAL IDEOLOGIES | 91 | 28.57 | 1 | 0.6 | 84.62 | 3 | 1.2 | 1.8 |
| | POLSPL 3602 | PUBLIC ADMINISTRATION | 41 | 17.07 | 1 | 0.6 | 75.61 | 3 | 1.2 | 1.8 |
| | POLSPL 3603 | INTERNATIONAL POLITICS | 41 | 17.07 | 1 | 0.6 | 85.37 | 3 | 1.2 | 1.8 |
| | | Total | 345 | 268.65 | 11 | 6.6 | 388.75 | 14 | 5.6 | 12.2 |
| | | Average | 57.5 | 44.78 | 1.83 | 1.1 | 64.79 | 2.33 | 0.93 | 2.03 |



| Levels of End Semester Examination | | | | |
|------------------------------------|----------------------------------------------------------------|--|--|--|
| Level 1 | Below 40 % of students scoring more than average marks | | | |
| Level 2 | 40-59.99 % of students scored more than average marks | | | |
| Level 3 | 60 % and above students scoring more than average marks | | | |
| | Levels of Continuous Internal Assessment | | | |
| Level 1 | Below 40 % of students scoring more than average marks | | | |
| Level 2 | Level 2 40-59.99 % of students scoring more than average marks | | | |
| Level 3 | evel 3 60 % and above students scoring more than average marks | | | |

| Average Attainment by Direct Method | Average Attainment by Indirect Method | 70% of Average Attainment by direct method | 30 % of Average Attainment by indirect method | Average | Attainment Level |
|-------------------------------------------|---------------------------------------------|-----------------------------------------------------|-----------------------------------------------------|---------|------------------|
| 2.03 | 3 | 1.42 | 0.9 | 2.32 | 4 |

| Program Outcome Level | Target Attainment |
|--------------------------|----------------------|
| Level 1 | 0.5 - 1.0 |
| Level 2 | 1.0 - 1.5 |
| Level 3 | 1.5 - 2.0 |
| Level 4 | 2.0 - 2.5 |
| Level 5 | 2.5 - 3.0 |



Tuljaram Chaturchand College of Arts, Science & Commerce, Baramati (Autonomous)

Course and Program Outcome Attainment

Department of Psychology

Under Graduate Program : B.A.Psychology

Attainment of Course Outcomes (Direct Attainment) for Academic Year 2021 - 2022

| Sem | Course Code | Course Title | Total No.of Students | % of Students above 60 % in ESE | Level of Attainment ESE | 60 % Attainment Level in enditerm exam (I) | % of Students above 60 % in CIA | Level of Attain ment CIA | 40 % Attainment Level in CIA exam (II) | Attain ment of Course (I+II) |
|-----|----------------|-----------------------------------|-------------------------|---------------------------------------------|-------------------------------|--------------------------------------------------------|------------------------------------------|-----------------------------------|----------------------------------------------------|---------------------------------------|
| V | PSYGEN3501(| ORGANIZATIONAL PSYCHOLOGY | 23 | 78.26 | 3 | 1.8 | 91.3 | 3 | 1.2 | 3 |
| | PSYSPL3502 | PSYCHOLOGICAL REASEARCH | 5 | 60 | 3 | 1.8 | 100 | 3 | 1.2 | 3 |
| | PSYSPL3503 | PSYCHOLOGY PRACTICAL: TEST | 5 | 100 | 3 | 1.8 | 100 | 3 | 1.2 | 3 |
| VI | PSYGEN3601(| ORGANIZATIONAL PSYCHOLOGY | 23 | 8.7 | 1 | 0.6 | 56.52 | 2 | 0.8 | 1.4 |
| | PSYSPL3602 | EXPERIMENTAL PSYCHOLOGY | 5 | 80 | 3 | 1.8 | 100 | 3 | 1.2 | 3 |
| | PSYSPL3603 | PSYCHOLOGY PRACTICAL: EXPERIMENTS | 5 | 60 | 3 | 1.8 | 100 | 3 | 1.2 | 3 |
| | | Total | 66 | 386.96 | 16 | 9.6 | 547.82 | 17 | 6.8 | 16.4 |
| | | Average | 11 | 64.49 | 2.67 | 1.6 | 91.3 | 2.83 | 1.13 | 2.73 |



| Levels of End Semester Examination | | | | |
|------------------------------------------|---------------------------------------------------------|--|--|--|
| Level 1 | Below 40 % of students scoring more than average marks | | | |
| Level 2 | 40-59.99 % of students scored more than average marks | | | |
| Level 3 | 60 % and above students scoring more than average marks | | | |
| Levels of Continuous Internal Assessment | | | | |
| Level 1 | Below 40 % of students scoring more than average marks | | | |
| Level 2 | 40-59.99 % of students scoring more than average marks | | | |
| Level 3 | 60 % and above students scoring more than average marks | | | |

| Average Attainment by Direct Method | Average Attainment by Indirect Method | 70% of Average Attainment by direct method | 30 % of Average Attainment by indirect method | Average | Attainment Level |
|-------------------------------------------|---------------------------------------------|-----------------------------------------------------|-----------------------------------------------------|---------|------------------|
| 2.73 | 3 | 1.91 | 0.9 | 2.81 | 5 |

| Program Outcome Level | Target Attainment |
|--------------------------|----------------------|
| Level 1 | 0.5 - 1.0 |
| Level 2 | 1.0 - 1.5 |
| Level 3 | 1.5 - 2.0 |
| Level 4 | 2.0 - 2.5 |
| Level 5 | 2.5 - 3.0 |



